# ORDINARY COUNCIL MEETING

# CONFIRMED MINUTES

9:00am Wednesday 20/10/2021 Nabawa Council Chambers

**OCTOBER 2021** 

SHIRE OF CHAPMAN VALLEY

Maurice Battilana

CHIEF EXECUTIVE OFFICER





love the rural life!

A thriving community, making the most of our coastline, ranges and rural settings to support us to grow and prosper

# **DISCLAIMER**



No responsibility whatsoever is implied or accepted by the Shire of Chapman Valley for any act, omission or statement or intimation occurring during Council Meeting. The Shire of Chapman Valley disclaims any liability for any loss whatsoever and howsoever caused arising out of reliance by any person or legal entity on any such act, omission or statement or intimation occurring during Council or Committee Meetings.

Any person or legal entity who acts or fails to act in reliance upon any statement, act or omission made in a Council Meeting does so at that person's or legal entity's own risk.

The Shire of Chapman Valley warns that anyone who has any application or request with the Shire of Chapman Valley must obtain and should rely on WRITTEN CONFIRMATION of the outcome of the application or request of the decision made by the Shire of Chapman Valley.

Maurice Battilana

**CHIEF EXECUTIVE OFFICER** 

# **Table of Contents**

1.0	DECLARATION OF OPENING/ANNOUNCEMENTS OF VISITORS	5
2.0	ANNOUNCEMENTS FROM THE PRESIDING MEMBER & SWEARING IN; ELECTIONS & APPOINTMENTS	5
2.1	SWEARING IN OF ELECTED MEMBERS	5
2.2	ELECTION - PRESIDENT & DEPUTY PRESIDENT	5
2.3	COMMITTEES, WORKING & ADVISORY GROUPS, EXTERNAL REPRESENTATIVES	6
3.0	RECORD OF ATTENDANCE/APOLOGIES/LEAVE OF ABSENCE (PREVIOUSLY APPROVED)	14
3.1	Attendees	14
3.2	Apologies	14
3.3	Previously Approved Leave of Absence (By Resolution of Council)	14
4.0	PUBLIC QUESTION TIME	15
4.1	Response to Previous Public Questions on Notice	15
4.2	Public Question Time	15
5.0	APPLICATIONS FOR LEAVE OF ABSENCE (by Resolution of Council)	15
6.0	DISCLOSURE OF INTEREST	15
7.0	PETITIONS/DEPUTATIONS/PRESENTATIONS	15
7.1	Petitions	15
7.2	Presentations	15
7.3	Deputations	16
8.0	CONFIRMATION OF MINUTES FROM PREVIOUS MEETINGS	16
9.0	ITEMS TO BE DEALT WITH EN BLOC	16
10.0	OFFICERS REPORTS	16
10.1	Deputy Chief Executive Officer	17
10.1.1	Proposed Outbuilding	18
10.1.2	Proposed Outbuilding with Habitable Attachment	31
10.2	Manager of Finance & Corporate Services	45
10.2.1	Financial Management Report for September 2021	46
10.2.2	Budget Variation – External Contract Service - Gardening	48
10.3	Chief Executive Officer	53
10.3.1	Draft Policy Proposal - Elected Member Superannuation	54
10.3.2	Bushfire Volunteers & Work Health Safety Legislation	59
11.0	ELECTED MEMBERS MOTIONS OF WHICH PREVIOUS NOTICE HAS BEEN GIVEN	66
12.0	NEW BUSINESS OF AN URGENT NATURE INTRODUCED BY DECISION OF THE MEETING	66
12.1	Elected Members Training	67
12.2	Mid-West Drought Resilience Planning Group & Steering Committee Representatives	67
12.3	Midwest Hydrogen Hub Bid – Letter of Support	67
13.0	DELEGATES REPORTS	68
14.0	ANNOUNCEMENTS BY PRESIDING MEMBER WITHOUT DISCUSSION	68
15.0	MATTERS FOR WHICH MEETING TO BE CLOSED TO MEMBERS OF THE PUBLIC	

15.1	Grader Supply Tender	. 69
15.2	CEO Recruitment	.70
16.0	CLOSURE	.70

# **ORDER OF BUSINESS**

# 1.0 DECLARATION OF OPENING/ANNOUNCEMENTS OF VISITORS

The Chief Executive Officer, Mr. Maurice Battilana welcomed Elected Members, Staff & Visitors and declared the meeting open at 9:00am announcing he would preside over the meeting until the election of a President, which is in accordance with legislation.

# 2.0 ANNOUNCEMENTS FROM THE PRESIDING MEMBER & SWEARING IN; ELECTIONS & APPOINTMENTS

#### 2.1 SWEARING IN OF ELECTED MEMBERS

- Nicole Julie Batten
- Elizabeth-Anne Eliot-Lockhart
- Darrell Graeme Forth
- Kirrilee Jane Warr

#### 2.2 ELECTION – PRESIDENT & DEPUTY PRESIDENT

# 2.2.1 President – 2 year term

The Chief Executive Officer advised the following nomination had been received in writing (and accepted) for the position of President:

- Cr Darrell Forth
- Cr Kirrilee Warr

The Chief Executive Officer conducted a Secret Ballot for the Election of President with the result being:

Cr Kirrilee Warr 4 VotesCr Darrell Forth 3 Votes

The Chief Executive Officer announced Cr Kirrilee Warr as elected to the position of President of the Shire of Chapman Valley for the period of two years ending at the date of the 2023 Ordinary Local Government Elections.

Cr Warr was then sworn in as President of the Shire of Chapman Valley.

The CEO vacated the chair and the Cr Warr, President, presided over the remainder of the meeting.

Cr Warr thanked Councillors for their support and said it was an honour to be elected President for the next two years.

# 2.2.2 <u>Deputy President – 2 year term</u>

The President requested the Chief Executive Officer continue with the process to elect the Shire's Deputy President.

The Chief Executive Officer advised the following nomination had been received in writing (and accepted) for the position of Deputy President:

- Cr Darrell Forth
- Cr Trevor Royce

The Chief Executive Officer conducted a Secret Ballot for the Election of Deputy President with the result being:

Cr Darrell Forth 5 VotesCr Trevor Royce 2 Votes

The Chief Executive Officer announced Cr Darrell as elected to the position of Deputy President of the Shire of Chapman Valley for the period of two years ending at the date of the 2023 Ordinary Local Government Elections.

Cr Forth was then sworn in as Deputy President of the Shire of Chapman Valley.

## 2.3 COMMITTEES, WORKING & ADVISORY GROUPS, EXTERNAL REPRESENTATIVES

The establishment and legislative conditions of local government Committees is detailed in the Local Government Act 1995.

Council also select representation on the various Working and Advisory Groups, and External Organisations, which are not subject to the legislative requirements of the Act.

The President called for nominations from Councillors for various Committees, Working and Advisory Groups, and External Organisations.

MOVED: Cr Forth SECONDED: Cr Batten

## COUNCIL RESOLUTION

Council endorse the following representation on Committees, Working and Advisory Groups, and External Organisations as follows:

· ·	Purpose/Delegations	New Representatives
(	Council Committees - Council Members Only - Local Government Act 1995 - S  (ABSOLUTE MAJORITY REQUIRED FOR COMMITTEE APPOINTMEN  (Must be 3 or More Council Representatives)	
Building & Disability Services Committee	Purpose: Will meet at least annually to inspect all Shire Buildings/Properties and then subsequently to:  ~ Review preliminary costings for proposed works for consideration in draft Council Budget.  ~ Review the Capital & Building Works Program.  ~ Disability Access & Inclusion Plan; and  ~ Any other building/property items referred to the Committee by Council.  Delegation – Nil	5 x Councillors  Cr Eliott-Lockhart  Cr Humphrey  Cr Batten  Cr Forth  Observers:  CEO  Building Surveyor
Finance Audit & Risk Management Committee	Purpose: To provide a review of Council's ongoing financial situation, provide a forum for ongoing review of strategic management plan for Council operations and discuss the Audit System.  Delegation – Nil	4 x Councillors/1 x External Member

Road Infrastructure Committee	Purpose: Undertake an annual review the following:  ~ Road Works Program.  ~ Road Hierarchy.  ~ Heavy Haulage Vehicle Permit Roads; and  ~ Any other works infrastructure item referred to the Committee by Council.  ~ Review the plant replacement program  Delegation – Nil	Observers:  CEO  Manager Works & Services  Deputy CEO  Works Leading Hand

	Representation on Internal Groups - Working, Advisory, Steering, etc. (SIMPLE MAJORITY REQUIRED) (Numbers not legislated)			
Bush Fire Brigades Group Management Advisory Committee	Purpose: Meet at least annually to:  ~ Elect Office Bearers. ~ Review previous year fire season. ~ Review the Shire's Fire Notice. ~ Liaise with external organisations (e.g. DFES, DBCA); ~ Review the DFES Capital & Operational Grants. ~ Any other bush fire related items referred to the Committee by Council.  Delegation – Nil	President (Presiding Member) and 2 x Councillor		
Batavia Local Emergency Management Committee (BLEMC)	Purpose: Meet as required in accordance with legislation and Council endorsed Local Emergency Management Arrangements (LEMA) to:  ~ Review the LEMA & Recovery Plan. ~ Implement Emergency Exercises as required. ~ Any other emergency management related items referred to the Committee by Council.  Delegation – Nil	<ul> <li>2 x Councillor &amp; Staff Member</li> <li>Cr Davidson</li> <li>Cr Forth</li> <li>Chief Executive Officer;</li> </ul>		

# Landcare & Environmental Advisory Group

Purpose: To apply for grant funding from third party sources to finance appropriate projects within the Shire of Chapman Valley:

- a) Delegate authority to the Chief Executive Officer to endorse grant applications/projects if funding resources are available within the Council's adopted budget.
- b) If funding resources are not available within the adopted Council Budget for specific grant applications/projects, present the application to Council for endorsement, if possible, prior to the closure dates for the grant funding programs. Otherwise retrospective Council endorsement to commit funding resources will be required.
  - All applications submitted, which require Council endorsement for additional funding resources, will be subject Council endorsement (i.e. the Committee does not have delegated authority to commit Council funding resources).
- c) Provide advice and assistance to the Chief Executive Officer and Shire staff in the managing of the Landcare Grant funds.
- d) Provide recommendations to Council on any Landcare Contracts and Consultancy agreements.
- e) Provide a Draft Annual Budget for Landcare to Council for consideration as part of the Annual Budget process.

This Advisory Group be discontinued

Community Growth Fund Advisory Group	Purpose: Evaluate application received for funding under the Shire of Chapman Valley Community Growth Fund program in accordance with guideline, policies and procedures set by Council and make recommendations to Council to allocate funds  Delegation – Nil	President (Presiding Member) & 3 x Councillors (Members)
Tourism & Events Advisory Group	Purpose: Will meet on an 'as needs' basis only to:  ~ Evaluate annual Australia Day Award Nominations and submitting these to Council in readiness for presenting the awards at the Shire's annual Australia Day Function.  ~ Assist with coordinating the annual Australia Day function(s);  ~ Discuss all other item(s) in the areas of tourism and events.  ~ Liaise with external organisations  Delegation – Nil	3 x Councillors  Cr Batten Cr Eliott-Lockhart Cr Forth  CEO Deputy CEO Comm. Development Officer Up to 2 x Community Representatives for Australia Day award nominations (recommend past winner as one rep.)
Coronation Beach Masterplan Steering Group	Purpose: To review the Coronation Beach Masterplan.  Delegation - Nil	1x Councillor

	Representatives on External Organisations (SIMPLE MAJORITY REQUIRED) (Numbers pre-determined)			
Northern Country Zone (WALGA)	Purpose: As determined by lead agency/organisation.  Delegation – Nil	2 x Councillors  Cr Warr  Cr Forth  Chief Executive Officer (To act as Proxy in absence of Elected Members not attending)  NCZ Office Bearer Nominations:  Cr Forth nominated for position of NCZ Deputy President		
Sub-Regional Road Group Committee	Purpose: As determined by lead agency/organisation.  Delegation – Nil	2 x Councillors  Cr Royce Cr Warr  Chief Executive Officer Manager Works & Services		
Chapman Valley Agricultural Society	Purpose: As determined by lead agency/organisation.  Delegation – Nil	1 x Councillor  Cr Forth  1 x Proxy Councillor  Cr Davidson		

Mid West Development Assessment Panel (DAP)	Purpose: As determined by lead agency/organisation.  Delegation – Nil  Note: Mandatory training must be undertaken prior to serving on panel.	2 x Councillors (Members)  Cr Humphrey Cr Davidson  2 x Councillors (Proxies)  Cr Batten  Cr Warr
Moresby Range Conservation Park Visitor Plan Steering Group	Purpose: As determined by lead agency/organisation.  Delegation – Nil	1 x Councillors/2 x Staff  Cr Batten  Chief Executive Officer  Deputy Chief Executive Officer
Chapman Valley - Northampton Local Recovery Coordination Group	<ol> <li>Purpose:         <ol> <li>Inform the stakeholder engagement process for the development of the Regional Drought Resilience Plan: Midwest Region;</li> <li>Review and advise on content of the Regional Drought Resilience Plan: Midwest Region, including the regional Drought Vulnerability Assessment, with a view to informing drought resilience investment in the region;</li> </ol> </li> <li>Provide a technical review and assessment of community drought resilience priorities and project ideas arising from the stakeholder engagement process; and</li> <li>Advise on new and emerging information relevant to the Regional Drought Resilience Plan: Midwest Region.</li> </ol>	1 x Councillors  Cr Warr Chief Executive Officer  1 x Proxy Councillor Cr Royce (Proxy)

Voting F7/A0 CARRIED

Minute Reference: 10/21-01

# 3.0 RECORD OF ATTENDANCE/APOLOGIES/LEAVE OF ABSENCE (PREVIOUSLY APPROVED)

# 3.1 <u>Attendees</u>

Elected Members	In	Out
Cr Kirrilee Warr (President)	9.00am	2:10pm
Cr Darrell Forth (Deputy President)	9.00am	2:10pm
Cr Nicole Batten	9.00am	2:10pm
Cr Beverley Davidson	9.00am	2:10pm
Cr Liz Eliott-Lockhart	9.00am	2:10pm
Cr Peter Humphrey	9.00am	2:10pm
Cr Trevor Royce	9.00am	2:10pm

Officers	In	Out
Maurice Battilana Chief Executive Officer	9.00am	2:10pm
Simon Lancaster Deputy Chief Executive Officer	9.00am	1:44pm
Dianne Raymond  Manager Finance and Corporate  Services	9.00am	1:44pm
Esky Kelly Manager Works & Services	1:28pm	1:44pm

Visitors	In	Out
Craig Saunders	9.00am	9.49am
Pip Saunders	9.00am	9.49am
Brad Carbutt	9.00am	10.01am
Mark Childs	9.00am	10.01am
Amanda Bourne (NACC)	10.35am	11.30am
Rebecca Davidson (MWDC)	11.35am	12.01pm
Sylvana Caranna	1:46pm	2:09pm
LOGO Appointments	Telephone link	Telephone link
	participation	disconnected

# 3.2 Apologies

Elected Members	
Nil	

# 3.3 <u>Previously Approved Leave of Absence (By Resolution of Council)</u>

	` •	,
Elected Members		
Nil		
INII		

# 4.0 PUBLIC QUESTION TIME

4.1 Response to Previous Public Questions on Notice

Nil

4.2 <u>Public Question Time</u>

Nil

# 5.0 APPLICATIONS FOR LEAVE OF ABSENCE (by Resolution of Council)

Nil

## **6.0** DISCLOSURE OF INTEREST

Members should fill in Disclosure of Interest forms for items in which they have a financial, proximity or impartiality interest and forward these to the Presiding Member before the meeting commences.

#### Section 5.60A:

"a person has a financial interest in a matter if it is reasonable to expect that the matter will, if dealt with by the local government, or an employee or committee of the local government or member of the council of the local government, in a particular way, result in a financial gain, loss, benefit or detriment for the person."

Section 5.60B:

"a person has a proximity interest in a matter if the matter concerns -

- (a) a proposed change to a planning scheme affecting land that adjoins the person's land; or
- (b) a proposed change to the zoning or use of land that adjoins the person's land; or
- (c) a proposed development (as defined in section 5.63(5)) of land that adjoins the person's land."

# Regulation 34C (Impartiality):

"interest means an interest that could, or could reasonably be perceived to, adversely affect the impartiality of the person having the interest and includes an interest arising from kinship, friendship or membership of an association."

Item No.	Member/Officers	Type of Interest	Nature of Interest
15.1	Cr Warr	Financial	Closely Associated
			Person
12.3	Cr Royce	Financial	Lease of Property
12.3	Cr Forth	Financial	Employee

## 7.0 PETITIONS/DEPUTATIONS/PRESENTATIONS

# 7.1 Petitions

Nil

# 7.2 <u>Presentations</u>

Amanda Bourne (NACC) – Regional Drought Resilience Program Rebecca Davidson (MWDC) – Midwest Hydrogen Hub Bid

# 7.3 <u>Deputations</u>

Nil

# 8.0 CONFIRMATION OF MINUTES FROM PREVIOUS MEETINGS

MOVED: Cr Davidson SECONDED: Cr Royce

8.1 Ordinary Meeting of Council held on Wednesday 15<sup>th</sup> September 2021

The Minutes of the Ordinary Meeting of Council held Wednesday 15<sup>th</sup> September 2021 be confirmed as true and accurate.

Voting F7/A0

CARRIED

Minute Reference: 10/21-02

9.0 ITEMS TO BE DEALT WITH EN BLOC

Nil

**10.0** OFFICERS REPORTS

# 10.1 Deputy Chief Executive Officer

- 10.1 AGENDA ITEMS
- 10.1.1 Proposed Outbuilding
- **10.1.2 Proposed Outbuilding with Habitable Attachment**

10.1.1	Proposed Outbuilding
10.1.1	i ioposea outbullalliq

PROPONENT:	Titanium Services for B.Carbutt & W, Yarnold
SITE:	109 (Lot 174) Dulchev Way, Waggrakine
FILE REFERENCE:	A1218
PREVIOUS REFERENCE:	06/99-8, 07/99-10, 12/99-12, 02/00-16, 09/07-6 & 07/15-3
DATE:	12 October 2021
AUTHOR:	Simon Lancaster, Deputy Chief Executive Officer

#### SUPPORTING DOCUMENTS:

Ref	Title	Attached	Under
		to	Separate
		Report	Cover
10.1.1	Application		√

#### **DISCLOSURE OF INTEREST**

Nil

#### **BACKGROUND**

Council is in receipt of an application for an outbuilding outside of the building envelope for 109 (Lot 174) Dulchev Way, Waggrakine. The application has been advertised for comment and no objections were received. This report recommends approval of the application.



Figure 10.1.1(a) - Location Plan of 109 (Lot 174) Dulchev Way, Waggrakine

#### **COMMENT**

Lot 174 is an L-shaped 13.4058ha property, that has been largely cleared with a corridor of remnant vegetation along the Dolby Creek which runs through the property. The majority of the property is north of Dolby Creek and is accessed via Dulchev Way, with an approximately 2ha area on the southern side of Dolby Creek that is accessed via Dolbys Drive.

The property slopes downward from the 60m contour in its north-eastern corner to the 40m contour where the Dolby Creek runs. Lot 174 contains an existing 2 storey residence and 180m² outbuilding located between the 60-55m

contours toward the northern end of the property. The outbuilding is located 40m from the northern boundary and the residence 60m from the eastern boundary of Lot 174.



Figure 10.1.1(b) - Aerial photograph of 109 (Lot 174) Dulchev Way, Waggrakine

The applicant is seeking to construct a 9m x 12m (108m²) blue (Deep Ocean) colorbond outbuilding with a 3.6m wall height and 4.39m total height upon Lot 174.

The outbuilding is proposed to be sited 69m from the nearest (eastern) property boundary and approximately 260m from the residence upon Lot 174, and approximately 230m outside/south of the building envelope that was assigned at time of subdivision, a copy of which is provided as **Figure 10.1.1(c)**.

The development history for Lot 174 is as follows:

15 June 1999	Council initiated Scheme Amendment No.24 to Shire of Chapman Valley Local Plann				
	Scheme No.1 that rezoned Lots 168 & 169 Dolbys Drive from 'General Farming' (now defined				
	as 'Rural' by the Planning and Development (Local Planning Schemes) Regulations 2015) to				
	'Special Rural' (now defined as 'Rural-Residential by the Regulations). The Scheme				
	Amendment No.24 document contained the Subdivision Guide Plan provided as Figure				
	10.1.1(c) that established the future subdivisional layout and assigned building envelopes to				

the proposed lots.

20 July 1999 Council approved residence.

12 December 1999 Council endorsed Scheme Amendment No.24 following advertising period.

15 February 2000 Council advised the Western Australian Planning Commission (WAPC) that it supported the 5

lot subdivision application as per the Subdivision Guide Plan layout.

24 May 2000 Minister for Planning approved Scheme Amendment No.24.

2 June 2000 Scheme Amendment No.24 gazetted.

4 September 2001 Lot 174 created from DP25310 as part of WAPC subdivision approval 113055.

14 December 2006 Subdivider sold property to initial landowner.

19 September 2007 Council approved outbuilding upon Lot 174 with an approximately 50% proportion of its floor

area outside of the building envelope.

15 July 2015 Council advised the WAPC that it supported the subdivision application for Lot 174 proposing

to create 2 x 1ha lots fronting Dolbys Drive on the south side of Dolby Creek and a 11ha balance

lot containing the residence on the northern side of Dolby Creek.

25 September 2015 WAPC approved 2 lot + balance lot subdivision application.

16 November 2016 Council resolved to advertise the draft Dolbys Drive Structure Plan that coordinated how lots

contained within the original Scheme Amendment No.24 Subdivision Guide Plan could be

further subdivided into 1ha lots;

15 February 2017 Council adopted the Dolbys Drive Structure Plan following advertising period.

10 March 2017 Applicant purchased Lot 174 from initial landowner.
15 August 2017 WAPC approved the Dolbys Drive Structure Plan.

25 September 2018 WAPC subdivision approval period expired (2 lot + balance lot subdivision not proceeded with

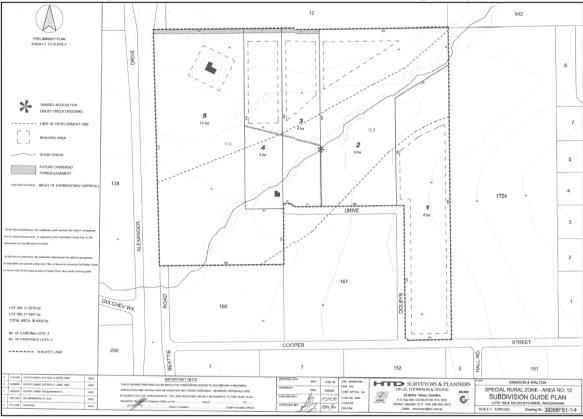
in this time).

19 July 2021 Planning application received for outbuilding outside of building envelope.

25 August 2021 Additional information received from applicant.

26 August 2021 Advertising period commences. 17 September 2021 Advertising period concludes.

Figure 10.1.1(c) – 2000 Subdivision Guide Plan with Building Envelopes



A copy of the outbuilding application, including site, floor and elevation plans and supporting correspondence has been provided as **separate Attachment 10.1.1**.

In addition to the outbuilding site plan, the applicant has also submitted a plan illustrating how the outbuilding would be contained within a building envelope in the future event that Lot 174 is subdivided as per the Dolbys Drive Structure Plan, and these are provided together within **Figure 10.1.1(d)** and also within **separate Attachment 10.1.1**.



Figure 10.1.1(d) - Outbuilding location illustrated upon Site Plan & Indicative Future Subdivisional Layout

The applicant has advised that it is not their intention to subdivide at this time and they are applying for the construction of an outbuilding only. The purpose of the building envelope plan is to illustrate how the location of the proposed outbuilding has been sited so that it does not prejudice the subdivision layout and potential of the area either for the landowner of Lot 174 or the surrounding landowners in terms of future interconnecting subdivisional road alignments.

In effect the applicant is seeking approval for the building envelope that was identified for the property in 2000 to be modified so that it now consists of 2 separate areas as identified around the existing and proposed structures only, and NOT the other 9 areas.

Shire staff recommend approval of the application based upon the following:

- the outbuilding would appear as a minor development when considered against the 13.4058ha scale of the property.
- the outbuilding would be well setback (69m) from the closest property boundary.
- the outbuilding would be setback approximately 190m west of Dolbys Drive and on the other side of Dolby Creek from this road frontage.
- the outbuilding would be setback approximately 300m north of Dulchev Way and obscured by existing vegetation.
- the outbuilding would be sited upon a low point of the property where it will not impact any surrounding landowners' ocean or range views.
- were the outbuilding to be sited within the existing building envelope it would impact the neighbours to both the north, north-east and east's ocean views.
- the outbuilding has been sited in a location to have regard for the structure plan layout so as to not compromise the future subdivisional potential of the applicant's property or the neighbouring landowners' subdivisional potential.
- the outbuilding would be sited in a location so that at time of future subdivision it would be to the rear of the subdivided 1ha lot and therefore behind the future residence upon the subdivided lot as viewed from the new subdivisional road.
- the outbuilding would not require clearing of any native vegetation.
- there is the ability to plant screening landscaping upon Lot 174 to further reduce the impact of the outbuilding.
- the outbuilding has been sited with regard for/outside of the 1 in 100 year flood event mapping for Dolby Creek.

- the outbuilding has been sited with regard for/outside of the area identified as bushfire prone by the DFES State Map of Bushfire Prone Areas.
- the outbuilding would be sited in the location where the existing overhead powerline terminates at a meter box and the bore is located.
- the outbuilding will serve to house the landowner's tools and equipment for their vegetable garden which would be grown by the bore location which on the property's only flat area on the northern side of Dolby Creek.
- the siting of the outbuilding on this flat area would save the landowner having to always move items from/to the existing building envelope location 230m uphill to the north at the start/end of gardening.
- the outbuilding will allow the landowner to store their items (e.g. reticulation pipe, small tractor, vegetable growing equipment etc.) securely and out of the weather which is of benefit to them and presents a better visual outcome to the neighbouring landowners also.
- the approval of a building envelope in 2 sections rather than 1 would be unusual, however, it is considered that Lot 174 is an anomaly in the 'Rural Residential 1' zone being a larger lot capable of being able to be further subdivided into 11 x 1ha lots and the 2 building areas have been designed such that they would ultimately be upon separate lots and accommodate independent development clusters at time of future subdivision as per the Dolbys Drive Structure Plan.
- the building envelope for Lot 174 was drafted in 1999 and it is reasonable that with the subsequent approval of the Dolbys Drive Structure Plan in 2017 that allows for further subdivision down to 1ha that the building envelope might be considered as overdue for review.



Figure 10.1.1(e) - View looking NE towards proposed outbuilding location from SW corner of Lot 174



Figure 10.1.1(f) - View looking NE at proposed outbuilding location illustrating existing power and bore locations

Figure 10.1.1(g) - View north/uphill towards existing residence upon Lot 174 from proposed outbuilding site



## STATUTORY ENVIRONMENT

109 (Lot 174) Dulchev Way, Waggrakine is zoned 'Rural Residential 1' under the Shire of Chapman Valley Local Planning Scheme No.3 ('the Scheme') the objectives for which are listed in Table 1 as being:

- "• To provide for lot sizes in the range of 1 ha to 4 ha.
- To provide opportunities for a range of limited rural and related ancillary pursuits on ruralresidential lots where those activities will be consistent with the amenity of the locality and the conservation and landscape attributes of the land.
- To set aside areas for the retention of vegetation and landform or other features which distinguish the land."

The Scheme notes the following of relevance to this application:

"37 Appearance of land and buildings

- (1) Unless otherwise approved by the local government, no person shall erect any building or other structure which by reason of colour or type of materials, architectural style, height or bulk, ornament or general appearance, has an exterior appearance which is out of harmony with existing buildings or the landscape character of the area.
- (2) All buildings and land on which they are located within the Scheme area shall be maintained in a manner, which preserves the amenity of the surrounding locality to the satisfaction of the local government.
- (3) Where in the opinion of the local government an activity is being undertaken that results in the appearance of the property having a deleterious effect on the amenity of the area in which it is located, the local government shall require the owner or occupier to restore or upgrade the conditions of that property to a standard commensurate with those generally prevailing in the vicinity."

#### "40 Building envelopes

- (1) Where a building envelope is identified on a structure or fire management plan, all development shall be contained within the designated envelope area.
- (2) No development of any structures shall occur within any area/s identified as 'Development Exclusion Area', 'Re-vegetation Area', 'Remnant Vegetation' or similar on the structure or fire management plan;
- (3) Notwithstanding the requirements of Clause 62 of the deemed provisions, where a building envelope exists on a particular lot an application for development approval to change or relocate the building envelope shall be accompanied by relevant building plans and information addressing visual amenity, privacy and screening, vegetation loss, access, and proximity to natural features.
- (4) In considering an application to relax the requirements of subclause (2) and (3), the local government shall, in addition to the general matters set out in Clause 67 of the deemed provisions, give particular consideration to:
  - (a) unacceptable visual clutter, especially in elevated areas of high landscape quality or visually exposed locations; and
  - (b) unnecessary clearing of remnant native vegetation; and
  - (c) visual obtrusiveness and/or impact on an adjoining property by way of privacy, noise, odour or light spill; and
  - (d) suitability for landscape screening using effective screening vegetation; and
  - (e) compliance with the land-use, setback, building height, development exclusion, vegetation protection, bushfire requirements and other pertinent provisions of the Scheme and relevant local planning policy."

#### "Schedule 5 - Rural Residential

#### (1) Structure Plan

- (a) Subdivision, development and land use shall generally be in accordance with a structure plan as adopted by the local government and the Western Australian Planning Commission in accordance with Part 4 of the deemed provisions;
- (b) Subdivision, development and land-use shall generally be in accordance with any other matters outlined on the structure plan;...

#### ...(2) Buildings

- (a) All buildings shall be sited in accordance with the setback requirements specified in the Scheme except where building envelopes are shown on a structure plan or local development plan. Where building envelopes are shown, all buildings and effluent disposal systems shall be located within that envelope.
- (b) All buildings constructed on the land shall be sympathetic to existing landscape features, predominantly landform, vegetation and amenity in terms of their design, height, location, material and cladding colours."

Whilst the application proposes to site the outbuilding at a distance of 260m from the existing outbuilding (rather than the more common 22m maximum separation distance for the 'Rural Residential 1' zone) it is noted that were Council to endorse a modification of the building envelope to create 2 areas (1 being around the exiting residence and the other being around the proposed outbuilding and for the future subdivided lot) this would be accommodated under the provisions of Schedule 6 of the Scheme.

"Schedule 6 – Additional site and development requirements relating to Rural Residential zone Rural Residential 1

For those lots which do not depict a building envelope, all structures including sheds, outbuildings, garages, storage areas and effluent disposal systems shall be sited not more than 22 metres from the closest wall of the dwelling, and must also comply with the setback and/or siting standards in the Scheme"

Clause 67 of the deemed provisions of the *Planning and Development (Local Planning Schemes) Regulations 2015* lists the following relevant matters in considering a development application:

- "(a) the aims and provisions of this Scheme and any other local planning scheme operating within the Scheme area...
- ...(g) any local planning policy for the Scheme area;
- (h) any structure plan, activity centre plan or local development plan that relates to the development...
- ...(m) the compatibility of the development with its setting including the relationship of the development to development on adjoining land or on other land in the locality including, but not limited to, the likely effect of the height, bulk, scale, orientation and appearance of the development;
- (n) the amenity of the locality including the following
  - (i) environmental impacts of the development;
  - (ii) the character of the locality;
  - (iii) social impacts of the development;
- (o) the likely effect of the development on the natural environment or water resources and any means that are proposed to protect or to mitigate impacts on the natural environment or the water resource;
- (p) whether adequate provision has been made for the landscaping of the land to which the application relates and whether any trees or other vegetation on the land should be preserved;
- (q) the suitability of the land for the development taking into account the possible risk of flooding, tidal inundation, subsidence, landslip, bush fire, soil erosion, land degradation or any other risk;...
- ...(w) the history of the site where the development is to be located;
- (x) the impact of the development on the community as a whole notwithstanding the impact of the development on particular individuals;
- (y) any submissions received on the application...
- ...(zb) any other planning consideration the local government considers appropriate."

The 2000 Subdivision Guide Plan (that identified a building envelope) for the subject property is considered to have basis as a planning instrument as per Part 9 Regulation 79 of the *Planning and Development (Local Planning Schemes) Regulations 2015*.

#### POLICY/PROCEDURE IMPLICATIONS

Schedule 2 Part 2 Division 2 Clauses 3-6 of the *Planning and Development (Local Planning Schemes) Regulations 2015* provides for Council to prepare a Local Planning Policy in respect of any matter related to the planning and development of the Scheme area.

The Shire of Chapman Valley Local Planning Policy 5.1 – Building Envelopes contains the following objectives:

- "3.1 To provide guidance with respect to the amendment of a building envelope (relocation, expansion) that will not lead to unacceptable impacts on surrounding properties.
- 3.2 To provide criteria by which the amendment of a building envelope should be considered to assist in protecting the integrity of the application of building envelopes.
- 3.3 To provide guidance in relation to the information required to be submitted as part of an application for the amendment of a building envelope."

Policy 5.1 also sets the following Policy Statement:

- "6.1 In considering an application to relax the development standards pursuant to Section 40 of its Local Planning Scheme, the Local Government will give particular consideration to:
  - 6.1.a justification for the proposed amendment.
  - 6.1.b the secondary nature of the development should the application be to site a building/s outside of the envelope (e.g. horse stables, bore sheds).
  - 6.1.c unacceptable visual clutter, especially in elevated areas of high landscape quality or visually exposed locations, such as the edge of hill or mesa tops within prominent parts of the Moresby Range.
  - 6.1.d unnecessary clearing of remnant native vegetation.
  - 6.1.e visual obtrusiveness and/or impact on an adjoining property by way overlooking, noise, odour or light spill.
  - 6.1.f suitability for landscape screening using effective screening vegetation and the availability of a proven water supply for this purpose.
  - 6.1.g use of materials and colours to assist in softening any perceived visual impact.
  - 6.1.h compliance with the land-use, setback, building height, development exclusion, vegetation protection, bushfire requirements and other pertinent provisions of the Local Planning Scheme and associated Planning Policies.
- 6.2 Building envelopes are generally imposed at the time of rezoning or subdivision to provide an area in which buildings upon a property will be clustered and provides an understanding for surrounding landowners of the potential location of future built form. Whilst this Policy provides guidelines for an application to be submitted to amend a building envelope it should not be construed that approval will be granted with each application assessed on its individual merits."

The Shire of Chapman Valley Local Planning Policy 1.4 – Outbuildings includes the following objectives:

- "3.1 To alter the deemed to comply provisions of the R-Codes for Outbuildings.
- 3.2 To provide a clear definition of what constitutes an 'Outbuilding'.
- 3.3 To ensure that Outbuildings are not used for habitation, commercial or industrial purposes by controlling building size and location.
- 3.4 To limit the visual impact of Outbuildings.
- 3.5 To encourage the use of outbuilding materials and colours that complement the landscape and amenity of the surrounding area.
- 3.6 To ensure that the Outbuilding remains an ancillary use to the main dwelling or the principle land use on the property."

Policy notes the following within its Policy Statement:

"6.7.c For lots zoned 'Rural-Residential', 'Rural Smallholding' and 'Rural' the Outbuildings are to be setback in accordance with the Local Planning Scheme, or if applicable located within a defined building envelope."

There is an existing 180m<sup>2</sup> outbuilding located immediately north-west of the residence, which when added to the proposed 108m<sup>2</sup> outbuilding would create a total outbuilding area upon Lot 174 of 288m<sup>2</sup>.

The proposed outbuilding would be situated forward of the existing residence upon Lot 174 as viewed from both Dulchev Way and Dolbys Drive.

However, given that Lot 174 is 13.4058ha it is over the 4ha threshold and therefore exempted from both the shed area and front building line provisions of the 'Outbuildings' policy.

Nonetheless the building envelope area about the proposed outbuilding has been designed so that at time of future subdivision the outbuilding would be sited to the rear of the building envelope for the subdivided lot, and therefore the outbuilding would ultimately be behind the future residence as viewed from the created subdivisional road. Further the outbuilding would comply with the policy shed area requirements at such time as it is subdivided onto a smaller 1ha lot as per the layout of the Dolbys Drive Structure Plan.

Both the 'Building Envelope' and 'Outbuildings' Local Planning Policies can be viewed at the following link to the Shire website: <a href="https://www.chapmanvalley.wa.gov.au/local-planning-policies.aspx">https://www.chapmanvalley.wa.gov.au/local-planning-policies.aspx</a>

#### FINANCIAL IMPLICATIONS

Nil

#### Long Term Financial Plan (LTFP):

The Shire of Chapman Valley Long Term Financial Plan was endorsed by Council at its 19 July 2017 meeting. It is not considered that the determination of this application would have impact in relation to the Long Term Financial Plan.

#### STRATEGIC IMPLICATIONS

The Dolbys Drive Structure Plan addresses a 38.0019ha area comprised of 6 individually owned lots, zoned 'Rural Residential' each of which contain a residence, and are all capable of being further subdivided.

Given that the Dolbys Drive Structure Plan area is under multiple ownership, and several of the landowners had differing timeframes for subdivision, the Shire assumed the role of lead agency to resolve this matter.

The strategic direction for this area established by the Greater Geraldton Structure Plan (2011) and the Shire of Chapman Valley Local Planning Strategy (2007) is for rural-residential lots of approximately 1ha. This direction is addressed in the Dolbys Drive Structure Plan, with some minor lot size variation where subdividers are required to provide land for public open space (similar to the precedent established further east along Dolby Creek in the Patten Place/Westlake Place subdivision) or land for potential highway alignment, or to enable flexibility in the provision of an access point across the Dolby Creek.

Council resolved at its 15 February 2017 meeting to adopt the Dolbys Drive Structure Plan, subject to the modifications arising from the advertising period, and forward a copy to the WAPC seeking its final approval. The WAPC wrote to the Shire on 15 August 2017 advising that the Dolbys Drive Structure Plan had been approved.

The complete Dolbys Drive Structure Plan document can be viewed at the following link to the WAPC website: <a href="https://www.dplh.wa.gov.au/chapman-valley">https://www.dplh.wa.gov.au/chapman-valley</a>

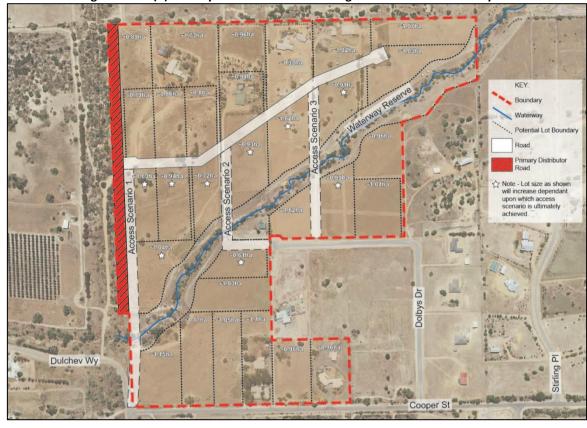


Figure 10.1.1(h) - Dolbys Drive Structure Plan Figure 11 - Indicative Lot Layout

#### **Strategic Community Plan/Corporate Business Plan:**

The Shire of Chapman Valley Strategic Community Plan was endorsed by Council at its 15 November 2017 meeting. It is not considered that the determination of this application would have impact in relation to the Strategic Community Plan.

#### CONSULTATION

Section 7.0 of Shire of Chapman Valley Local Planning Policy 5.1 – Building Envelopes states that "An application for the relocation, removal or expansion of a building envelope may be advertised to surrounding landowners prior to being placed before a meeting of Council for consideration".

The Shire wrote to the 8 surrounding landowners on 26 August 2021 providing details of the application and inviting comment upon the proposal prior to 17 September 2021.

At the conclusion of the advertising period 1 submission had been received, this being in support of the application with the following comment "we have no issues with this proposed outbuilding or the location it does not impede on our views". No objections to the application were received.

In the event that Council consider that the application does not meet its requirements and that it should be REFUSED then it may find the following wording appropriate:

"That Council refuse the application for an outbuilding upon 109 (Lot 174) Dulchev Way, Waggrakine for the following reasons:

- The development is considered contrary to Sections 16, 37, 40 and Schedules 5 & 6 of the Shire of Chapman Valley Local Planning Scheme No.3.
- The development is considered contrary to Clause 67 of the deemed provisions of the Planning and Development (Local Planning Schemes) Regulations 2015.
- The development is considered contrary to the objectives of the Shire of Chapman Valley Local Planning Policy 1.4 Outbuildings.
- The development is considered contrary to the provisions of the Shire of Chapman Valley Local Planning Policy 5.1 Building Envelopes.

Approval of this application may well set an undesirable precedent for future variation to the Shire's statutory and strategic planning requirements.

#### Advice Note:

If an applicant is aggrieved by this determination there is a right (pursuant to the Planning and Development Act 2005) to have the decision reviewed by the State Administrative Tribunal. Such application must be lodged within 28 days from the date of determination."

#### **RISK ASSESSMENT**

Measures of Consequence							
Rating (Level)	Health	Financial Impact	Service Interruption	Compliance	Reputational	Property	Environment
Insignificant (1)	Negligible injuries	Less than \$1,000	No material service interruption	No noticeable regulatory or statutory impact	Unsubstantiated, low impact, low profile or 'no news' item	Inconsequen tial or no damage.	Contained, reversible impact managed by on site response

SECONDED: Cr Batten

#### **VOTING REQUIREMENTS**

Simple majority required

#### COUNCIL RESOLUTION/STAFF RECOMMENDATION

MOVED: Cr. Humphrey

That Council grant formal planning approval for the proposed outbuilding upon 109 (Lot 174) Dulchev Way, Waggrakine subject to the following conditions:

- Development shall be in accordance with the attached approved plans dated 20 October 2021 and subject to any modifications required as a consequence of any condition(s) of this approval. The endorsed plans shall not be modified or altered without the prior written approval of the local government.
- Any additions to or change of use of any part of the building or land (not the subject of this consent/approval) requires further application and planning approval for that use/addition.
- The building envelope for Lot 174 is now considered to be the 2 building areas identified upon the approved plans as being around the identified existing and proposed structures only, and NOT the other 9 future subdivisional lot building areas as identified upon the approved plans.
- The walls and roof of the residence are to be of materials, finish and colours that are non-reflective (i.e. zincalume) and complementary to the natural landscape features and the existing buildings upon Lot 174 to the approval of the local government.
- All stormwater from the development must be contained and disposed of on-site to the approval of the local government and not discharged into the Dolby Creek.
- The outbuilding floor level must not be less than 500mm higher than the natural ground level.
- 7 Any soils disturbed or deposited on site shall be stabilised to the approval of the local government.
- If the development/land use, the subject of this approval, is not substantially commenced within a period of two years after the date of determination, the approval shall lapse and be of no further effect.

#### Notes:

(a) In regards to condition 3 the applicant is advised that applications for development outside of the 2 approved building envelope areas (i.e. the 2 areas identified as containing existing and proposed structures upon the approved plans) will be unable to be determined by Shire staff under delegated authority and will be presented to a future meeting of Council for deliberation. Council acknowledges that the applicant is not seeking approval for the other 9 building envelope areas as identified upon the submitted plans and these have been prepared by the applicant only for the purposes of demonstrating that the proposed outbuilding development does not

- prejudice the future subdivision potential for the landowner of Lot 174 or adjoining landowners within the Dolbys Drive Structure Plan area.
- (b) In regards to condition 8 where an approval has so lapsed, no development/land use shall be carried out without the further approval of the local government having first been sought and obtained.
- (c) If an applicant is aggrieved by this determination there is a right (pursuant to the *Planning and Development Act* 2005) to have the decision reviewed by the State Administrative Tribunal. Such application must be lodged within 28 days from the date of determination.

Voting F7/A0 CARRIED

Minute Reference: 10/21-03

9:49am - B Carbutt & M Childs left the meeting.

# 10.1.2 Proposed Outbuilding with Habitable Attachment

PROPONENT:	Kerry Micke Designs for P. Saunders
SITE:	1 (Lot 122) Dune Vista, Buller
FILE REFERENCE:	A1887
PREVIOUS REFERENCE:	Nil
DATE:	13 October 2021
AUTHOR:	Simon Lancaster, Deputy Chief Executive Officer

#### SUPPORTING DOCUMENTS:

Ref	Title	Attached to Report	Under Separate Cover
10.1.2(a)	Submitted Application		√
10.1.2(b)	Received Submissions		√
10.1.2(c)	Applicant's Response		<b>V</b>

#### **DISCLOSURE OF INTEREST**

Nil

#### **BACKGROUND**

Council is in receipt of an application for an outbuilding with a habitable attachment upon 1 (Lot 122) Dune Vista, Buller. The application is also seeking consideration for vehicle access onto Wokarena Road (Lot 122 has a restrictive covenant limiting vehicle access onto Dune Vista only). The application has been advertised for comment and an objection was received. This report recommends approval of the building and refusal of the vehicle access onto Wokarena Road.



Figure 10.1.2(a) - Location Plan for 1 (Lot 122) Dune Vista, Buller

#### COMMENT

Lot 122 is a vacant 4,002m<sup>2</sup> property on the corner of Wokarena Road and Dune Vista in the Wokarena Heights Estate. The property slopes down from the 53.5m contour in the north-east corner to the 48.5m contour in the south-western corner.

Figure 10.1.2(b) - Aerial Photo of 1 (Lot 122) Dune Vista, Buller



Application has been received for a structure that would contain both Class 1a (deemed habitable under the Building Code of Australia) and Class 10 (non-habitable) components. The building would be sited 7m from the rear/eastern property boundary and 7m from the side/southern property boundary and 20.456m back from the closest road (Wokarena Road) frontage.

The structure would consist of a 108m² outbuilding, with a 3.6m wall height and 5.289m gable height, that would have colorbond ('Mangrove') custom orb wall cladding and colorbond ('Monument') roof sheeting. Attached to the outbuilding at its western end would be a 70m² habitable floor area consisting of 2 bedrooms, 1 bathroom and kitchen/living/dining room, the habitable floor area would also have a 75.51m² patio area running along 3 of its sides, and a 24m² carport. The habitable attachment would have a wall height of 2.2m and gable height of 4.455m, and matching 'Monument' coloured hardiplank wall cladding and colorbond ('Monument') roof sheeting.

The applicant has advised that it is their intention to construct the building to live in initially, and ultimately this would become the ancillary dwelling ('granny flat') once the main residence is constructed upon the property at a later date. A copy of the received application, the applicant's supporting correspondence and additional background information has been provided as **separate Attachment 10.1.2(a)**.

The total building area would be 277.53m<sup>2</sup> (comprising 178.02m<sup>2</sup> enclosed and 99.51m<sup>2</sup> unenclosed floor area).

The total building area would not comply if considered under the requirements of the Shire of Chapman Valley Outbuildings Policy which establishes a 180m² maximum area for the residential R2.5 zone.

The building would also exceed the Outbuildings Policy requirement of 4m maximum wall height/5m maximum overall height for the Residential R2.5 zone, as it has a 5.289m gable height. It also noted that the building would be set on fill earthworks given the sloping site, so that the gable at its eastern end would be at natural ground level and at its western end would be approximately 100mm above natural ground level, making for a total height of 5.389m as measured from natural ground level.

A copy of the Outbuildings Local Planning Policy can be viewed at the following link:

https://www.chapmanvalley.wa.gov.au/Profiles/chapmanvalley/Assets/ClientData/Document-Centre/planning/policies/SoCV LPP 1 4 Outbuildings.pdf

The total building area would not comply if considered under the requirements of the Shire of Chapman Valley Ancillary Dwellings Policy which establishes a 160m<sup>2</sup> maximum area.

A copy of the Ancillary Dwellings Local Planning Policy can be viewed at the following link:

https://www.chapmanvalley.wa.gov.au/Profiles/chapmanvalley/Assets/ClientData/Document-Centre/planning/policies/SoCV\_LPP\_1\_1 Ancillary\_Dwellings.pdf

However, Council might consider that the design of the building, with 2 distinct segments, but comprising complementary materials and colours, warrants consideration with regard for both policies i.e. the application is not proposing an outbuilding containing an internal habitable compartment thus giving the appearance of a shed from the exterior, but is a shed with an attached external habitable compartment that displays 'houselike' design features.

Section 6.9 of the Outbuildings Policy and Section 6.6 of the Ancillary Dwellings Policy contain the following policy statements of relevance in this regard:

"Should Ancillary Accommodation be proposed to be constructed within a Class 10 Outbuilding (i.e. a box or rectangular shaped structure constructed of coated or uncoated metal sheeting which does not include additional features such as eaves, verandahs, windows and other 'house' like features) the Ancillary Accommodation will be considered to be included within the total outbuilding area of a property. However, should the Ancillary Accommodation structure be purposely constructed as a Class 1A building and incorporate design features such as eaves, verandahs, windows and other 'house' like features the building would not be considered within the aggregate outbuilding area permitted upon a property."

Table 1 of the state-wide Residential Design Codes of Western Australia ('R-Codes') recommends a (non-front) boundary setback of 7.5m for Residential R2.5 zoned properties. The development is proposing a 500mm variation to this R-Codes setback requirement, being 7m from the eastern/rear and southern/side boundary.

It is considered that this would be a very minor reduction in the side/rear boundary setback R-Code requirements and it would not be out of character with the surrounding area where a number of buildings have been approved with a reduced setback in the Wokarena Heights Estate. This includes the immediately adjoining property to the east which has an outbuilding with a side boundary setback of 3m (approved by Council at its 18/9/19 meeting) and the immediately adjoining property to the south which has an outbuilding with a side boundary setback of 4m (approved by Council at its 16/9/20 meeting).

Figure 10.1.2(c) – View looking south-east at proposed development location upon Lot 122



Figure 10.1.2(d) – View looking south-west at Lot 122 from Wokarena Road



Figure 10.1.2(e) – View looking east at Lot 122 from Dune Vista



The applicant is also seeking approval to access the property from Wokarena Road rather than Dune Vista.

DP77051 (copy provided within **separate Attachment 10.1.2(a)**) that created the first stage of the Wokarena Heights residential subdivision established a restrictive covenant preventing access to and from Wokarena Road for the lots on the south side of Wokarena Road (including Lot 122) instead requiring them to gain vehicle access via the created subdivisional roads of Heights View and Dune Vista. The only exception was Lot 112 on the corner of Wokarena Road and Dune Vista as this property contained a residence built prior to the subdivision that had an existing driveway onto Wokarena Road.

The applicant is seeking to create an access point in the north-eastern corner of Lot 122 that would be located approximately 90m from both the Wokarena Road/Richards Road intersection and the Wokarena Road/Dune Vista intersection.

The Wokarena Heights Structure Plan, as adopted by Council, and endorsed by the Western Australian Planning Commission (WAPC) was prepared to guide subdivision across 11 superlots to ultimately create 253 residential lots (generally at a 4,000m<sup>2</sup> size) with a total population of approximately 683 persons (based on the 2016 Census data for average household size in Chapman Valley).

The design of the structure plan ensured that at time of subdivision all created lots would have road frontage, and vehicle access, onto created subdivisional roads, and that no lots would therefore require direct vehicle access onto either the North West Coastal Highway or Wokarena Road.

It is acknowledged that with only Stage 1 of the 11 stage Wokarena Heights Estate having been created on-ground at this time that the prospect of direct vehicle entry from Lot 122 onto Wokarena Road, which is presently a relatively quiet street, does not appear to present an issue. However, it should be remembered that ultimately Wokarena Road will serve as the estate's main artery onto the highway, with the structure plan forecasting 2,250 daily vehicular trips, with 212 in the weekly peak hour.

The approval of direct vehicle access onto Wokarena Road would be contrary to Section 9.6 – General Subdivision and Development Requirements of the Wokarena Heights Structure Plan which states:

"No direct vehicular access shall be permitted to the Northwest Coastal Highway or Wokarena Road."

It is also considered that the approval of vehicle access from Lot 122 directly onto Wokarena Road would create a precedent should the other 7 existing and future subdivided lots seek this.

A copy of the Wokarena Heights Structure Plan can be viewed at the following link to the WAPC's website:

https://www.dplh.wa.gov.au/getmedia/174afca9-674c-4b3f-bad2-8dd7000014a5/SPL-Chapman-Valley-Wokarena-Heights-Structure-Plan-WAPC-ref-SPN-0424



Figure 10.1.2(f) – extract from Wokarena Heights Structure Plan

In its assessment of the application Council should be comfortable that the proposed design would not be contrary to the existing built form and amenity of the surrounding area. To assist Council in its determination an illustration of a not dissimilar style of building has been provided in **Figure 10.1.2(g)** and photographs of all existing habitable buildings in the Wokarena Heights subdivision illustrating the existing built form have been provided in **Figure 10.1.2(h)**.



Figure 10.1.2(g) – View of comparable style of building to proposed development upon Lot 122



Figure 10.1.2(h) - View of existing Wokarena Heights residential subdivision built form

In the event that Council consider that the application does not meet its requirements and that it should be REFUSED then it may find the following wording appropriate:

"That Council refuse the application for an outbuilding with habitable attachment upon 109 (Lot 122) Dune Vista, Buller for the following reasons:

- 1 The development is considered contrary to Sections 9, 16 & 37 of the Shire of Chapman Valley Local Planning Scheme No.3.
- The development is considered contrary to Clause 67 of the deemed provisions of the Planning and Development (Local Planning Schemes) Regulations 2015.
- The development is considered contrary to the objectives and requirements of the Shire of Chapman Valley Local Planning Policy 1.4 Outbuildings.
- The development is considered contrary to the objectives and requirements of the Shire of Chapman Valley Local Planning Policy 1.1 Ancillary Dwellings.
- Approval of this application may well set an undesirable precedent for future variation to the Shire's statutory and strategic planning requirements.

Approval of direct vehicle access onto Wokarena Road would be contrary to Section 9.6 – General Subdivision and Development Requirements of the Wokarena Heights Structure Plan and would create a precedent should the other 7 existing and future subdivided lots seek this, and direct vehicle access is restricted by covenant to be via Dune Vista only as referenced upon DP77051 and the Certificate of Title for Lot 122.

#### Advice Note:

- (a) If an applicant is aggrieved by this determination there is a right (pursuant to the Planning and Development Act 2005) to have the decision reviewed by the State Administrative Tribunal. Such application must be lodged within 28 days from the date of determination.
- (b) Council advise that it would give further consideration to a new application that proposed a separate outbuilding (of similar dimensions, colours and materials to the proposed non-habitable component) and separate habitable building (of similar 'granny flat' dimensions and colours materials) upon the property providing that the habitable building was commenced prior, or concurrently, to the outbuilding to ensure that a residential zoned property did not contain a shed without a house."

#### STATUTORY ENVIRONMENT

1 (Lot 122) Dune Vista, Buller is zoned 'Residential R2.5' under Shire of Chapman Valley Local Planning Scheme No.3 ('the Scheme').

Table 2 of the Scheme lists the objectives of the 'Residential' zone as being:

- "• To provide for a range of housing and a choice of residential densities to meet the needs of the community.
- To facilitate and encourage high quality design, built form and streetscapes throughout residential areas.
- To provide for a range of non-residential uses, which are compatible with and complementary to residential development."

The proposed development whilst having the dimensions and incorporating materials generally associated with an outbuilding cannot be deemed as such as it does not meet the definition for an Outbuilding provided by the R-Codes:

"An enclosed non-habitable structure that is detached from any dwelling."

Similarly given that the majority of the floor area for the proposed development would be constructed to a Class 10 (non-habitable) standard, and the dominant aspects of the appearance of the development would be that of a large shed the application cannot be considered to meet the definition of a Single House provided by the R-Codes:

"A dwelling standing wholly on its own green title or survey strata lot, together with any easement over adjoining land for support of a wall or for access or services and excludes dwellings on titles with areas held in common property."

It is also noted that the ultimate development layout for Lot 122 would be for the construction of a main residence, with the proposed habitable building then becoming the Ancillary Dwelling, which is defined by the R-Codes as being:

"Self-contained dwelling on the same lot as a single house which may be attached to, integrated with or detached from the single house."

On this basis the application has been assessed as an 'Outbuilding with Habitable Attachment' under Schedule 1 Part 3 Clause 18(4)(b) of the *Planning and Development (Local Planning Schemes) Regulations 2015*:

- "(4) The local government may, in respect of a use that is not specifically referred to in the zoning table and that cannot reasonably be determined as falling within a use class referred to in the zoning table
  - (a) determine that the use is consistent with the objectives of a particular zone and is therefore a use that may be permitted in the zone subject to conditions imposed by the local government; or

- (b) determine that the use may be consistent with the objectives of a particular zone and advertise under clause 64 of the deemed provisions before considering an application for development approval for the use of the land; or
- (c) determine that the use is not consistent with the objectives of a particular zone and is therefore not permitted in the zone.

Clause 67 of the deemed provisions of the *Planning and Development (Local Planning Schemes) Regulations 2015* lists the following relevant matters to be considered by Council in considering a development application:

- "(a) the aims and provisions of this Scheme and any other local planning scheme operating within the Scheme area;...
- ...(c) any approved State planning policy;...
- ...(g) any local planning policy for the Scheme area;
- (h) any structure plan or local development plan that relates to the development;...
- ...(m) the compatibility of the development with its setting including -
  - (i) the compatibility of the development with the desired future character of its setting; and
  - (ii) the relationship of the development to development on adjoining land or on other land in the locality including, but not limited to, the likely effect of the height, bulk, scale, orientation and appearance of the development;
- (n) the amenity of the locality including the following
  - (i) environmental impacts of the development;
  - (ii) the character of the locality;
  - (iii) social impacts of the development;...
- ...(p) whether adequate provision has been made for the landscaping of the land to which the application relates and whether any trees or other vegetation on the land should be preserved;...
- ...(s) the adequacy of
  - (i) the proposed means of access to and egress from the site; and
  - (ii) arrangements for the loading, unloading, manoeuvring and parking of vehicles;
- (t) the amount of traffic likely to be generated by the development, particularly in relation to the capacity of the road system in the locality and the probable effect on traffic flow and safety;...
- ...(w) the history of the site where the development is to be located;
- (x) the impact of the development on the community as a whole notwithstanding the impact of the development on particular individuals;
- (y) any submissions received on the application;...
- ...(zb) any other planning consideration the local government considers appropriate."

The applicant is seeking to site the development 7m from the side property boundary. Section 5.1.3.C3.1 and Table 1 of the R-Codes recommend a 7.5m side boundary setback for R2.5 zoned properties.

Section 4.2.1 of the Explanatory Guidelines for the R-Codes make the following relevant observations:

"Exceptions to basic setback provisions

Consideration of setbacks should have regard to the natural ground level, shape, development and orientation of adjoining lots.

A reduction to the R-Codes deemed-to-comply setback requirements should only be considered where it can be demonstrated this is preferable for practical or aesthetic reasons, and will not be to the detriment of the amenity of adjoining properties, particularly where the reduced setback may result in increased overshadowing, overlooking or lack of privacy. In these situations the building design would need to address the design principles of clause 5.1.3."

# POLICY/PROCEDURE IMPLICATIONS

Part 2 of the deemed provisions of the *Planning and Development (Local Planning Schemes) Regulations 2015* provides for the Council to prepare a Local Planning Policy in respect of any matter related to the planning and development of the Scheme area.

A Local Planning Policy does not bind the local government in respect of any application for planning approval but the local government is to have due regard to the provisions of the policy and the objectives which the policy is designed to achieve before making its determination.

In most circumstances the Council will adhere to the standards prescribed in a Local Planning Policy, however, the Council is not bound by the policy provisions and has the right to vary the standards and approve development where it is satisfied that sufficient justification warrants a concession and the variation granted will not set an undesirable precedent for future development.

The Shire of Chapman Valley Outbuildings Local Planning Policy has the following objectives:

- "3.1 To allow for a regional variation to Section 5.4.3 of State Planning Policy 3.1 Residential Design Codes.
- 3.2 To provide a clear definition of what constitutes an "outbuilding".
- 3.3 To ensure that outbuildings are not used for habitation, commercial or industrial purposes by controlling building size and location.
- 3.4 To limit the visual impact of outbuildings.
- 3.5 To encourage the use of outbuilding materials and colours that complement the landscape and amenity of the surrounding areas.
- 3.6 To ensure that the outbuilding remains an ancillary use to the main dwelling or the principle land use on the property."

Section 6.2 of the Outbuildings Policy sets the following size criteria for the R2.5 zone. The 'shed' portion of the proposed development being 108m² floor area would be under the 180m² policy requirement. However, the total development building area of 277.53m² would exceed the policy requirement if considered entirely under the Outbuildings Policy.

Zone	Standard	Maximum
Residential	Area (total aggregate)	180m <sup>2</sup>
	Wall Height	4m*
(R5 and lower density)	Overall Height (single story)	5m*

\* heights are to be measured from natural ground level

The 'shed' portion's proposed 3.6m wall height would meet with the 4m policy requirement but the 5.289m gable height (+0.1m fill height) would exceed the overall height requirements of the Outbuildings Policy.

#### Section 6.6 states that:

"The development of an Outbuilding on vacant residential land shall not be approved unless the residence has been completed up to, and including, the pouring of a concrete house slab (although variation to this is permitted where the slabs for the residence and outbuilding are poured concurrently)."

Given that the outbuilding would be attached to a habitable building that includes design features commonly associated with a home e.g. windows, doors, eaves, patio on multiple elevations/sides it is not considered that Section 6.6 would be relevant in this instance.

Section 6.7.b of Council's Outbuildings Policy allows for a side boundary setback of 5m in the R2.5 zoned rather than the 7.5m prescribed by the R-Codes:

"For 'Residential' lots zoned R2.5 and lower density the outbuilding is to be setback in accordance with the Residential Design Codes, or if applicable located within a defined building envelope (Variation to a 5m side and/or rear boundary setback for Outbuildings may be considered subject to prior consultation being undertaken as per Section 7.4 of this policy)."

The application is seeking only a minor 0.5m reduction to the outbuilding side boundary setback down to 7m. It is not considered that this variation would be detrimental to the use of the surrounding properties and will not be out of character with the established built form in the Wokarena Heights Estate.

The Shire of Chapman Valley Ancillary Dwellings Local Planning Policy has the following objectives:

"3.1 To alter the deemed to comply provisions of the R-Codes for Ancillary Dwellings.

- 3.2 To provide a clear definition of what constitutes an 'Ancillary Dwelling'.
- 3.3 To ensure that an Ancillary Dwelling is provided, constructed and located in such a way so as to minimise their impact on the amenity of the locality by controlling building size, materials and location.
- 3.4 To ensure that ancillary dwelling is 'ancillary' or 'secondary' to the main house upon the property."

Section 6.2 of the Ancillary Dwellings Policy sets the following size criteria for the R2.5 zone. The 'granny flat' portion of the proposed development being 70m² enclosed habitable floor area, 75.51m² patio area and 24m² carport area would total 169.51m² which would be only marginally over the 160m² policy requirement. However, the total development building area of 277.53m² would exceed the policy requirement if considered entirely under the Ancillary Dwellings Policy.

Zone	Maximum Habitable Floor Area	Maximum total roof area
Residential R5 and lower	80m²	160m²

The applicant's site plan also illustrates the proposed future location for a main residence upon Lot 122, and the proposed 'granny flat' development (subject of this application) would be sited behind the street setback line of the future main residence as viewed from both Dune Vista and Wokarena Road which meets the requirement of Section 6.5 of the Ancillary Dwellings Policy.

#### FINANCIAL IMPLICATIONS

Nil.

#### Long Term Financial Plan (LTFP):

The Shire of Chapman Valley Long Term Financial Plan was endorsed by Council at its 19 June 2019 meeting. It is not considered that determination of this application would have impact in relation to the Long Term Financial Plan.

# STRATEGIC IMPLICATIONS

Lot 122 is located within the Wokarena Heights Structure Plan which is a 142.79ha area located 8km north of the Geraldton CBD. The subject land is bounded by the North West Coastal Highway to the west, Parkfalls Estate to the north, the former Geraldton-Northampton railway alignment/potential Highway realignment to the east, and the Drummonds Heights Estate to the south. At time of the Structure Plan's preparation the Wokarena Heights area consisted of 11 individually owned lots (8 of which contained a residence) the majority of which were square in shape, 12ha in size and contained rural lifestyle uses.

The preparation of a Structure Plan is a requirement of the WAPC and assists in the resolving of issues that can arise in areas under multiple ownership. The Structure Plan sought to address issues such as the required upgrading of the highway intersection to cater for the increased number of vehicle trips resulting from subdivision, stormwater drainage, public open space provision and subdivisional road connectivity. The Structure Plan does not 'force' landowners to subdivide, this remains the preference of the landowner, and at their own timeframe, but it does provide the framework that the WAPC requires prior to it being prepared to approve applications to subdivide, should landowners choose to pursue this.

The Wokarena Heights Structure Plan was originally adopted by Council at its 19/9/12 meeting, and an updated version was adopted by Council at its 21/8/13 meeting. The Structure Plan was endorsed by the WAPC on 22/10/12 and again on 9/10/13.

The Wokarena Heights Structure Plan allows for the eventual creation of  $253 \times 4,000 \text{m}^2$  residential lots, with 29 of these now having been created, and a subdivision application for a further 25 lots being approved by the WAPC on 30/8/21.

#### Strategic Community Plan/Corporate Business Plan:

The Shire of Chapman Valley Strategic Community Plan was endorsed by Council at its 15 November 2017 meeting. It is not considered that determination of this application would have impact in relation to the Strategic Community Plan.

# CONSULTATION

The application was advertised for comment pursuant to Schedule 1 Part 3 Clause 18(4)(b) and Schedule 2 Part 8 Clause 64 of the *Planning and Development (Local Planning Schemes) Regulations 2015*.

Sections 6.7.b, 7.2 & 7.4 of the Shire's Outbuildings Local Planning Policy notes that applications seeking variation require consultation by means of the Shire writing directly to the surrounding landowners inviting comment.

Section 7.0 of the Shire's Ancillary Dwellings Local Planning Policy notes that applications seeking variation require consultation by means of the Shire writing directly to the surrounding landowners inviting comment.

Section 4.1 of the R-Codes also notes that where there may be a possible impact on the amenity of adjoining landowners the local government may advertise the proposal and have regard to any expressed views prior to making its determination.

The Shire wrote to the 28 surrounding landowners of subdivided Wokarena Heights residential lots, and the additional 5 surrounding superlot (i.e. unsubdivided Wokarena Heights lots) landowners on 17/8/21 providing details of the application and inviting comment upon the proposal prior to 17/9/21, a sign was also erected on-site to advise of the received application and the opportunity for comment, and a copy of the application and background explanatory information was displayed on the Shire website.

At the conclusion of the advertising period 4 submissions had been received, 3 in support of the application and 1 in objection, and copies of these have been provided as **separate Attachment 10.1.2(b)**. The content of the objection largely concerns the proposed access onto Wokarena Road but does also raise issue with the building of a shed-like building prior to a dwelling.

The applicant was provided with redacted copies of the submissions and the opportunity to respond to the issues raised. The applicant has submitted correspondence, provided as **separate Attachment 10.1.2(c)** that gives further background in relation to their reasons for wanting the driveway to access Wokarena Road rather than Dune Vista and their past building experience.

#### RISK ASSESSMENT

	Measures of Consequence						
Rating (Level)	Health	Financial Impact	Service Interruption	Compliance	Reputational	Property	Environment
Insignificant (1)	Negligible injuries	Less than \$1,000	No material service interruption	No noticeable regulatory or statutory impact	Unsubstantiated, low impact, low profile or 'no news' item	Inconsequen tial or no damage.	Contained, reversible impact managed by on site response

#### **VOTING REQUIREMENTS**

Simple majority required

#### STAFF RECOMMENDATION

That Council grant formal planning approval for an outbuilding with habitable attachment upon 1 (Lot 122) Dune Vista, Buller subject to the following conditions:

- Development shall be in accordance with the approved plans as contained within **Attachment 10.1.2(a)** and subject to any modifications required as a consequence of any condition(s) of this approval. The endorsed plans shall not be modified or altered without the prior written approval of the local government.
- Any additions to or change of use of any part of the building or land (not the subject of this consent/approval) requires further application and planning approval for that use/addition.
- 3 Direct vehicle access onto Lot 122 must be via Dune Vista and <u>not</u> Wokarena Road.
- 4 The development must <u>not</u> be used for commercial or industrial purposes.
- The walls and roof of the development are to be of materials, non-reflective finish and colours that are to the satisfaction of the local government.
- The installation and maintenance of landscaping upon the property for the purpose of reducing the visual impact of the development to the satisfaction of the local government.

- 7 All stormwater must be contained and disposed of on-site to the satisfaction of the local government.
- 8 Any soils disturbed or deposited on site shall be stabilised to the satisfaction of the local government.
- 9 If the development/land use, the subject of this approval, is not substantially commenced within a period of two years after the date of determination, the approval shall lapse and be of no further effect.

#### Notes:

- (a) Where an approval has so lapsed, no development/land use shall be carried out without the further approval of the local government having first been sought and obtained.
- (b) In regards to condition 3, the approval of direct vehicle access onto Wokarena Road is not supported as it would be contrary to Section 9.6 General Subdivision and Development Requirements of the Wokarena Heights Structure Plan, would create a precedent should the other 7 existing and future subdivided lots seek direct access onto Wokarena Road, and direct vehicle access is restricted by covenant to be via Dune Vista only as referenced upon DP77051 and the Certificate of Title for Lot 122.
- (c) The applicant is advised that it is a requirement of the Shire of Chapman Valley 'Ancillary Dwellings' Local Planning Policy that ancillary dwellings shall be of colours/materials that are complementary to the main residence. Therefore the colours/materials used in the approved development (that is proposed to become in future the ancillary dwelling to a proposed main residence) will have bearing on the colours/materials to be used for future development upon the property.
- (d) If an applicant is aggrieved by this determination there is a right (pursuant to the *Planning and Development Act* 2005) to have the decision reviewed by the State Administrative Tribunal. Such application must be lodged within 28 days from the date of determination.

#### **ALTERNATE COUNCIL RESOLUTION**

# MOVED: Cr. Humphrey

That Council grant formal planning approval for an outbuilding with habitable attachment upon 1 (Lot 122) Dune Vista, Buller subject to the following conditions:

SECONDED: Cr Forth

- Development shall be in accordance with the approved plans as contained within **Attachment 10.1.2(a)** and subject to any modifications required as a consequence of any condition(s) of this approval. The endorsed plans shall not be modified or altered without the prior written approval of the local government.
- Any additions to or change of use of any part of the building or land (not the subject of this consent/approval) requires further application and planning approval for that use/addition.
- 3 Direct vehicle access onto Lot 122 must be via Dune Vista and <u>not</u> Wokarena Road.
- 4 The development must <u>not</u> be used for commercial or industrial purposes.
- The walls and roof of the development are to be of materials, non-reflective finish and colours that are to the satisfaction of the local government.
- The installation and maintenance of landscaping upon the property for the purpose of reducing the visual impact of the development to the satisfaction of the local government.
- 7 All stormwater must be contained and disposed of on-site to the satisfaction of the local government.
- 8 Any soils disturbed or deposited on site shall be stabilised to the satisfaction of the local government.
- If the development/land use, the subject of this approval, is not substantially commenced within a period of two years after the date of determination, the approval shall lapse and be of no further effect.

Fencing to be installed along section of the southern boundary of lot 122 to assist in privacy protection for the adjoining landowner to the approval of the Local Government.

#### Notes:

- (a) Where an approval has so lapsed, no development/land use shall be carried out without the further approval of the local government having first been sought and obtained.
- (b) In regards to condition 3, the approval of direct vehicle access onto Wokarena Road is not supported as it would be contrary to Section 9.6 General Subdivision and Development Requirements of the Wokarena Heights Structure Plan, would create a precedent should the other 7 existing and future subdivided lots seek direct access onto Wokarena Road, and direct vehicle access is restricted by covenant to be via Dune Vista only as referenced upon DP77051 and the Certificate of Title for Lot 122.
- (c) The applicant is advised that it is a requirement of the Shire of Chapman Valley 'Ancillary Dwellings' Local Planning Policy that ancillary dwellings shall be of colours/materials that are complementary to the main residence. Therefore the colours/materials used in the approved development (that is proposed to become in future the ancillary dwelling to a proposed main residence) will have bearing on the colours/materials to be used for future development upon the property.
- (d) If an applicant is aggrieved by this determination there is a right (pursuant to the *Planning and Development Act* 2005) to have the decision reviewed by the State Administrative Tribunal. Such application must be lodged within 28 days from the date of determination.

Voting F5/A2 CARRIED

Minute Reference: 10/21-04

Reason for Deviation from Staff Recommendation: Council requested additional condition to assist in privacy protection for the adjoining landowner.

10:01am - P & C Saunders left the meeting.

# 10.2 Manager of Finance & Corporate Services

# **10.2 AGENDA ITEMS**

10.2.1 Financial Management Report for September 2021

10.2.2 Budget Variation – External Contract Services – Gardening

# 10.2.1 Financial Management Report for September 2021

PROPONENT:	Shire of Chapman Valley
SITE:	Shire of Chapman Valley
FILE REFERENCE:	307.00
PREVIOUS REFERENCE:	Nil
DATE:	20 October 2021
AUTHOR:	Dianne Raymond, Manager Finance & Corporate Services

#### SUPPORTING DOCUMENTS:

Ref	Title	Attached to Report	Under Separate Cover
10.2.1(a)	September 2021 Financial Management Reports		✓
10.2.1(b)	Confidential List of Accounts September 2021		✓

#### **DISCLOSURE OF INTEREST**

Nil

#### **BACKGROUND**

Local Government (Financial Management) Regulations require monthly statements of financial activity to be reported and presented to Council.

#### **COMMENT**

The financial position at the end of September 2021 are detailed in the monthly management report provided as a separate attachment for Council's review.

#### STATUTORY ENVIRONMENT

Local Government Act 1995 Section 6.4

Local Government (Financial Management) Regulations 1996 Section 34

# POLICY/PROCEDURE IMPLICATIONS

NIL

# FINANCIAL IMPLICATIONS

As presented in the Financial Management Report for September 2021

# **Long Term Financial Plan (LTFP):**

No significant effect on the LTFP

#### STRATEGIC IMPLICATIONS

Nil

# **Strategic Community Plan/Corporate Business Plan:**

Ref	Objective	Strategy	Action
5.1	Ensure governance and administration systems, policies	Review policy categories and set ongoing	Review current Council and Management policies and
	and processes are current and	accountability for review	formalise update process and
	relevant	processes	timelines.

#### CONSULTATION

Not applicable

# **RISK ASSESSMENT**

The associated risk would be the failure to comply with Local Government Financial Regulations requiring monthly reporting of financial activity. Risk rating is considered Level 1 – Insignificant.

	Measures of Consequence							
Rating (Level)	Health	Financial Impact	Service Interruption	Compliance	Reputational	Property	Environment	
Insignificant (1)	Negligible injuries	Less than \$1,000	No material service interruption	No noticeable regulatory or statutory impact	Unsubstantiated, low impact, low profile or 'no news' item	Inconsequential or no damage.	Contained, reversible impact managed by on site response	

# **VOTING REQUIREMENTS**

Simple Majority

# COUNCIL RESOLUTION/STAFF RECOMMENDATION

MOVED: Cr. Batten SECONDED: Cr Davidson

That Council receives the financial management report supplied under separate cover for the months of September 2021 comprising the following:

Statement of Financial Activities with notes

Note 1 – Net Current Assets

Note 2 - Cash & Financial Assets

Note 3 - Receivables

Note 4 – Other Current Assets

Note 5 – Payables

Note 6 - Rate Revenue

Note 7 - Disposal of Assets

Note 8 - Capital Acquisitions

Note 9 – Borrowings

Note 10 – Lease Liabilities

Note 11 – Cash Reserves

Note 12 - Other Current Liabilities

Note 13 - Operating Grans and Contributions

Note 14 – Non Operating Grants and Contributions

Note 15 - Trust Funds

Note 16 - Explanation of Material Variances

# **Additional Information**

**Budget by Program** 

**Summary of Payments** 

Bank Reconciliation

**Credit Card Statement** 

Voting F7/A0 CARRIED

Minute Reference: 10/21-05

# 10.2.2 Budget Variation – External Contract Service - Gardening

PROPONENT:	Chief Executive Officer
SITE:	Shire of Chapman Valley
FILE REFERENCE:	306.00
PREVIOUS REFERENCE:	Nil
DATE:	20 October 2021
AUTHOR:	Dianne Raymond, Manager Finance & Corporate Services

#### **SUPPORTING DOCUMENTS:**

		Attached	Under
Ref	Title	to	Separate
		Report	Cover
N	il		

#### **DISCLOSURE OF INTEREST**

Nil

# **BACKGROUND**

Additional funds for two areas of operations have been highlighted for review in the first quarter of the financial year being external contractor for gardening services and Volunteer Bushfire Brigade Personal Protective Equipment (PPE).

Contract services across the whole of the shire has previously been a budget item yet 2021/2022 was redistributed. As part of the 2019/2020 annual budget process council resolved the following:

Council endorses the following items only from those submitted for further consideration to be included the Draft 2019/2020 Budget:

Item #	Elected Member	Location	Budget Item	Estimated Costs	Comments
1	Cr	Whole	Tourism budget ideas	\$5,000	
	Batten	of Shire	- Promotion of natural & cultural		
			assets. E.g. interpretational		
			and/or digital signage/info for		
			self-drive tours, alternative		
			routes and hot spots. Expansion		
			of tourist map to physical		
			locations. E.g. Moresby Ranges		
			geo info		
			- Collective CV advertising		
			through media promo		
			- These ideas are for the Shire to		
			play a role in tourism in		
			showcasing our natural assets		
			while local businesses focus on		
			their own products and built		
			assets. We have a lot of natural		
			assets to promote but no one		
			taking the role in showcasing.		

2	Cr	Vuna	Vuna Hall committee	\$2.500	
2	Cr Batten	Yuna	Yuna Hall committee recommendations (once adopted) E.g. Improve pathway to Yuna Park & BBQ from Hall, windbreak on park gazebo etc	\$2,500	
4	Cr Batten	Whole of Shire	Communication Strategy/Procedure implementation — e.g. based on Website expansion/update pending heat mapping analysis.	\$5,000	
5	Cr Batten	Whole of Shire	Delegated authority or small budget for building community capacity through sponsorship/scholarship opportunities, e.g. sponsoring local organisation reps to AICD NFP governance session @ \$50 pp. x 4.	\$1,000	This is to be allocated in accordance with CEO Delegated Authority 3005
6	Cr Batten	Yuna	YMCC coded lock box for key access noted through communication with CABY but not listed through building committee.	\$500	Кеу Вох
7 & 8 Combined	Cr Maluish	Whole of Shire	Contract service and materials budget to be used at the CEO discretion Gardener, Cleaner, Ranger, Maintenance, Mowing etc	\$50,000	Resources not to be allocated to a specific area of the Shire. Any increased resources to be used at the discretion of the CEO across the whole of the Shire on an as-needs basis
9	Cr Maluish	ВНРСС	Garden edging at BHP from building to BBQ Gazebo & BBQ Gazebo to Hit Up Wall along pathway to prevent silt from blowing over path & grassed areas; will also keep mulch inside the garden bed	Maintenance Budget Allocation (\$TBC)	
10	Cr Maluish	ВНР	To stop traffic driving over park install signage and power poles/barriers, vegetation.	\$ TBC	

This amount was reduced to \$30,000 in the 2020/2021 annual budget with only \$2,550 being allocated to contract gardening services and \$20,000 for contract cleaners.

During the annual budget process for 2021/2022 the cleaning component was allocated to individual building job numbers to show true costs across this area. This resulted in no budget allocated for external gardening services for 2021/2022.

Volunteer Bushfire Brigade Personal Protective Equipment has historically been purchased in small numbers from the Brigades Operating Expenses account and covered in the annual operating grant acquittal process under the Fire and Emergencies Services Act 1998.

#### COMMENT

Council's adopted budget at times will need variations made to reflect changes which occur after the budget has been formally adopted. The purpose of this report is to seek Council's endorsement firstly for an amendment to the original budget to allow for an amount of \$12,000 for an external contract service for gardening across the whole of the Shire to be used at the Chief Executive Officers discretion. Secondly an amendment to increase operating expenses for an amount of \$15,000 for purchase of Volunteer Bushfire Brigade PPE.

With changes in Work, Health and Safety there has been an increase in training and membership with safety awareness across the volunteer bushfire brigade participants. Following recent training at Yuna for Volunteer Bushfire Brigade members approximately 42 sets of PPE have been requested with quotes estimating a cost of approximately \$250.00 each set. Through the operating grants scheme the Chief Executive Officer has requested additional funds to cover this additional expense, yet no response received to date.

Currently there is a need for external contract services to cover the part time gardener position of eight (8) hours per week while the normal employee remains on personal leave potentially until January 2022. At the time of discussion at the 2021/2022 draft budget workshop there may have been some confusion as to the reallocation of these funds for future budgets. It is important the Shire considers having a budget option for unexpected works which may impact operations and due to their nature cannot be expected to be covered by employee overtime.

The Financial Assistance Grants for 2021/2022 have been finalised with an additional amount of \$135,627 to be received. Of this amount \$50,000 has been committed at the September 2021 Ordinary Council meeting for the new position of Occupational Health & Safety Compliance Officer (Minute Reference: 09/21-13) leaving a balance of \$85,627.

# STATUTORY ENVIRONMENT

In accordance with legislative requirements of the Local Government Act, 1995, Section 6.8(1)(b) Council is required to resolve by **Absolute Majority** to incur expenditure from its municipal fund for an additional purpose that is not identified in the Adopted Budget i.e.

Local Government Act (1995) – Section 6.8. - Expenditure from municipal fund not included in annual budget

- (1) A local government is not to incur expenditure from its municipal fund for an additional purpose except where the expenditure:
  - (a) is incurred in a financial year before the adoption of the annual budget by the local government; or
  - (b) is authorised in advance by resolution\*; or
  - (c) is authorised in advance by the mayor or president in an emergency.
- \* Absolute majority required.
- (1a) In subsection (1):

**additional purpose** means a purpose for which no expenditure estimate is included in the local government's annual budget.

(2) Where expenditure has been incurred by a local government —

(a) pursuant to subsection (1)(a), it is to be included in the annual budget for that financial year; and

(b) pursuant to subsection (1)(c), it is to be reported to the next ordinary meeting of the council.

#### POLICY/PROCEDURE IMPLICATIONS

Nil

#### **FINANCIAL IMPLICATIONS**

The Staff Recommendation is requesting the endorsement of expenditure to come from the increased revenue of Financial Assistance Grants so there will be no additional impost to the 2021/2022 Annual Budget.

#### Long Term Financial Plan (LTFP):

No significant effect on the LTFP

#### STRATEGIC IMPLICATIONS

# Strategic Community Plan/Corporate Business Plan:

Ref	Objective	Strategy	Action
5.3	Make informed decisions within resources and areas of responsibility	Council and Shire process formally incorporate integrated plans as references for decision making	Reference Strategic Community Plan, Corporate Business Plan, Asset Management Plan, Long Term Financial Plan and Workforce Plan regularly as part of decision-making process

#### CONSULTATION

Not applicable

#### **RISK ASSESSMENT**

The associated risk would be the failure to comply with Local Government Act 1995 and Local Government (Financial Management) Regulations

	Measures of Consequence									
Rating Health Financial Service Interruption Compliance Reputational Property Environr										
Insignificant (1)	Negligible injuries	Less than \$1,000	No material service interruption	No noticeable regulatory or statutory impact	Unsubstantiated, low impact, low profile or 'no news' item	Inconsequentia I or no damage.	Contained, reversible impact managed by on site response			

# **VOTING REQUIREMENTS**

**Absolute Majority** 

# COUNCIL RESOLUTION/STAFF RECOMMENDATION

#### MOVED: Cr. Davidson

That Council endorse the budget variation for

1. Additional operating expenditure of \$12,000 for external contract services for gardening across the whole of the Shire at the discretion of the Chief Executive Officer;

SECONDED: Cr Batten

- 2. Additional operating expenditure of \$15,000 for Volunteer Bushfire Brigade Personal Protective Equipment (PPE)
- 3. Recognise additional revenue of \$135,627 within the Financial Assistance Grant funding 2021/2022 allocation.

Voting F7/A0 CARRIED

Minute Reference: 10/21-06

# 10.3 Chief Executive Officer

10.3	AGENDA ITEMS
10.3.1	Draft Policy Proposal – Elected Members Superannuation
10.3.2	Bushfire Volunteers & Work Health Safety Legislation

# 10.3.1 Draft Policy Proposal - Elected Member Superannuation

PROPONENT:	Western Australian Local Government Association (WALGA)
SITE:	WA Local Governments
FILE REFERENCE:	401.00
PREVIOUS REFERENCE:	NA
DATE:	20 October 2021
AUTHOR:	Maurice Battilana, Chief Executive Officer

# **SUPPORTING DOCUMENTS:**

		Attached	Under
Ref	Title	to	Separate
		Report	Cover
10.3.1(a)	WALGA – Draft Superannuation for Elected Members Policy		✓
	Proposal		

#### **DISCLOSURE OF INTEREST**

An enquiry with WALGA on the issue of Elected Members having a direct financial interest in this matter resulted in the following response:

"WALGA acknowledges that the potential introduction of superannuation as a future benefit for Elected Members is a matter in which Elected Members will have a personal financial interest. Given Elected Members are being asked to consider a draft advocacy position only at this stage, I do not believe a declaration of Interest is required by Elected Members. If this issue is progressed and the State consider introducing legislative reform along the lines proposed in the advocacy position, then approval may be required from the Minister so that Elected Members may consider the draft legislation. WALGA will take appropriate steps in relation to an approval, should this be necessary in future."

Therefore, based on the advice above, there is no need for Elected Members to declare a financial interest in this matter at this stage.

# **BACKGROUND**

WALGA is seeking feedback on a draft policy proposal, as per the attached paper (see **Attachment 10.3.1(a)**), to advocate for Elected Members to be required to be paid superannuation.

The recommended advocacy approach is to propose the *Local Government Act 1995* be amended to facilitate the payment of superannuation to Elected Members in addition to fees and allowances.

This approach avoids the problems associated with the current arrangements around the need to withhold income tax and pay fringe benefits tax.

Feedback from the Local Government sector will inform a State Council agenda item, which will be considered at the November 2021 Zone meetings and the December 2021 meeting of State Council. Following a State Council decision, advocacy will be undertaken with the Minister for Local Government.

WALGA require feedback on the draft policy paper is required by Friday, 29 October 2021.

# COMMENT

Rather than repeat the content of the WALGA draft policy proposal paper I refer Council to **Attachment 10.3.1(a)** yet highlight the following aspects of this paper below:

# 1. Elected Members Being Workers (Page 4)

"Elected Members, <u>like all workers</u>, should be entitled to payment of superannuation. Payment of superannuation to Elected Members would address a historical anomaly that has seen Elected Members denied a benefit enjoyed by the broader workforce"

# **CEO Comment**

I am not sure Elected Members have ever been considered "Workers/Employees" so if this is now considered the case it would be a significant deviation of the roles and responsibilities of an Elected Member under the current Local Government Act and associated Regulations

# 2. Elected Members Remuneration (Page 4)

"It is crucial to the functioning of Local Government that Elected Members are appropriately remunerated for their time and contribution."

#### **CEO Comment**

Adequate and appropriate Elected Member remuneration is important, yet this is currently determined by the Salaries & Allowances Tribunal (SAT), which is significantly influenced by the State Government. Therefore, any suggestion the remuneration may be inadequate or should include superannuation entitlements perhaps should be a determination made by the SAT.

# 3. Greater Interest in becoming an Elected Members (Page 4)

".....it is hoped that payment of superannuation would lead to greater interest and more nominations to serve on Council from women and younger people, leading to greater representation on Councils by people from traditionally underrepresented demographics."

# **CEO Comment**

It is a long-bow to suggest a reason constituents do not nominate to be an Elected Member could be linked to the current situation of superannuation not being paid. I would suggest this is not an influencing factor at all.

# 4. Other Jurisdictions (Page 5)

"In New South Wales, following a state-led discussion paper and consultation process, amendments to the Local Government Act have been put forward that would enable Councils to resolve to pay superannuation contributions from July 2022.

This mirrors the approach in Queensland where, under the state's Local Government Act, Councils may resolve to pay superannuation contributions to Elected Members.

Elected Members in Victoria are paid a cash loading equivalent to the superannuation guarantee, but this is not required to be paid into a superannuation fund.

No superannuation is paid in Tasmania, South Australia or the Northern Territory."

# **CEO Comment**

There is obviously a variation of approaches across the nation regarding if/how Elected Members are paid superannuation. This is a matter Elected Members need to determine, not Staff.

# 5. Cost (Page 7)

# **CEO Comment**

Based on the Table provided on Page 7 the average per Elected Members in a Band 4 LGA, paying the Maximum fees and allowance, would be approximately \$1,270.

Using this average and multiplying it by the eight (8) the estimated the total cost to pay all Elected Members superannuation in the Shire of Chapman Valley would be approximately \$10,160.

# 6. WALGA Questions & Recommendation (Pages 6 & 7)

The questions being asked by WALGA (see Page 6) are:

Should Local Governments be enabled or required to pay superannuation to Elected Members?

Why is that approach preferred?

These questions need to be considered along with the Recommendation in the WALGA Paper i.e.

"WALGA recommends to the Minister for Local Government:

That the Local Government Act 1995 be amended to require Local Governments to pay Elected Members, into a nominated superannuation account, an amount equivalent to the superannuation guarantee determined with reference to fees and allowances paid to each Elected Member."

# **CEO Comment**

Though it is not up to Staff the determine a position on this matter it is felt the WALGA Paper Recommendation removes the other options, specifically the concept of it being an individual LGAs discretion to pay the superannuation or not, rather than this being legislated.

#### STATUTORY ENVIRONMENT

Local Government Act, 1995 and associated regulations.

#### POLICY/PROCEDURE IMPLICATIONS

No existing Policy affected as payments to Elected Members is reviewed annually as required by legislation and governed by the Salaries & Allowances Tribunal

# FINANCIAL IMPLICATIONS

Basic estimates (based on WALGA's calculation) indicate the costs to pay superannuation to Elected Members in the Shire of Chapman Valley would be in the vicinity of \$10,000 per annum. This will obviously increase as the Superannuation Guarantee Fund levels increase and Salaries & Allowance Tribunal determinations are made in future years.

# **Long Term Financial Plan (LTFP):**

No significant effect on the LTFP is envisaged.

#### STRATEGIC IMPLICATIONS

It is important Elected Members are adequately and appropriately remunerated for their services to the local government authority, yet I personally do not agree payment of superannuation is the solution to the current payment situation. This should be an issue addressed by the Salaries & Allowance Tribunal, without the current political influences.

# Strategic Community Plan/Corporate Business Plan:

Ref	Objective	Strategy	Action
5.1	Ensure governance and administration systems, policies and processes are current and relevant	Review policy categories and set ongoing accountability for review processes	Review current Council and Management policies and formalise update process and timelines.

#### **CONSULTATION**

As stated, feedback from the Local Government sector will inform the State Council agenda item, which will be considered at November 2021 Zone meetings and then the December 2021 meeting of State Council. Following a State Council decision, advocacy will be undertaken with the Minister for Local Government.

WALGA require feedback on the draft policy paper is required by Friday, 29 October 2021.

# RISK ASSESSMENT

Based on estimated cost only the risk is consider being *Minor* to *Moderate* i.e.

	Measures of Consequence							
Rating (Level)	Health	Financial Impact	Service Interruption	Compliance	Reputational	Property	Environment	
Minor (2)	First aid injuries	\$1,001 - \$10,000	Short term temporary interruption – backlog cleared < 1 day	Some temporary non compliances	Substantiated, low impact, low news item	Localised damage rectified by routine internal procedures	Contained, reversible impact managed by internal response	
Moderate (3)	Medical type injuries	\$10,001 - \$50,000	Medium term temporary interruption – backlog cleared by additional resources <1 week	Short term non- compliance but with significant regulatory requirements imposed	Substantiated, public embarrassment, moderate impact, moderate news profile	Localised damage requiring external resources to rectify	Contained, reversible impact managed by external agencies	

# **VOTING REQUIREMENTS**

Simple Majority

STAFF RECOMMENDATION (No Staff Recommendation Provided as this is considered an Elected Member issue)
Nil

#### **COUNCIL RESOLUTION**

# MOVED: Cr. Forth SECONDED: Cr Humphrey

Council provide the following response to the Western Australian Local Government Associations (WALGA) Draft Superannuation for Elected Members Policy Proposal:

# 1. WALGA Question -

"Should Local Governments be enabled or required to pay superannuation to Elected Members?"

Response: No

# 2. WALGA Staff Recommendation to State Council?

"That the Local Government Act 1995 be amended to require Local Governments to pay Elected Members, into a nominated superannuation account, an amount equivalent to the superannuation guarantee determined with reference to fees and allowances paid to each Elected Member."

Response: Do not support

Voting F7/A0 CARRIED

Minute Reference: 10/21-07

10.3.2	<b>Bushfire Volunteers</b>	& Work Health Safety	/ Legislation

PROPONENT:	Chief Executive Officer
SITE:	Shire Of Chapman Valley
FILE REFERENCE:	601.08
PREVIOUS REFERENCE:	NA
DATE:	20 October 2021
AUTHOR:	Maurice Battilana, Chief Executive Officer

#### SUPPORTING DOCUMENTS:

Ref	Title	Attached to Report	Under Separate Cover
10.3.2(a)	Chapman Valley Bushfire Brigades FCO & Elected Member Meeting Notes – 29 September 2021		✓
10.3.2(b)	Draft Brigade Membership Procedure		✓
10.3.2(c)	LGIS Newsletter - Keeping Bushfire Volunteers Safe & Well		✓
10.3.2(d)	Draft Volunteer Bushfire Brigade Member Training Management Procedure (EMP-002)		<b>√</b>
10.3.2(e)	DFES – Course Catalogue – Bushfire Centre of Excellence		✓

#### **DISCLOSURE OF INTEREST**

Nil

#### **BACKGROUND**

Council discussed the issue of possible effects the new Work Health Safety (WHS) legislation may have on volunteers in the community, specifically the Bushfire Fighting Volunteers. The Concept Forum also focussed on a possible Brigade Membership Procedure (see *Attachment 10.3.2(a)*).

It was agreed at the September 2021 Concept Forum to discuss the Draft Brigade Membership Procedure with the Chief Bush Fire Control Officer (CBFCO) and Brigade Fire Control Officers (FCO) for comments and then presented the Draft to an OCM for formal determination. This matter, along with the concerns on the possible effect of the WHS legislation, was discussed at a meeting with FCOs & Elected Members on the 29<sup>th</sup> September 2021, with a copy of the Meeting Notes provided at *Attachment 10.3.2(a)*.

#### **COMMENT**

Discussion at the Bushfire Brigades FCO & Elected Member Meeting on 29 September 2021 was predominantly on the possible effects the new Work Health Safety legislation may have on volunteers. The Draft Brigade Membership Procedure was presented with no issues or concerns raised. However, it would be fair to say there wasn't much focus on the content of the Draft Procedure.

The meeting was advised there will be a number of Policies and Procedures coming to the Brigades for comment in the near future (e.g. minimum initial training requirements, training refreshers, private vehicle standards, personal protective clothing & equipment standards, fire ground minimum communication standards, etc.).

The issues raised at the Meeting regarding the possible effects the new Work Health Safety legislation may have on volunteers is also presented to this meeting seeking Council direction on obtaining clarity and possibly some minor changes to the proposed WHS Regulations to ensure Elected Members and volunteers are protected. Also Shire Staff being afforded some form of professional indemnity insurance under the proposed Regulations. Some of the issued raised at the meeting include:

- Training is it "Once Trained Always Trained" or is there a need for refresher training courses to be conducted periodically.
- Are FCOs, Volunteers & Elected Members captured as liable entities as an "Other" under Section 29 of the WHS Act.
- What is considered a critical number of Brigade members for a Brigade to be viable (e.g. some Brigades in the Shire have only 3 or 8 members actually registered).
- Is it possible to merge Brigades in the Shire to minimise the expected administrative red tape expected to be imposed on the Brigades & Local Government Authorities (LGA) (e.g. could there simply be one Brigade across the whole Shire).
- Will the State provide resources to LGAs to put Community Emergency Service Managers (CESM)
  in place to those LGAs who currently do not have these positions to assist the LGAs & Brigades to
  comply?
- How is an LGA expected to monitor the standard of private landowner vehicles attending a fire? If
  an accident happens and the FCO and/or LGA is not aware of an untrained person or substandard
  vehicle being involved in the incident, is the FCO or LGA still responsible under the legislation.
- Can the legislation be amended to include the ability for the LGA to insure the Officer, Elected Members, Volunteers if they are achieving a minimum operational standard for volunteers, staff, contractors. It is our understanding the current legislation does not permit insurance to be taken out for this purpose.
- Will the State Government consider additional resources to be paid to LGAs via the Emergency Services Levy (ESL) to assist with bringing volunteer training, PPE, PPC, operational standards, etc. up to a satisfactory level or is this simply another example of legislation being imposed upon LGAs without any consideration of ramifications and additions resource and cost requirements placed on the Ratepayer?
- Has the State Government considered legislating the head of power for Bushfire Control from the LGA to Department of Fire & Emergency Services (DFES) if an LGA cannot meet a minimum standard or the LGA requests this transfer? This will remove the current patchwork situation across the State of LGAs being poor, average, or compliant?
- The chain of responsibility and liability when a fire moves from landowner to LGA Brigades to DFES remains ambiguous and needs clarity asap.

The issue of immediate training of Brigade Members in basic firefighting was also discussed at the meeting, with the Yuna Brigade FCO (Shaun Earl) working hard with members in the Yuna & other Brigades to establish and interest of approximately 100 people to attend this training course. The meeting also considered this as a good news story and requested specific parliamentarians and media be advised of the training, which was scheduled for Wednesday 6 October 2021, at Yuna.

At the request of the meeting an email was sent out to specific parliamentarians, inviting item to the training day where the volunteers could discuss with them their concerns with the proposed new WHS. Unfortunately DFES did not agree with the concept of such discussions with parliamentarians on same day as the training was to occur and, irrespective of all attempt to waylay their concerns, they then decided the training would not proceed if parliamentarians where in attendance and they would reduce the attendee numbers from a possible 100 to 20 participants if it was to proceed (parliamentarian free). This approach was extremely disappointing, specifically after all the efforts of the FCOs and Shire Staff in gathering significant interest in the training course.

A "Rural Fire Awareness" training day on the 6 October did occur with the DFES imposed maximum of 20 participants (yet 35 actually attended). Shire Staff continue to work with DFES to run additional training days until we have covered all volunteer training requirements in basic firefighting. Though it is not expected this training will recommence until after harvest and the Christmas/New Year period.

There is a need for Council to develop a Training Management Procedure to ensure a person has the relevant training and qualifications necessary to hold the position of a Volunteer Bushfire Brigade Member and

to ensure these skills qualifications are maintained by Volunteer Bushfire Brigade Members. At **Attachment 10.3.2(d)** is a DRAFT Volunteer Bushfire Brigade Member Training Management Procedure (EMP-002) which is presented for Council consideration and to present this to the CBFCO, DCBFCO and Brigade FCOs for comment prior to adoption.

The Draft Volunteer Bushfire Brigade Member Training Management Procedure (EMP-002) presented refers to:

"The Shire Chief Executive Officer will be guided by the Department of Fire & Emergency Service's bestpractice training requirements for a Volunteer Bushfire Brigade Member relevant to local governments of the size and nature of the Shire of Chaman Valley."

DFES has provided a copy of their latest *Bushfire Centre of Excellence Course Catalogue* (see *Attachment* **10.3.2(e)**). It will be based upon this Catalogue (and its variations into the future) LGAs will be expected to implement training requirements for new and existing Brigade Members and what the Shire CEO should refer to under the Draft Volunteer Bushfire Brigade Member Training Management Procedure.

#### STATUTORY IMPLICATIONS / REQUIREMENTS

- Work Heath Safety Act 2020;
- Work Health Safety Regulation (in Bill form only at this stage

#### **POLICY IMPLICATIONS**

Council's current Emergency Management Procedure EMP-005 provides guidelines and procedures for the appointment of Bush Fire Control Officers i.e.

MANAGEMENT PROCEDURE No.	EMP-005
MANAGEMENT PROCEDURE	FIRE CONTROL OFFICER APPOINTMENTS
RESPONSIBLE DIRECTORATE	ADMINISTRATION
RESPONSIBLE OFFICER	CHIEF EXECUTIVE OFFICER
PREVIOUS POLICY No.	3.90
RELEVANT DELEGATIONS	

# **OBJECTIVES:**

This Operational Procedure provides the eligibility criteria for a person to be appointed as a Bush Fire Control Officer with the following objectives:

- 1. To ensure that a person has the relevant qualifications necessary to hold the position of Bush Fire Control Officer (BFCO); and
- 2. To ensure that these qualifications are maintained by the appointed Bush Fire Control Officer (BFCO).

# MANAGEMENT PROCEDURE STATEMENT/S:

- 1. To be eligible for appointment as a Bush Fire Control Officer, a person must have completed the Bush Fire Control Officer Training Program not more than ten (10) years prior to appointment.
- 2. Notwithstanding Item 1 above, a person will be eligible for appointment as a Bush Fire Control Office if they complete the Bush Fire Control Officer Training within six (6) months of appointment.
- 3. For a person to continue as a Bush Fire Control Officer, they must complete the Bush Fire Control Officer's Course or a refresher course at intervals of no more than every ten (10) years.
- 4. Nominations from Brigades shall be submitted to a Bush Fire Brigades Group Management Advisory Committee for recommendation to Council by 1 October, where applicable.
- 5. An appointment shall be for a period of one (1) year, unless revoked by Council. Bush Fire Control
- 6. Officers will be eligible for reappointment unless their appointment was revoked by Council.

It is anticipated Management Procedure EMP-005 will need to be amended and new policies and procedures introduced to reflect the expected number of guidelines and best practice process linked to the new legislation. In particular the current Clause 3 which states the refresher period of 10 years may need to be amended i.e.

"For a person to continue as a Bush Fire Control Officer, they must complete the Bush Fire Control Officer's Course or a refresher course at intervals of <u>no more than every ten (10) years."</u>

Any new policy or procedure will need to be presented to Bushfire Brigades for comment. However, it will a requirement of the LGA to ensure the appropriate polices and procedure are put in place, communicated to the brigade volunteers and monitored to ensure compliance. This will require additional resources of the LGA and may be something the newly endorsed Occupational Health & Safety Compliance Officer, being share with the Shire of Northampton, could have included into their roles and responsibilities. Another option is to investigate the introduction of Community Emergency Service Manager (CESM) shared with a number of other LGAs to focus just on bushfire fighting compliance. The CESM program has been in place for a number of years with DFES and the LGAs sharing the costs of this position. The Shire of Chapman Valley has not been part of a CESM program to date.

#### FINANCIAL IMPLICATIONS

It is anticipated there will be a resource and cost imposition placed upon the Shire to introduce, communicate and monitor volunteer bushfire fighting practices across the Shire to bring these up to a standard set by others (e.g. DFES, LGIS). The actual costs have not been determined, yet some indicative costs developed by the City of Greater Geraldton has this as possibly being quite significant.

# • Long Term Financial Plan (LTFP):

Additional operational cost and resources will have an effect on Council Long Term Financial Plan.

# STRATEGIC IMPLICATIONS

Having an ongoing structured arrangement for bushfire control and prevention is essential.

# • Strategic Community Plan/Corporate Business Plan:

Ref	Objective	Strategy	Action
5.1	Ensure governance and administration systems, policies and processes are current and relevant	Review policy categories and set ongoing accountability for review processes	Review current Council and Management policies and formalise update process and timelines.

#### **CONSULTATION**

The CBFCO, DCBFCO and Brigade FCOs have been, and will continue to be, consulted with all changes being proposed to improve compliance of Volunteer Bushfire Brigade Members under the new Work Health Safety legislation.

# **RISK ASSESSMENT**

As previously reported, it is difficult to determine the risk of the Work Health Safety legislation. However, there is significant (currently uninsurable) risk on the LGA staff under the legislation. Therefore the risk could range anywhere between *Minor* and *Catastrophic* depending on where this risk sits.

Measure	s of Conse	quence					
Rating (Level)	Health	Financial Impact	Service Interruption	Compliance	Reputational	Property	Environment
Insignificant (1)	Negligible injuries	Less than \$1,000	No material service interruption	No noticeable regulatory or statutory impact	Unsubstantiated , low impact, low profile or 'no news' item	Inconsequential or no damage.	Contained, reversible impact managed by on site response
Minor (2)	First aid injuries	\$1,001 - \$10,000	Short term temporary interruption – backlog cleared < 1 day	Some temporary non compliances	Substantiated, low impact, low news item	Localised damage rectified by routine internal procedures	Contained, reversible impact managed by internal response
Moderate (3)	Medical type injuries	\$10,001 - \$50,000	Medium term temporary interruption – backlog cleared by additional resources <1 week	Short term non- compliance but with significant regulatory requirements imposed	Substantiated, public embarrassment, moderate impact, moderate news profile	Localised damage requiring external resources to rectify	Contained, reversible impact managed by external agencies
Major (4)	Lost time injury	\$50,001 - \$150,000	Prolonged interruption of services – additional resources; performance affected < 1 month	Non-compliance results in termination of services or imposed penalties	Substantiated, public embarrassment, high impact, high news profile, third party actions	Significant damage requiring internal & external resources to rectify	Uncontained, reversible impact managed by a coordinated response from external agencies
Catastrophic (5)	Fatality, permanent disability	More than \$150,000	Indeterminate prolonged interruption of services – nonperformance > 1 month	Non-compliance results in litigation, criminal charges or significant damages or penalties	Substantiated, public embarrassment, very high multiple impacts, high widespread multiple news profile, third party actions	Extensive damage requiring prolonged period of restitution Complete loss of plant, equipment & building	Uncontained, irreversible impact

#### **VOTING REQUIREMENTS**

Simple Majority

MOVED: Cr. Royce SECONDED: Cr Batten

COUNCIL RESOLUTION

**Council suspend Standing Orders** 

Voting F7/A0 CARRIED

Minute Reference: 10/21-08

10:17am - Cr Batten left chambers.

10.18 am - Cr Batten re-entered the chambers.

Discussion was undertaken on the item.

MOVED: Cr Batten SECONDED: Cr Humphrey

**COUNCIL RESOLUTION** 

Council reinstate Standing Orders.

Voting F7/A0 CARRIED

Minute Reference: 10/21-09

MOVED: Cr. Royce SECONDED: Cr Batten

# **COUNCIL RESOLUTION/STAFF RECOMMENDATION 1**

Council request legal opinion and/or comment from the Western Australian Location Government Association, Local Government Insurance Scheme, the Department of Fire and Emergency Services, Minister for Emergency Services and local parliamentarians of the following items regarding the new Work Health Safety legislation's relevance to Volunteers Bushfire Brigade Members, Local Government Elected Members and Staff:

- 1. Volunteers Bushfire Brigade Members Training is it "Once Trained Always Trained" or is there a need for refresher training courses to be conducted periodically?
- 2. Are Fire Control Officers & Elected Members captured as liable entities as an "Other" under Section 29 of the Work Health Safety legislation?

- 3. What is considered a critical number of Brigade members for a Brigade to be viable (e.g. some Brigades in the Shire of Chapman Valley have fewer than eight (8) members actually registered).
- 4. Is it possible to merge Brigades in the Shire to minimise the administrative red tape expected to be imposed on the Brigades & Local Government Authorities (LGA) (e.g. could there simply be one Brigade across the whole Shire).
- 5. Will the State Government provide resources to LGAs to put Community Emergency Service Managers (CESM) in place to those LGAs who currently do not have these positions to assist the LGAs & Brigades to comply?
- 6. How is an LGA expected to monitor the standard of private landowner vehicles and training standards of non-people attending a fire? If an accident happens and the FCO and/or LGA is not aware of an untrained person or substandard vehicle being involved in the incident, is the FCO or LGA still responsible under the legislation.
- 7. Can the legislation be amended to include the ability for the LGA to insure the Officer, Elected Members, Volunteers if they are achieving a minimum operational standard for volunteers, staff, contractors. It is the Shire's understanding the current legislation does not permit insurance to be taken out for this purpose.
- 8. Will the State Government consider additional resources to be paid to LGAs via the Emergency Services Levy (ESL) to assist with bringing volunteer training, PPE, PPC, operational standards, etc. up to a satisfactory level or is this simply another example of legislation being imposed upon LGAs without any consideration of ramifications and additional resource and cost requirements placed upon the Ratepayer?
- 9. Has the State Government considered legislating the transfer of the head of power for Bushfire Control from the LGA to Department of Fire & Emergency Services (DFES) if an LGA cannot meet a minimum standard or the LGA requests this transfer? This will remove the current patchwork situation across the State of LGAs being poor, average, or compliant?
- 10. The chain of responsibility and liability when a fire moves from landowner to LGA Brigades to DFES remains ambiguous and needs clarity asap.
- 11. Will WALGA, LGIS, DFES and/or the State Government assist small LGAs with developing relevant policies and procedures to introduce best-practice and improve compliance with the Work Health Safety legislation for volunteers and LGA Elected Members and Officers

# COUNCIL RESOLUTION/STAFF RECOMMENDATION 2

Council endorse the Draft Volunteer Bushfire Brigade Member Training Management Procedure (EMP-002) as presented and for this Procedure to be provided to the Chief Bushfire Control Officer, Deputy Chief Bushfire Control Officer and all Brigade Fire Control Officers for comment and feedback.

If there is acceptance of the Draft Management Procedure by the Chief Bushfire Control Officer, Deputy Chief Bushfire Control Officer and all Brigade Fire Control Officers without change then this Procedure be introduced. However, if there is any suggested amendments to the Draft these are to be presented to Council for further consideration prior to the Procedure being introduced and implemented.

Voting F7/A0 CARRIED

Minute Reference: 10/21-10

10:56am - Meeting was reconvened.

10:56am - Amanda Bourne (NACC) entered the Chambers.

# Presentation - Amanda Bourne (NACC) - Regional Drought Resilience Program

Amanda Bourne gave a presentation to Council on the Regional Drought Resilience Program and Council were involved in discussion on the Program, providing comment and feedback to Amanda.

- 11:31am Amanda Bourne (NACC) left the Chambers
- 11:32am Rebecca Davidson (MWDC) entered the Chambers.
- 11:33am Cr Forth declared a Financial Interest in the Midwest Hydrogen Hub Bid, requested permission from Council to return to Chambers to participate in the presentation then vacated the Chambers.

#### **COUNCIL RESOLUTION**

MOVED: Cr Batten SECONDED: Cr Davidson

Council approve Cr Forth's request to return to the Chambers to participate in the MWDC Midwest Hydrogen Hub Bid presentation.

Voting F7/A0 CARRIED

Minute Reference: 10/21-11

11:36am – Cr Forth returned to the Chambers.

# Presentation - Midwest Hydrogen Hub Bid

Rebecca Davidson gave a presentation to Council on the proposed Midwest Hydrogen Hub Bid.

12:01pm - Rebecca Davidson left the Chambers.

# 11.0 ELECTED MEMBERS MOTIONS OF WHICH PREVIOUS NOTICE HAS BEEN GIVEN

Nil

# 12.0 NEW BUSINESS OF AN URGENT NATURE INTRODUCED BY DECISION OF THE MEETING

MOVED: Cr Forth SECONDED: Cr Batten

**COUNCIL RESOLUTION** 

Council agree to deal with the following late item presented:

- 1. Elected Member Training/Seminar Attendances.
- 2. Mid West Drought Resilience Planning Group & Steering Committee Representatives.
- 3. Mid West Development Commission's request for letter of support to the Mid West Hydrogen Hib Bid.

Voting F7/A0 CARRIED

Minute Reference: 10/21-12

# 12.1 Elected Members Training

MOVED: Cr Batten SECONDED: Cr Eliott-Lockhart

#### **COUNCIL RESOLUTION**

Council endorse any elected member who wants to attend the WALGA Training Seminar on 12/11/21 and/or the training seminars which could be held in the Midwest in accordance with CP-006.

Voting F7/A0 CARRIED

Minute Reference: 10/21-13

# 12.2 Mid-West Drought Resilience Planning Group & Steering Committee Representatives

MOVED: Cr Batten SECONDED: Cr Davidson

# **COUNCIL RESOLUTION**

#### Council endorse:

- M Battilana as the Midwest Drought Resilience Steering Committee representative.
- Councillor Royce as the Midwest Drought Resilience Working Group representative.

Voting F7/A0
CARRIED

Minute Reference: 10/21-14

12:18pm - Cr Forth & Cr Royce declared a Financial Interest and left the chambers

# 12.3 Midwest Hydrogen Hub Bid – Letter of Support

MOVED: Cr Humphrey SECONDED: Cr Batten

#### **COUNCIL RESOLUTION**

Council delegate authority to the Chief Executive Officer to provide a letter of support to the Midwest Development Commission for the Midwest Hydrogen Hub Bid.

Minute Reference: 10/21-15

12:25pm - Cr Forth & Cr Royce re-entered the chambers

# 13.0 DELEGATES REPORTS

Member	Reports
Cr Batten	Regional Drought Resilience Working Group; Moresby Range Management Plan
Cr Eliott-Lockhart	CVAS Community Growth Funds Infrastructure Grant acquittal
Cr Forth	CVAS function; TC Seroja CGG community event held by CGG; CV Bushfire AG meeting
Cr Humphrey	WALGA Conference
Cr Royce	CV Bushfire AG meeting
Cr Warr	WALGA Conference

# 14.0 ANNOUNCEMENTS BY PRESIDING MEMBER WITHOUT DISCUSSION

Nil

1:02pm - Meeting was adjourned

1:28pm - Meeting was reconvened

1:28pm - Esky Kelly, Manager Works & Services entered the Chambers

# 15.0 MATTERS FOR WHICH MEETING TO BE CLOSED TO MEMBERS OF THE PUBLIC

MOVED: Cr. Batten SECONDED: Cr Davidson

#### **COUNCIL RESOLUTION**

Council close the meeting to the public for Agenda Items 15.1 and 15.2 in accordance with the Local Government Act, 1995 due to a contract(s) being entered into, or which may be entered into, by the local government as per Section 5.23(2)(c) and a matter affecting an employee or employees as per Section 5.23(2)(a) which relate to matters to be discussed at the meeting.

Voting F7/A0 CARRIED

Minute Reference: 10/21-16

1:28 - Meeting Closed to Public.

1:28pm - Cr Warr declared a Financial Interest in Item 15.1 and left the Chambers.

Cr Forth, Deputy President, presided over the meeting during Cr Warr's absence.

# 15.1 Grader Supply Tender

MOVED: Cr. Humphrey SECONDED: Cr Eliott-Lockhart

**COUNCIL RESOLUTION** 

Council suspend Standing Orders.

Voting F6/A0

**CARRIED** 

Minute Reference: 10/21-17

The Item was discussed.

MOVED: Cr. Batten SECONDED: Cr Davidson

**COUNCIL RESOLUTION** 

Council reinstate Standing Orders.

Voting F6/A0

**CARRIED** 

Minute Reference: 10/21-18

MOVED: Cr Royce SECONDED: Batten

**COUNCIL RESOLUTION /STAFF RECOMMENDATION** 

Council:

- 1. Awards Tender 5-21/22 to Westrac Pty Ltd for the supply of one (1) CAT 150 L3 Articulated Motor Grader without trade of existing item of plant as follows:
  - Purchase Price (with Trade) \$ 466,013.64 (GST Exclusive)
- 2. Accept the tenders for the outright purchase of the trade item of plant (140HNA Caterpillar Articulated Motor Grader (CV338)) to Evary Pty Ltd (AJ & SE Thurkle Trading as Thurkle Dozing) for the amount of \$115,000 GST Exclusive.

Voting F6/A0 CARRIED

Minute Reference: 10/21-19

1:43pm - Cr Warr re-enter the Chambers

1:44pm - Simon Lancaster; Dianne Raymond & Esky Kelly left the Chambers

# 15.2 CEO Recruitment

1:46pm - Sylvana Caranna, LOGO Appointments commenced participation in the meeting via telephone.

MOVED: Cr. Forth SECONDED: Cr Batten

#### COUNCIL RESOLUTION/CEO RECRUITMENT PANEL RECOMMENDATION

To propose to Council that the preferred applicant for the CEO position at Shire of Chapman Valley be applicant (B) Jameon Criddle.

- 1. That Council endorse Jameon Criddle for the position of CEO at the Shire of Chapman Valley on a date to be confirmed in January/February 2022.
- 2. That Council endorse and affix the Common Seal to the attached employment contract that was negotiated on a without prejudice basis subject to Council endorsement for a total remuneration package of \$185,000 per annum as outlined in Schedule 2 of the contract.
- 3. Council acknowledge that housing allowance and motor vehicle does not form part of the total remuneration package in line with the SAT Determination 2021 Parts 3,4 & 5.
- 4. Endorse in line with the budget the housing allowance of \$15,000 per annum and \$21,991 for provision of a motor vehicle as per contract schedule 2.
- 6. Council endorse the relocation expenses to a maximum of \$10,000 with provision quotes and or receipts.

Voting F7/A0 CARRIED

Minute Reference: 10/21-20

2:09pm - Sylvana Caranna, LOGO Appointments disconnected from the telephone link to the meeting

#### 16.0 CLOSURE

The President thanked Elected Members and Staff for their contributions and closed the meeting at 2:10pm.



# SOURCE DOCUMENTATION

# 2.15. Filling office of deputy mayor or deputy president

The deputy mayor or deputy president is to be elected by the council under Schedule 2.3, Division 2.

#### 2.29. Declaration

- (1) A person elected as an elector mayor or president or as a councillor has to make a declaration in the prescribed form before acting in the office.
- (2) A person elected by the council as mayor, president, deputy mayor or deputy president has to make a declaration in the prescribed form before acting in the office.
- (3) A declaration required by this section is to be taken or made before a prescribed person.
- (4) A person who acts in an office contrary to this section commits an offence. Penalty: \$5 000 or imprisonment for one year.

# 2.32. How extraordinary vacancies occur in offices elected by electors

The office of a member of a council as an elector mayor or president or as a councillor becomes vacant if the member —

c) does not make the declaration required by section 2.29(1) within 2 months after being declared elected to the office;

# 5.12. Presiding members and deputies, election of

- (1) The members of a committee are to elect a presiding member from amongst themselves in accordance with Schedule 2.3. Division 1 as if the references in that Schedule
  - (a) to "office" were references to "office of presiding member"; and
  - (b) to "council" were references to "committee"; and
  - (c) to "councillors" were references to "committee members".
- (2) The members of a committee may elect a deputy presiding member from amongst themselves but any such election is to be in accordance with Schedule 2.3, Division 2 as if the references in that Schedule
  - (a) to "office" were references to "office of deputy presiding member"; and
  - (b) to "council" were references to "committee"; and
  - (c) to "councillors" were references to "committee members"; and
  - (d) to "mayor or president" were references to "presiding member".

# Schedule 2.3 — When and how mayors, presidents, deputy mayors and deputy presidents are elected by the council

[Sections 2.11(1)(b) and 2.15]

#### Division 1 — Mayors and presidents

#### 1. Terms used

In this Division —

*extraordinary vacancy* means a vacancy that occurs under section 2.34(1); *office* means the office of councillor mayor or president.

#### 2. When council elects mayor or president

- (1) The office is to be filled as the first matter dealt with
  - (a) at the first meeting of the council after an inaugural election or a section 4.13 or 4.14 election or after an ordinary elections day; and
  - (b) at the first meeting of the council after an extraordinary vacancy occurs in the office.
- (2) If the first ordinary meeting of the council is more than 3 weeks after an extraordinary vacancy occurs in the office, a special meeting of the council is to be held within that period for the purpose of filling the office.

#### 3. CEO to preside

The CEO is to preside at the meeting until the office is filled.

#### 4. How mayor or president is elected

- (1) The council is to elect a councillor to fill the office.
- (2) The election is to be conducted by the CEO in accordance with the procedure prescribed.
- (3) Nominations for the office are to be given to the CEO in writing before the meeting or during the meeting before the close of nominations.
- (3a) Nominations close at the meeting at a time announced by the CEO, which is to be a sufficient time after the announcement by the CEO that nominations are about to close to allow for any nominations made to be dealt with.
  - (4) If a councillor is nominated by another councillor the CEO is not to accept the nomination unless the nominee has advised the CEO, orally or in writing, that he or she is willing to be nominated for the office.
  - (5) The councillors are to vote on the matter by secret ballot as if they were electors voting at an election.
- (6) Subject to clause 5(1), the votes cast under subclause (5) are to be counted, and the successful candidate determined, in accordance with Schedule 4.1 (which deals with determining the result of an election) as if those votes were votes cast at an election.
- (7) As soon as is practicable after the result of the election is known, the CEO is to declare and give notice of the result in accordance with regulations, if any.

  [Clause 4 amended: No. 49 of 2004 s. 69(2)-(5); No. 66 of 2006 s. 14.]

#### 5. Votes may be cast a second time

- (1) If when the votes cast under clause 4(5) are counted there is an equality of votes between 2 or more candidates who are the only candidates in, or remaining in, the count, the count is to be discontinued and the meeting is to be adjourned for not more than 7 days.
- (2) Any nomination for the office may be withdrawn, and further nominations may be made, before or when the meeting resumes.
- (3) When the meeting resumes the councillors are to vote again on the matter by secret ballot as if they were electors voting at an election.
- (4) The votes cast under subclause (3) are to be counted, and the successful candidate determined, in accordance with Schedule 4.1 as if those votes were votes cast at an election.



#### 6. Terms used

In this Division —

*extraordinary vacancy* means a vacancy that occurs under section 2.34(1); *office* means the office of deputy mayor or deputy president.

#### 7. When council elects deputy mayor or deputy president

- (1) If the local government has an elector mayor or president the office of deputy mayor or deputy president is to be filled as the first matter dealt with
  - (a) at the first meeting of the council after an inaugural election or a section 4.13 or 4.14 election or after an ordinary elections day; and
  - (b) at the first meeting of the council after an extraordinary vacancy occurs in the office.
- (2) If the local government has a councillor mayor or president the office of deputy mayor or deputy president is to be filled
  - (a) as the next matter dealt with after the mayor or president is elected at the first meeting of the council after an inaugural election or a section 4.13 or 4.14 election or after an ordinary elections day; and
  - (b) subject to subclause (3), as the first matter dealt with at the first meeting of the council after an extraordinary vacancy occurs in the office.
- (3) If at a meeting referred to in clause 2(1)(b) the deputy mayor or deputy president is elected to be the mayor or president, the resulting extraordinary vacancy in the office is to be filled as the next matter dealt with at the same meeting.

#### 8. How deputy mayor or deputy president is elected

- (1) The council is to elect a councillor (other than the mayor or president) to fill the office.
- (2) The election is to be conducted in accordance with the procedure prescribed by the mayor or president, or if he or she is not present, by the CEO.
- (3) Nominations for the office are to be given to the person conducting the election in writing before the meeting or during the meeting before the close of nominations.
- (3a) Nominations close at the meeting at a time announced by the person conducting the election, which is to be a sufficient time after the announcement by that person that nominations are about to close to allow for any nominations made to be dealt with.
- (4) If a councillor is nominated by another councillor the person conducting the election is not to accept the nomination unless the nominee has advised the person conducting the election, orally or in writing, that he or she is willing to be nominated for the office.
- (5) The council members are to vote on the matter by secret ballot as if they were electors voting at an election.
- (6) Subject to clause 9(1) the votes cast under subclause (5) are to be counted, and the successful candidate determined, in accordance with Schedule 4.1 as if those votes were votes cast at an election.
- (7) As soon as is practicable after the result of the election is known, the person conducting the election is to declare and give notice of the result in accordance with regulations, if any. [Clause 8 amended: No. 64 of 1998 s. 54(2)-(4); No. 49 of 2004 s. 69(6)-(9).]

#### 9. Votes may be cast a second time

- (1) If, when the votes cast under clause 8(5) are counted, there is an equality of votes between 2 or more candidates who are the only candidates in, or remaining in, the count, the count is to be discontinued and, not more than 7 days later, a special meeting of the council is to be held.
- (2) Any nomination for the office may be withdrawn, and further nominations may be made, before or when the special meeting is held.
- (3) When the special meeting is held the council members are to vote again on the matter by secret ballot as if they were voting at an election.
- (4) The votes cast under subclause (3) are to be counted, and the successful candidate determined, under Schedule 4.1 as if those votes were votes cast at an election. [Clause 9 amended: No. 49 of 2004 s. 69(10).]

#### Division 3 — Validity of elections

#### 10. Term used: election

In this Division —

election means an election under this Schedule.

[Clause 10 inserted: No. 49 of 2004 s. 69(11).]

#### 11. Complaints about validity of election

- (1) A councillor who is dissatisfied with the result of an election or with the way in which an election was conducted may make an invalidity complaint.
- (2) An *invalidity complaint* is a complaint that an election is invalid, or that another person should be declared elected.

[Clause 11 inserted: No. 49 of 2004 s. 69(11).]

#### 12. Complaints to go to Court of Disputed Returns

- (1) An invalidity complaint is to be made to a Court of Disputed Returns, constituted by a magistrate, but can only be made within 28 days after notice is given of the result of the election.
- (2) Regulations made under section 4.81(2) apply in respect of an invalidity complaint made under this Division in so far as they are capable of being so applied.
- (3) If the court declares the election to have been invalid
  - (a) the election is null and void; and
  - (b) any office filled at the election is vacant; and
  - (c) the court is to fix a day for holding any poll needed for a fresh election; and
  - (d) the CEO is to prepare for, conduct and ascertain and declare the result of the fresh election.
- (4) If the court declares that a person (*candidate A*) ought to have been elected to an office in place of another person (*candidate B*)
  - (a) candidate B is not to act in that office; and
  - (b) candidate A is to be regarded as having been elected; and
  - (c) notice of candidate A's election is to be published in accordance with regulations.

[Clause 12 inserted: No. 49 of 2004 s. 69(11).]

#### 13. No appeal

There is no appeal from a decision of a Court of Disputed Returns.

[Clause 13 inserted: No. 49 of 2004 s. 69(11).]

#### 14. Certain defects do not affect election

An election is not invalid because of —

- (a) a failure to do something in connection with the election within the time, or for the period or before the date allowed or required under this Act, so long as the failure does not affect the result of the election; or
- (b) a formal omission, irregularity or defect in a document, declaration, publication or other thing that a person has made, issued or done in good faith.

[Clause 14 inserted: No. 49 of 2004 s. 69(11).]

#### 15. Regulations about retention and availability of electoral papers

Regulations made under section 4.84 apply in respect of elections in so far as they are capable of being so applied.

[Clause 15 inserted: No. 49 of 2004 s. 69(11).]

	Purpose/Delegations	Current Representatives	New Representatives
	Council Committees - Council Members Onl		on 5.9(2)(a)
		ED FOR COMMITTEE APPOINTMENTS)	
		Council Representatives)	I
Building & Disability Services Committee	Purpose: Will meet at least annually to inspect all Shire Buildings/Properties and then subsequently to:  Review preliminary costings for proposed works for consideration in draft Council Budget.  Review the Capital & Building Works Program.  Disability Access & Inclusion Plan; and  Any other building/property items referred to the	<ul> <li>5 x Councillors</li> <li>Cr Farrell</li> <li>Cr Humphrey</li> <li>Cr Batten</li> <li>Cr Forth</li> </ul>	5 x Councillors   Observers:
	Committee by Council.  Delegation – Nil	~ CEO ~ Building Surveyor	~ CEO ~ Building Surveyor
Finance Audit & Risk Management Committee	Purpose: To provide a review of Council's ongoing financial situation, provide a forum for ongoing review of strategic management plan for Council operations and discuss the Audit System.  Delegation – Nil	4 x Councillors/1 x External Member  Cr Farrell Cr Forth Cr Davidson Cr Warr Grant Middleton CPA (External, Independent Member)  Observers: CEO Manager Finance & Corporate Services	4 x Councillors/1 x External Member  Grant Middleton CPA (External, Independent Member)  Observers: CEO Manager Finance & Corporate Services

Road	Pu	rpose: Undertake an annual review the following:	All Councillors	All	Councillors
Infrastructure	~	Road Works Program.			
Committee	~	Road Hierarchy.	Observers:	Ob	oservers:
	~	Heavy Haulage Vehicle Permit Roads; and	~ CEO	~	CEO
	~	Any other works infrastructure item referred to the	~ Manager Works & Services	~	Manager Works & Services
		Committee by Council.	~ Deputy CEO	~	Deputy CEO
	~	Review the plant replacement program	~ Works Leading Hand	~	Works Leading Hand
	De	legation – Nil			

Council endorse the following representatives on internal Working/Advisory/Steering Groups and external organisations:

	Representation on Internal Groups - Working, Advisory, Steering, etc. (SIMPLE MAJORITY REQUIRED) (Numbers not legislated)							
Bush Fire Brigades Group Management Advisory Committee	Purpose: Meet at least annually to:  ~ Elect Office Bearers. ~ Review previous year fire season. ~ Review the Shire's Fire Notice. ~ Liaise with external organisations (e.g. DFES, DBCA); ~ Review the DFES Capital & Operational Grants. ~ Any other bush fire related items referred to the Committee by Council.  Delegation – Nil	President (Presiding Member) and 2 x Councillor  Cr Farrell (President)  Cr Royce  Cr Humphrey  CBFCO  DCBFCO  All Brigade FCOs  Chief Executive Officer  Senior Ranger  Observers  1 x DFES Rep.  1 x DBCA Rep.	President (Presiding Member) and 2 x Councillor  (President)  Cr  CBFCO  CBFCO  All Brigade FCOs  Chief Executive Officer  Senior Ranger  Observers  1 x DFES Rep.					
Batavia Local Emergency Management Committee (BLEMC)	Purpose: Meet as required in accordance with legislation and Council endorsed Local Emergency Management Arrangements (LEMA) to:  ~ Review the LEMA & Recovery Plan.  ~ Implement Emergency Exercises as required.  ~ Any other emergency management related items referred to the Committee by Council.  (Note: The BLEMC Chairperson is rotated amongst the three LGAs involved. Shire of Chapman Valley will take on the Chair in October 2019.  Appointment is recommended as being an Elected Member, yet is not legislated to be so)	2 x Councillor & Staff Member  Cr Humphrey (BLEMC Chair) Cr Davidson Chief Executive Officer;	2 x Councillor & Staff Member  Cr Cr Chief Executive Officer;					

	Delegation – Nil		
Landcare & Environmental Advisory Group	Purpose: To apply for grant funding from third party sources to finance appropriate projects within the Shire of Chapman Valley:  a) Delegate authority to the Chief Executive Officer to endorse grant applications/projects if funding resources are available within the Council's adopted budget.  b) If funding resources are not available within the adopted Council Budget for specific grant applications/projects, present the application to Council for endorsement, if possible, prior to the closure dates for the grant funding programs. Otherwise retrospective Council endorsement to commit funding resources will be required.  All applications submitted, which require Council endorsement for additional funding resources, will be subject Council endorsement (i.e. the Committee does not have delegated authority to commit Council funding resources).  c) Provide advice and assistance to the Chief Executive Officer and Shire staff in the managing of the Landcare Grant funds.  d) Provide recommendations to Council on any Landcare Contracts and Consultancy agreements.  e) Provide a Draft Annual Budget for Landcare to Council for consideration as part of the Annual Budget process.	2 x Councillors	2 x Councillors  Cr Farrell Cr Batten  Observers Chief Executive Officer Deputy CEO NACC Rep.

Community Growth Fund Advisory Group	Purpose: Evaluate application received for funding under the Shire of Chapman Valley Community Growth Fund program in accordance with guideline, policies and procedures set by Council and make recommendations to Council to allocate funds  Delegation – Nil	President (Presiding Member) & 3 x Councillors (Members)  Cr Farrell (President)  Cr Warr  Cr Davidson  Chief Executive Officer  Manager Finance & Corp Svc  Community Development Officer	President (Presiding Member) & 3 x Councillors (Members)	
Tourism & Events Advisory Group	Purpose: Will meet on an 'as needs' basis only to:  ~ Evaluate annual Australia Day Award Nominations and submitting these to Council in readiness for presenting the awards at the Shire's annual Australia Day Function.  ~ Assist with coordinating the annual Australia Day function(s);  ~ Discuss all other item(s) in the areas of tourism and events.  ~ Liaise with external organisations  Delegation – Nil	3 x Councillors  Cr Batten Cr Warr  Cr Forth  CEO Deputy CEO Comm. Development Officer 2 x Community Representatives for Australia Day award nominations (recommend past winner as one rep.)		
Coronation Beach Masterplan Steering Group	Purpose: To review the Coronation Beach Masterplan.  Delegation – Nil	1x Councillor  Cr Forth (Chairperson)  DCEO  Department of Sport & Recreations  Neighbouring Landowners  Community / User Group Representatives	1x Councillor  Cr (Chairperson)  DCEO  Department of Sport & Recreations  Neighbouring Landowners  Community / User Group Representatives	
	Representatives on E	xternal Organisations		

		RITY REQUIRED) e-determined)	
Northern Country Zone (WALGA)	Purpose: As determined by lead agency/organisation.  Delegation – Nil  Note: NCZ request for nominations as President, Deputy President & State Council Delegates. (See Attachment 2.3(d))	Cr Farrell     Cr Warr  Note: NCZ request for nominations as President, Deputy President & State Council Delegates.      Cr Farrell     Cr Warr      Chief Executive Officer     (To act as Proxy in absence of Elected Members not attending)	
Sub-Regional Road Group Committee	Purpose: As determined by lead agency/organisation.  Delegation – Nil	2 x Councillors  Cr Farrell Cr Royce  Chief Executive Officer Manager Works & Services	2 x Councillors  Cr Cr Chief Executive Officer Manager Works & Services
Chapman Valley Agricultural Society	Purpose: As determined by lead agency/organisation.  Delegation – Nil	1 x Councillor  • Cr Forth  1 x Proxy Councillor  Cr Davidson	1 x Councillor  Cr  1 x Proxy Councillor  Cr
Mid West Development Assessment Panel (DAP)	Purpose: As determined by lead agency/organisation.  Delegation – Nil  Note: Mandatory training must be undertaken prior to serving on panel.	2 x Councillors (Members)  Cr Farrell  Cr Humphrey  2 x Councillors (Proxies)  Cr Davidson  Cr Warr	2 x Councillors (Members)  Cr Cr Cr Cr Cr Cr Cr Cr

Moresby Range Conservation	Purpose: As determined by lead agency/organisation.  Delegation – Nil	1 x Councillors/ 2 x Staff  • Cr Batten	1 x Councillors/2 x Staff  • Cr
Park Visitor Plan Steering Group		<ul><li>Chief Executive Officer</li><li>Deputy Chief Executive Officer</li></ul>	<ul><li>Chief Executive Officer</li><li>Deputy Chief Executive Officer</li></ul>

Our Ref: DP/12/00609 Enquiries: DAP Secretariat Telephone: 6551 9919

Dear Local Government CEO,

#### **DEVELOPMENT ASSESSMENT PANELS - LOCAL GOVERNMENT NOMINATIONS**

Following the upcoming local government elections to be held on 16 October 2021, there may be a change in your local government DAP membership if the composition of your council changes. All existing local government DAP members are currently appointed for a term ending 26 January 2022. Prior to this expiry date, your local government will need to nominate four (4) DAP members for appointment by the Minister for Planning.

Representation of local interests is a key aspect of the DAPs system. Under regulation 24 of the *Planning and Development (Development Assessment Panels) Regulations 2011* your local council is requested to nominate, as soon as possible following the elections, four elected council members to sit as DAP members for your local government. Using the attached form, nominations should be submitted via email to the DAPs Secretariat at daps@dplh.wa.gov.au.

All local government councils are requested to provide nominations for local government DAP members by Friday 19 November 2021, to ensure local interests are represented in future DAP determinations. If you are unable to provide nominations by the above date, please contact the DAPs Secretariat to discuss alternative arrangements and implications. Once nominations are received, the Minister will appoint local government DAP members for the term ending 26 January 2024.

The McGowan Government launched OnBoardWA as part of its commitment to increase the diversity and backgrounds of Government board and committees along with the total number of women appointed.

I encourage you to consider diversity of representation when putting forward your local government nominations in supporting this important election commitment. Further information about OnBoardWA can be found at <a href="http://www.onboardwa.jobs.wa.gov.au">http://www.onboardwa.jobs.wa.gov.au</a>.

wa.gov.au

The WA Government is committed to continue implementing the Action Plan for Planning Reform to ensure the planning system continues to deliver great outcomes and great places for Western Australians. Changes to the DAP system, identified as part of the reform initiatives, aims to provide a more robust DAP process that promotes consistency and transparency in decision-making. Please note that the local government membership configuration on the DAP will not be affected by the reform initiatives.

If you have any queries regarding this request for nominations, please contact the DAPs secretariat on (08) 6551 9919 or email <a href="mailto:daps@dplh.wa.gov.au">daps@dplh.wa.gov.au</a>. Further information is available online at <a href="mailto:https://www.dplh.wa.gov.au/daps">https://www.dplh.wa.gov.au/daps</a>.

Yours sincerely

Oper.

Jodi Cant

**Director General** 

16 September 2021

From: Dianne Daniels < eo@northerncountryzone.com.au >

Sent: Wednesday, 6 October 2021 6:06 AM

**To:** Garry KEEFFE (<a href="mailto:ceo@northampton.wa.gov.au">ceo@northampton.wa.gov.au</a>; Keith WOODWARD (<a href="mailto:ceo@threesprings.wa.gov.au">ceo@threesprings.wa.gov.au</a>) <a href="mailto:ceo@threesprings.wa.gov.au">ceo@threesprings.wa.gov.au</a>); Mario ROMEO (<a href="mailto:ceo@perenjori.wa.gov.au">ceo@perenjori.wa.gov.au</a>)

<ceo@perenjori.wa.gov.au>; Maurice Battilana <ceo@chapmanvalley.wa.gov.au>; Mia MAXFIELD

(ceo@coorow.wa.gov.au) <ceo@coorow.wa.gov.au>; Nils HAY (ceo@mingenew.wa.gov.au)

<<u>ceo@mingenew.wa.gov.au</u>>; Ross MCKIM (<u>ceo@cgg.wa.gov.au</u>) <<u>ceo@cgg.wa.gov.au</u>>; Scott WILDGOOSE

(ceo@morawa.wa.gov.au) <ceo@morawa.wa.gov.au>; Shane IVERS (ceo@irwin.wa.gov.au)

<ceo@irwin.wa.gov.au>; Vincent FORDHAM LAMONT (ceo@carnamah.wa.gov.au)

<ceo@carnamah.wa.gov.au>

Cc: Cr Anthony Farrell < <a href="mailto:crfarrell@chapmanvalley.wa.gov.au">crfarrell@chapmanvalley.wa.gov.au</a>; Bruce JACK(<a href="mailto:crjack@coorow.wa.gov.au">crfarrell@chapmanvalley.wa.gov.au</a>);

<<u>crjack@coorow.wa.gov.au</u>>; Chris CONNAUGHTON (<u>cr.chrisconnaughton@threesprings.wa.gov.au</u>)

<cr.chrisconnaughton@threesprings.wa.gov.au>; Chris KING (crking@perenjori.wa.gov.au)

<crking@perenjori.wa.gov.au>; Chris LANE (cr.chrislane@threesprings.wa.gov.au)

<<u>cr.chrislane@threesprings.wa.gov.au</u>>; Craig SIMKIN (<u>cr.simkin@northampton.wa.gov.au</u>)

<<u>cr.simkin@northampton.wa.gov.au</u>>; Dwayne WOOLTORTON (<u>dwaynew@westnet.com.au</u>)

<<u>dwaynew@westnet.com.au</u>>; Gary COSGROVE (<u>crcosgrove@mingenew.wa.gov.au</u>)

<<u>crcosgrove@mingenew.wa.gov.au</u>>; Ian WEST (<u>crwest@irwin.wa.gov.au</u>) <<u>crwest@irwin.wa.gov.au</u>>; Justin

BAGLEY (<u>crbagley@mingenew.wa.gov.au</u>) < <u>crbagley@mingenew.wa.gov.au</u>>; Karen CHAPPEL

(<u>karen.chappel@morawa.wa.gov.au</u>) < <u>karen.chappel@morawa.wa.gov.au</u>>; Cr Kirrilee Warr

<<u>crwarr@chapmanvalley.wa.gov.au</u>>; Merle ISBISTER (<u>merle.isbister@bigpond.com</u>)

<<u>merle.isbister@bigpond.com</u>>; Mike SMITH (<u>crsmith@irwin.wa.gov.au</u>) <<u>crsmith@irwin.wa.gov.au</u>>; Moira

GIRANDO (crgirando@coorow.wa.gov.au) < crgirando@coorow.wa.gov.au>; Shane KRAKOUER (cr.krakouer@northampton.wa.gov.au) < cr.krakouer@northampton.wa.gov.au>; Shane VAN STYN

(<u>mayor@cgg.wa.gov.au</u>) < <u>mayor@cgg.wa.gov.au</u>>; Tarleah THOMAS (<u>cr.thomas@cgg.wa.gov.au</u>)

<<u>cr.thomas@cgg.wa.gov.au</u>>

Subject: Northern Country Zone Office Bearers Elections - November 2021 meeting

Good Morning Northern Country Zone CEOs

This is just a reminder that we will be holding elections for Northern Country Zone office bearers (President/Deputy President and State Council Representative/Deputy Representative) at our next NCZ meeting on 22 November 2021.

Nominees for the positions must be a councillor and have been elected as a delegate to the Zone by a member Council.

Following the upcoming Local Government elections, your Council will need to nominate it's Delegates/Deputy Delegates to the NCZ for the next two years. I would appreciate it if you would let me know the names and contact details for your Delegate/Deputy Delegate, so that I can add them to our mailing list.

I'll send out nomination forms for the NCZ election at least 30 days prior to our November meeting.

**Kind Regards** 

**Dianne Daniels**Executive Officer

NORTHERN COUNTRY ZONE

of WALGA

Mob: 0427 230 807

Brad and Wendy Carbutt 109 Dulchev Way Waggrakine 6530

Chapman Valley Shire Council PO Box 1 Chapman Valley Road, Nabawa 6532

12th August 2021

RE: Proposed Outbuilding (lot 174) Dulchev Way, Waggrakine

Dear Chapman Valley Shire Councillors

We have recently applied for permission to build a shed on our property and selected a position that, we believe, would not impede our neighbours' views or the rural aspect of the area in any way. The location on our 13.4058 ha block is more than the 22mtrs specified for an outbuilding, but ask for your consideration due to our block being much bigger than the blocks that the 22mtr ruling was intended for.

We have talked with our neighbours about our intention to build the shed on our selected location, they are in agreeance and would not dispute.

The location of the shed is near where we will be planting market garden vegetables and it is already fenced with a bore and electricity. The shed will house our machinery and equipment rather than storing it outside. The shed, at this location, is in a low spot and will be constructed by Mark Childs from Shed N Homes in a dark blue colour conducive to the environment.

We would like to thank Simon Lancaster for visiting our property and taking pictures to show more detail of the location, aspect and how it would enhance our property and contribute to the value of any potential subdivision in the future.

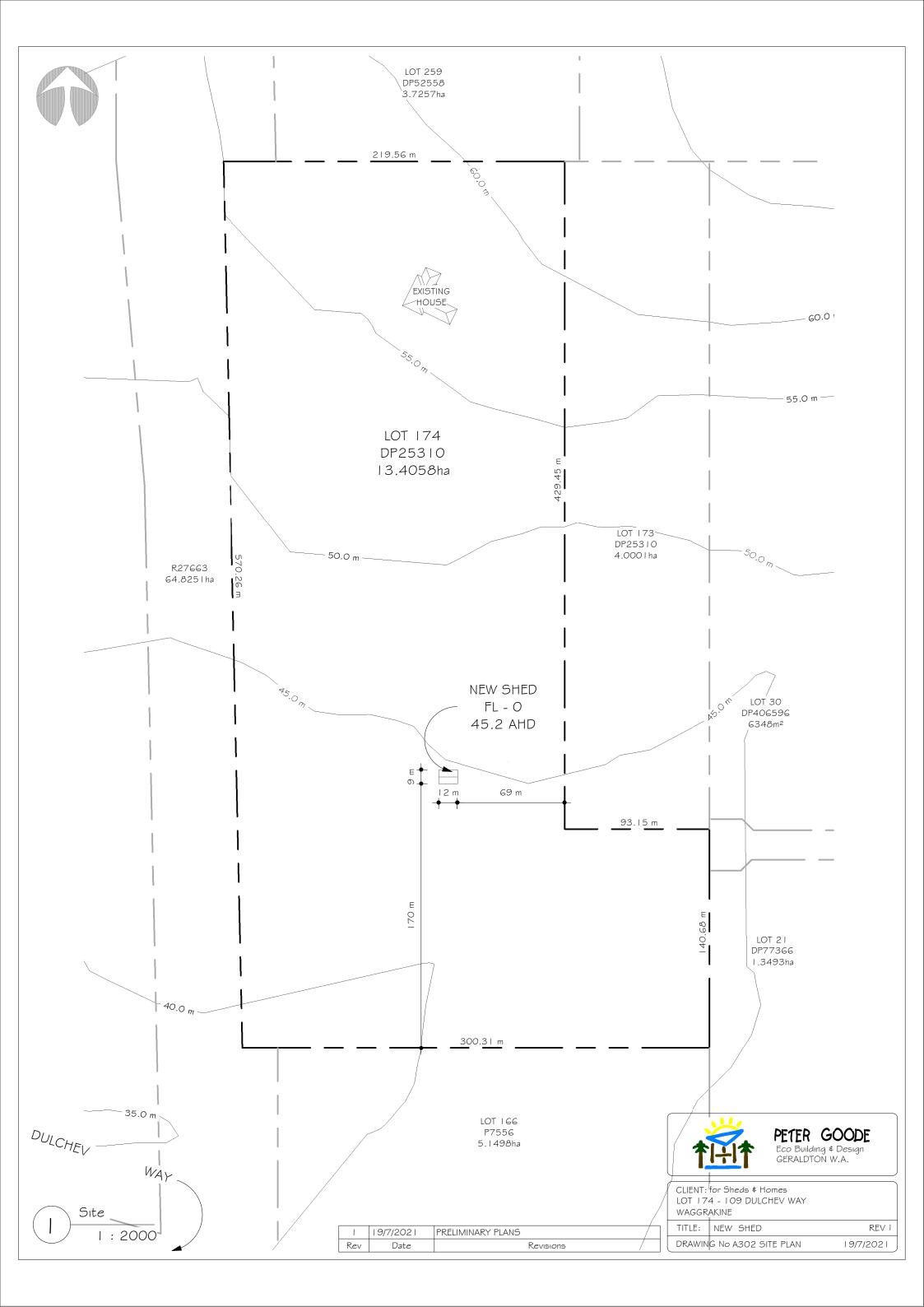
Thank you for taking the time to consider our request and we look forward to the outcome of your deliberations.

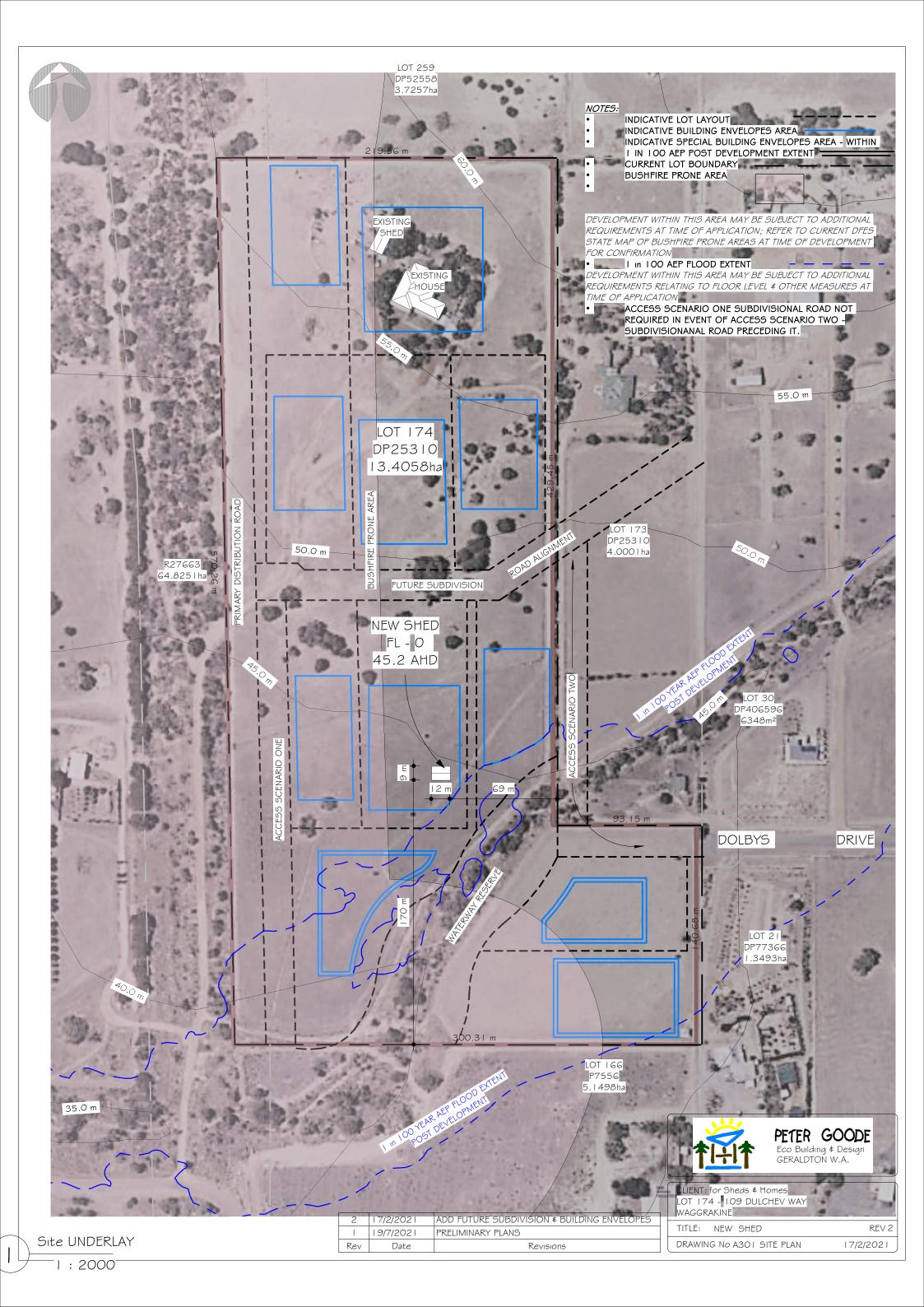
Yours sincerely

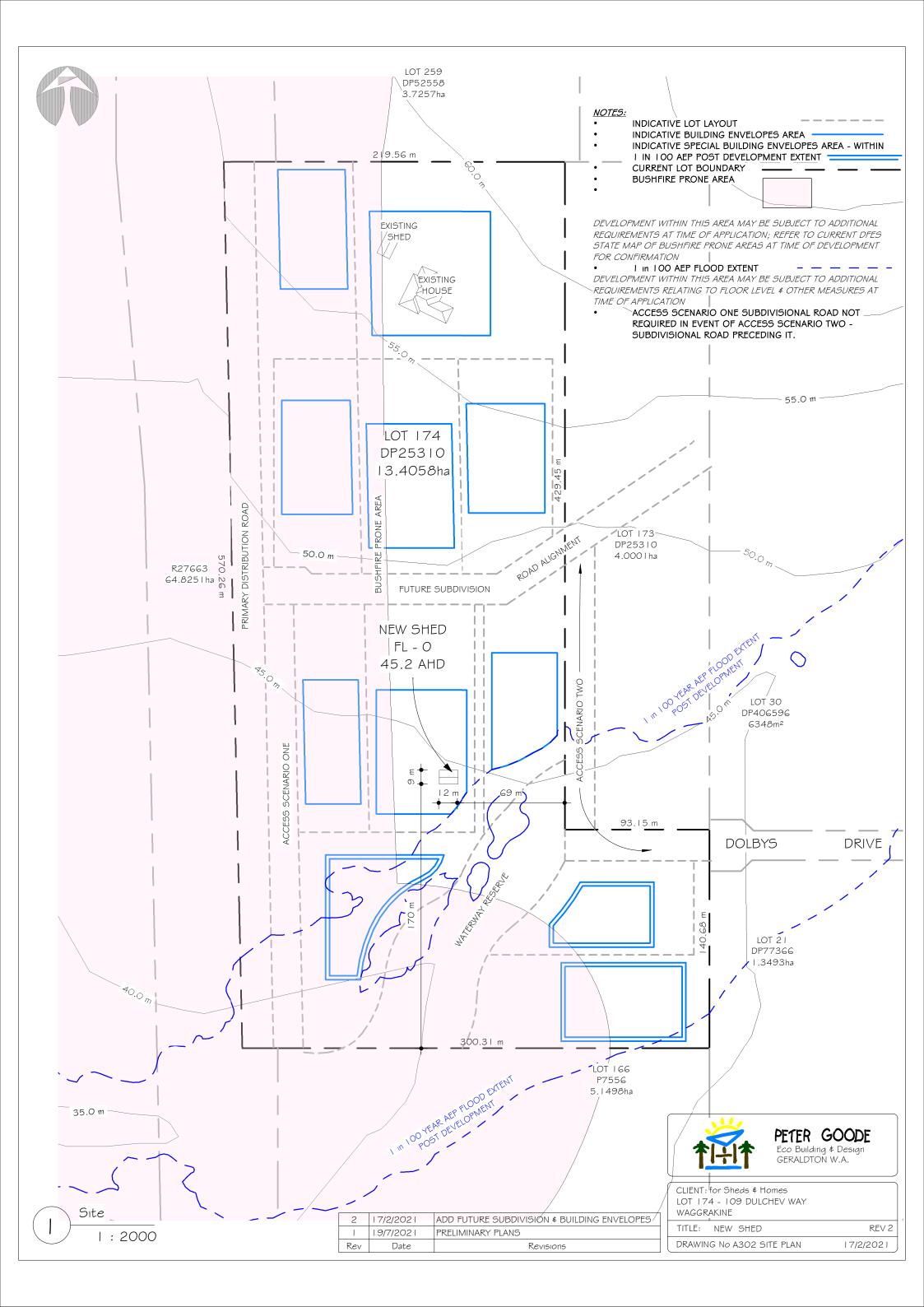
**Brad and Wendy Carbutt** 

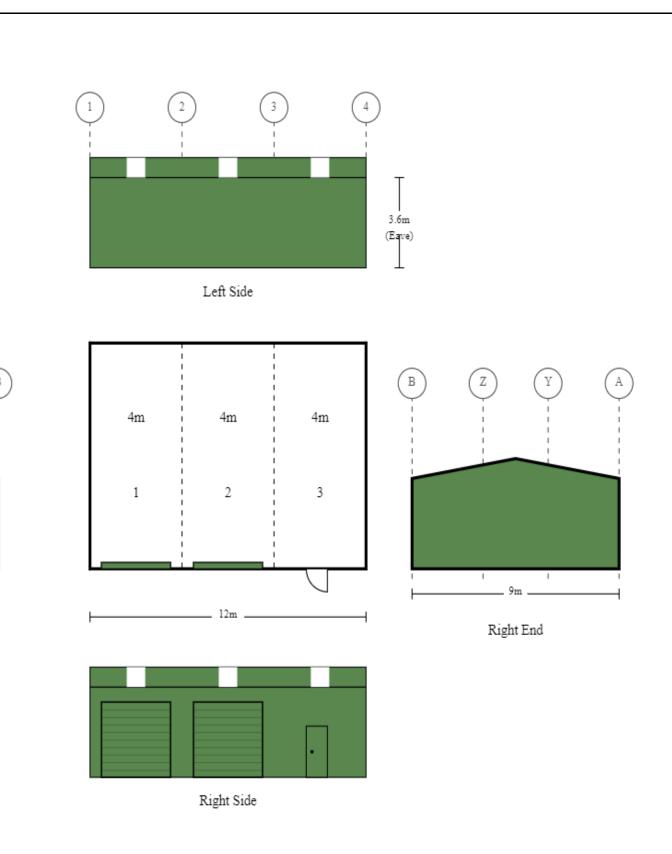
& Carlinto Oly VIII











Purchaser Name: BWBCA PTY LTD			
Site Address: 109 Dulchev Way Waggrakine WA 6530 Australia			
Drawing # SGER213003 - 3	Print Date: 08/07/21		

4.39m (Apex)

Left End

Layout Not to Scale © Copyright Steelx IP Pty Ltd

Seller: Sheds n Homes Geraldton Titanium Services Pty Ltd Phone: (08) 99 217 117 Fax Email: geraldton@shedsnhomes.com.au Apex Engineering Group PTY LTD
ACN 632 588 562
ME Aust. (Registered NER Structural) 5276680
QLD: RPEQ No. 24223; TAS: 185770492; VIC: EC67493; N.T: 303557ES;
Practising Professional Structural & Civil Engineers



Date: 08/07/21

#### MATERIAL SPECIFICATIONS

#### For further information regarding the tabulated values shown, refer to the General Notes

#### **Building Dimensions**

Categories	Span	Length	Pitch	Height	Grid(s)	Portal(s)
Main Building	9	12	10	3.6	A - B	1 - 4

#### **Portal Frame Elements**

Grid / Portal Number		1	2	3	4
Columns	А	C15019	C20024	C20024	C15019
	В	C15019	C20024	C20024	C15019
Rafters	A - Apex	C15012	C15015	C15015	C15012
	Apex - B	C15012	C15015	C15015	C15012
End Wall Mullions	Y	C15015	-	-	C15015
	Z	C15015	-	-	C15015
Apex Braces	Apex	-	C15015 @ 2.7m	C15015 @ 2.7m	-
Knee Braces	A - Apex		C15012 @ 1.56m	C15012 @ 1.56m	
	Apex - B		C15012 @ 1.56m	C15012 @ 1.56m	

#### **Bay Section Elements**

Grid / Bay Number		1	2	3	Maximum
Bay Widths		4	4	4	
Roof Purlins (refer to Purlin And Girt Plan)		Z100	Z100	Z100	
Roof Purlin Spacing (End)	A - Apex	0.878	0.878	0.878	0.900
	Apex - B	0.878	0.878	0.878	0.900
Roof Purlin Spacing (Internal Spans)	A - Apex	0.878	0.878	0.878	1.200
	Apex - B	0.878	0.878	0.878	1.200
Eave Purlin	Α	C10012	C10012	C10012	
	В	C10012	C10012	C10012	
Side Girts (refer to Purlin And Girt Plan)		Z100	Z100	Z100	
Side Girt Bridging (Rows)	В	-	-	YES (1)	
Side Girts Spacing (End)	Α	1.685	1.685	1.685	1.700
	В	1.685	1.685	1.685	1.700
Side Girts Spacing (Internal)	Α	1.685	1.685	1.685	1.700
	В	1.685	1.685	1.685	1.700
Roller Door Header	В	C10010	C10010	-	
Roller Door Jambs	В	C20019	C20019	-	
PA Door Header	В	-	-	C10010	
PA Door Jambs	В	-	-	C10012	

#### **End Bay Section Elements**

Grid / Portal Number		1	4	Maximum
End Girts (refer to Purlin And Girt Plan)		Z100	Z100	
End Girts Spacing (End)	A - Y	1.685	1.685	1.700
	Y - Z	1.685	1.685	1.700
	Z - B	1.685	1.685	1.700
End Girts Spacing (Internal)	A - Y	1.685	1.685	1.700
	Y - Z	1.685	1.685	1.700
	Z - B	1.685	1.685	1.700

### Cladding Elements

Category	Colour	Product
Roof Sheeting	COLORBOND® steel	CORODEK® 0.42 BMT (0.47TCT)
Roof Flashings	COLORBOND® steel	BlueScope 0.55 BMT
Wall Sheeting COLORBOND® steel		CORODEK® 0.42 BMT (0.47TCT)
Wall Flashing	COLORBOND® steel	BlueScope 0.55 BMT

Date	Initial	Purchaser Name: BWBCA PTY LTD		
		Cita Address. 400 Dulahan Wan Wan analin	- MA C520 Australia	
		Site Address: 109 Duicnev way Waggrakine WA 6530 Australia		
		Drawing # CCFD040000 4	Drint Data: 0/07/0004	
		Drawing # SGER213003 - 4	Print Date: 8/07/2021	
	Date	Date Initial		

#### Specification Sheet

Page 1 of 2

©Copyright Steelx IP Pty Ltd

Seller: Sheds n Homes Geraldton

Name: Titanium Services Pty Ltd Phone: (08) 99 217 117

Fax:

Email: geraldton@shedsnhomes.com.au

Apex Engineering Group PTY LTD ACN 632 588 562

MIE Aust. (Registered NER Structural) 5276680
QLD : RPEQ No. 24223; TAS : 185770492; VIC : EC67493; N.T : 303557ES;

Practising Professional Structural & Civil Engineers

anatura



Ronaldson

Date: 08/07/21

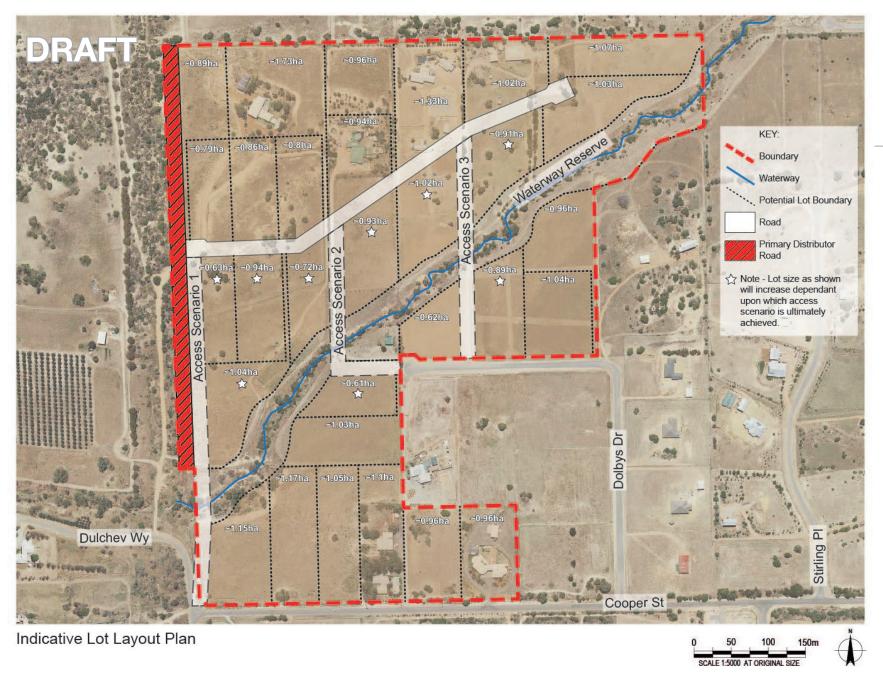


Figure 11: Indicative lot layout

Philippa Saunders

PO Box 224

KALBARRI 6536

SHIRE OF CHAPMAN VALLEY

RE: Building application Lot 122, number 1 Dune Vista Buller

We wish to construct a Colorbond steel shed and attached 2 bedroom granny flat (hardiplank cladding) to provide interim accommodation before, and during a separate single detached permanent dwelling being built, providing housing security for our son, and security for our vehicles and equipment.

This is proposed at the south eastern corner of the block, adjacent to our neighbours existing sheds, ensuring minimal impact.

This project will be fully financed with our own existing funds, however we will need to sell other residential property to complete a permanent dwelling on this block. Approval of this building application will allow us to progress sale of property.

We intend, in the future, to fence the neighbouring boundaries on the south and east sides with 1.8m high Colorbond fence. We would be happy to install fencing at beginning of project if neighbours request it.

We propose to commence construction with 6 weeks of building approval being granted, and anticipate the build will be completed, and ready to occupy within 6 months from commencement.

Minimal emissions of noise, vibration and dust from earthworks to construct pad are unlikely to impact on neighbouring properties. These homes are all on 4000m2 blocks and situated a substantial distance from our proposed small project.

Building material waste will be contained within the property until removed to waste disposal site.

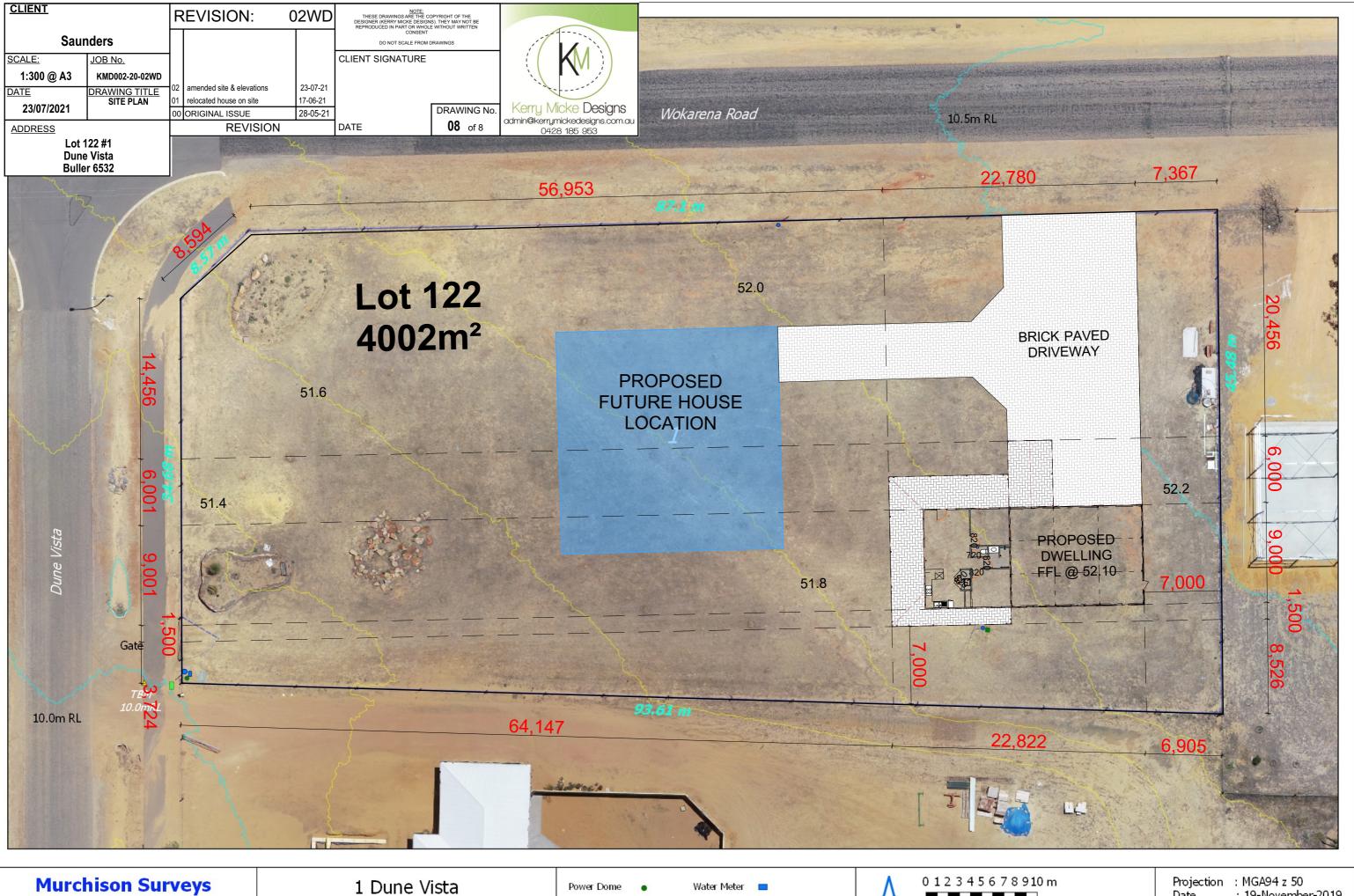
We wish to access the property from Wokarena Road, next to neighbours existing driveway to his shed. Access at this location is a safer option with good visibility. The driveway on Dune Vista is close to the corner with poor visibility and requires vehicles to drive over a drain.

There will be only a few delivery trucks, ie concrete, steel and timber that require a one time drop off. Other traffic will be minimal, our own light truck and ute, and up to 2 other vehicles attending site daily during the build.

We require no more than 5 people on site at any one time to construct this project.

Work to be completed between 7am and 5pm Monday to Friday.

Machinery required will be a concrete delivery truck, bobcat and compactor.



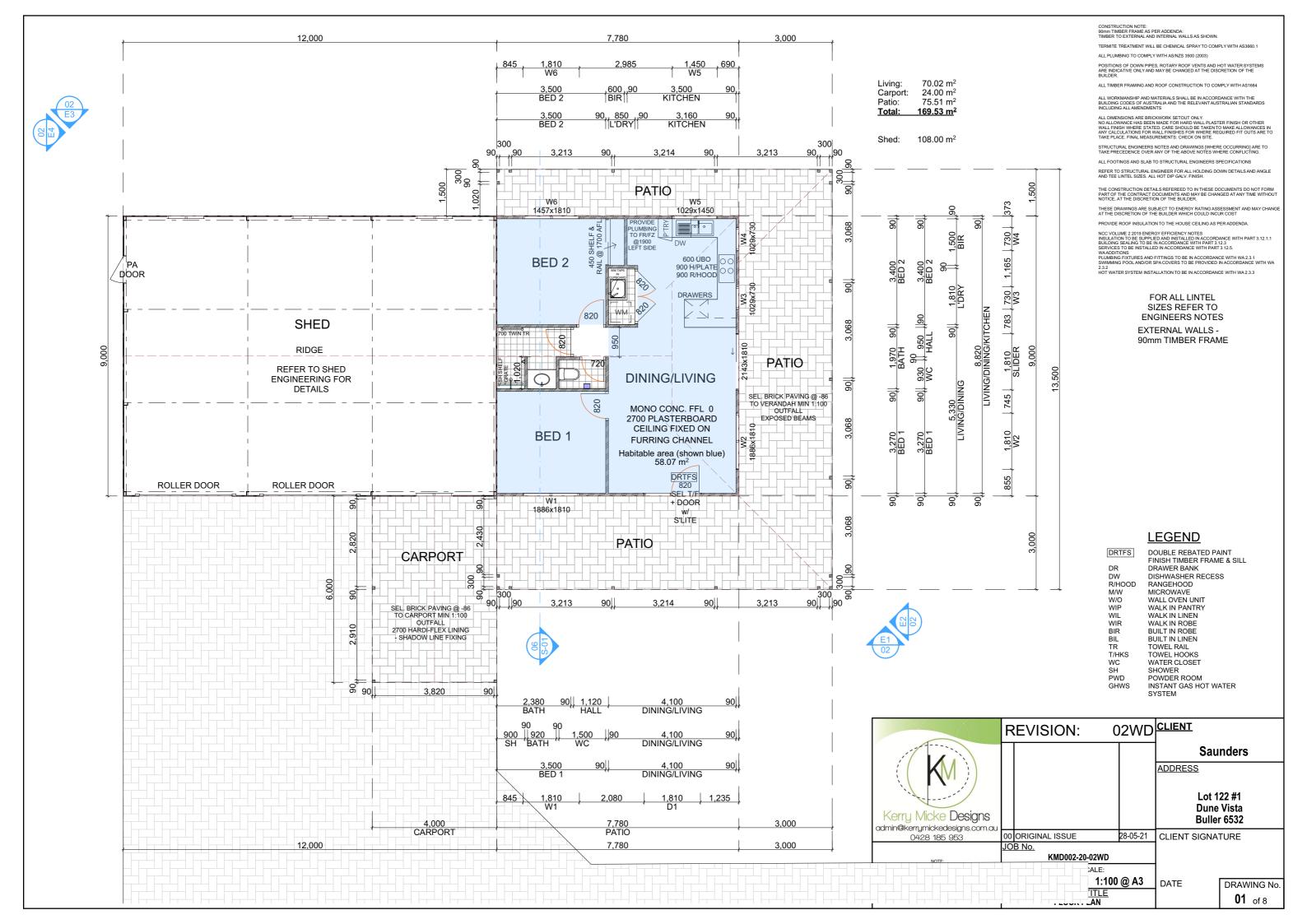
Mob 0438 950 036 lee.johnson@murchisonsurveys.com

Wokarena Geraldton 6532 Telstra

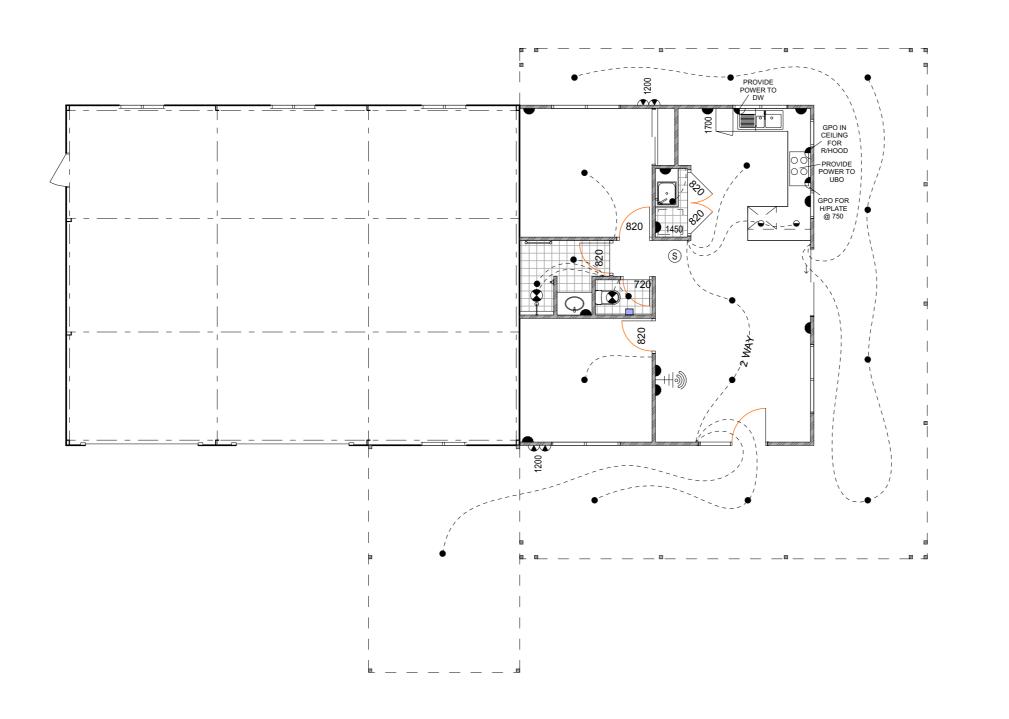


: 19-November-2019

Surveyor : L Johnson



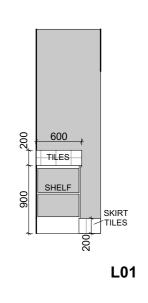


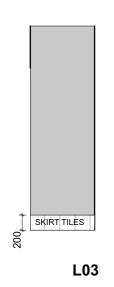


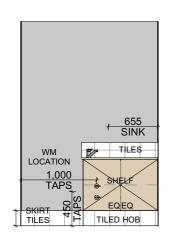


DRAWING No. 03 of 8

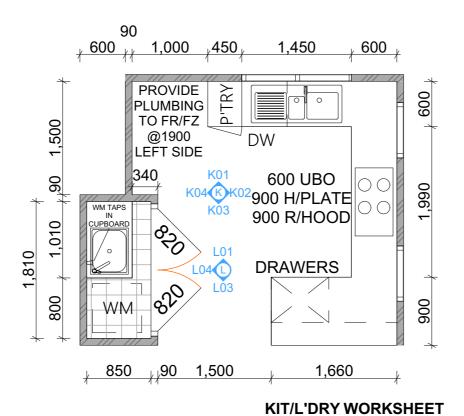
DATE

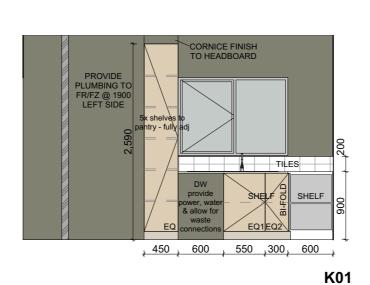


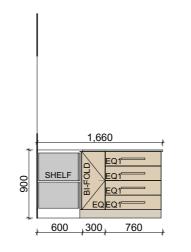


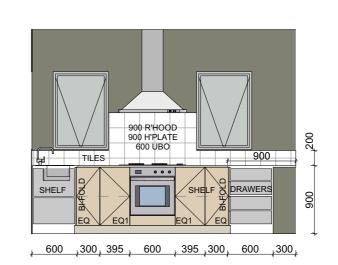


L04









CORNICE FINISH
TO HEADBOARD

600

PANTRY
SHELVES
CUPBOARD

7

K04

K02

#### HOTPLATE, RANGEHOOD AND OVEN FITTED TO MANUFACTURERS SPECIFICATIONS

<u>LEGEND</u>			
DR DW R/HOOD M/W W/O WIP WIL WIR BIR BIL TR T/HKS WC SH PWD GHWS	DRAWER BANK DISHWASHER RECESS RANGEHOOD MICROWAVE WALL OVEN UNIT WALK IN PANTRY WALK IN LINEN WALK IN ROBE BUILT IN ROBE BUILT IN LINEN TOWEL HOOKS WATER CLOSET SHOWER POWDER ROOM INSTANT GAS HOT WATER SYSTEM		
	SISILIVI		

#### NOTE:

ALL DIMENSIONS ARE BRICKWORK SETOUT ONLY, NO ALLOWANCE HAS BEEN MADE FOR HARD WALL PLASTER FINISH OR OTHER WALL FINISH WHERE STATFO

STATED. FINAL MEASUREMENTS, CHECK ON SITE.

TILE AREAS SHOWN SHADED IS INDICATIVE ONLY AND FINAL LAYOUT IS DEPENDANT ON TILE SELECTION

ALL WET AREAS MUST COMPLY WITH BCA STANDARDS 3.8.1 WET AREAS



SCALE:	JOB No.
1:50 @ A3	KMD002-20-02WD
<u>DATE</u>	DRAWING TITLE
23/07/2021	KITCH L'DRY

Saunders

ADDRESS

Lot 122 #1 Dune Vista Buller 6532

R	EVISION: C	02WD		
00	ORIGINAL ISSUE	28-05-21		
REVISION				

NOTE:
THESE DRAWINGS ARE THE COPYRIGHT OF THE
DESIGNER (KERRY MICKE DESIGNS). THEY MAY NOT BE
REPRODUCED IN PART OR WHOLE WITHOUT WRITTEN
CONSENT

DO NOT SCALE FROM DRAWINGS

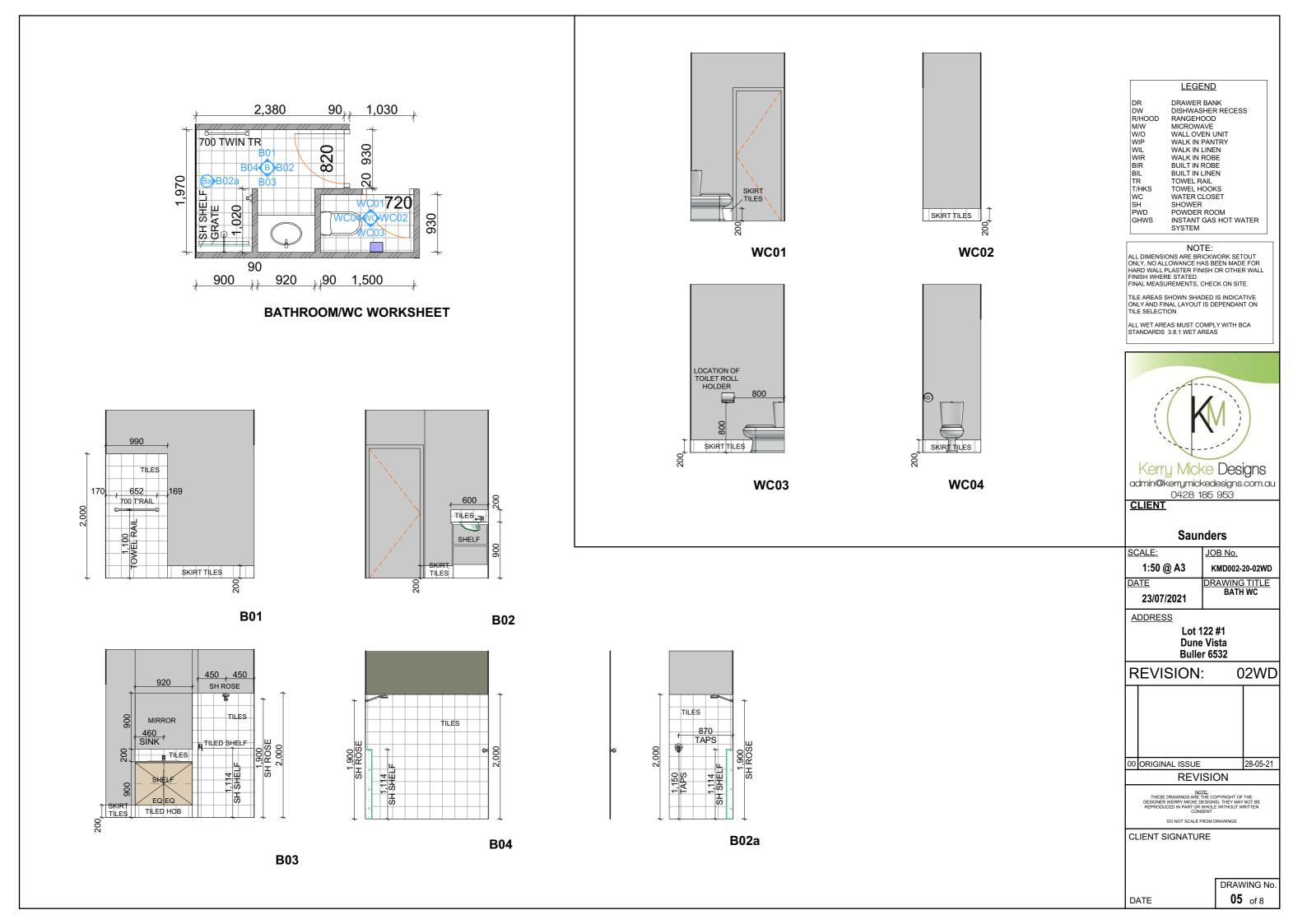
CLIENT SIGNATURE

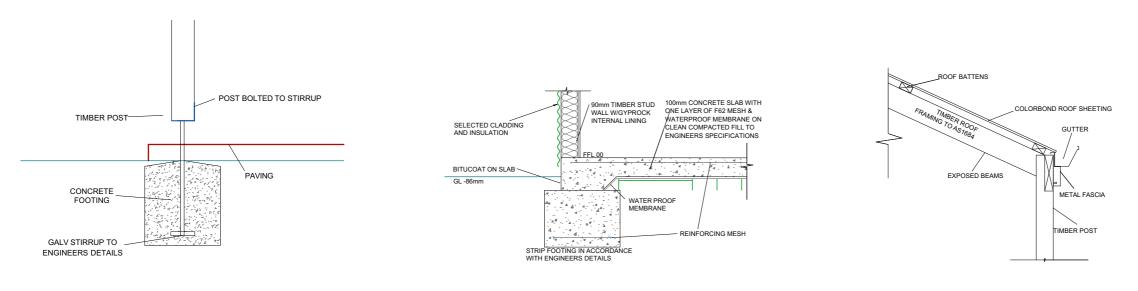
DATE

DRAWING No.

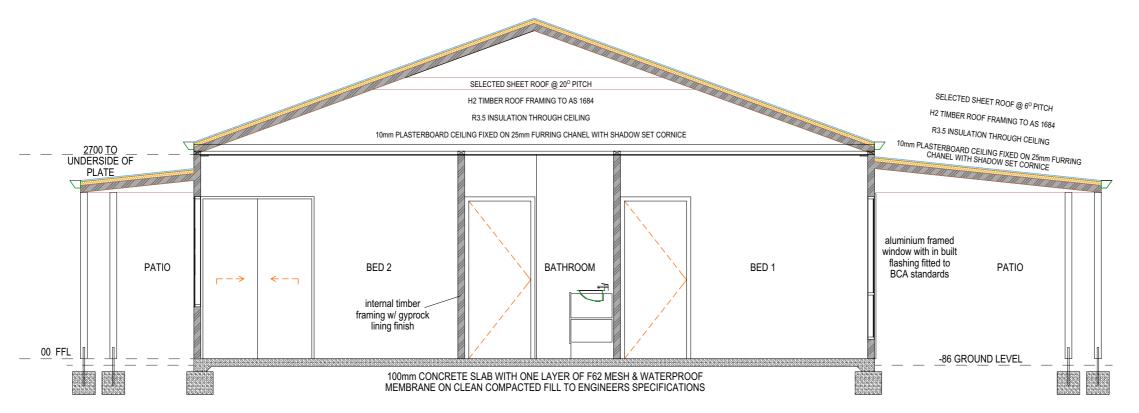
**04** of 8

K03

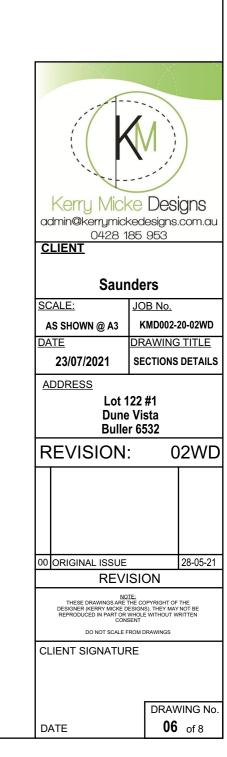


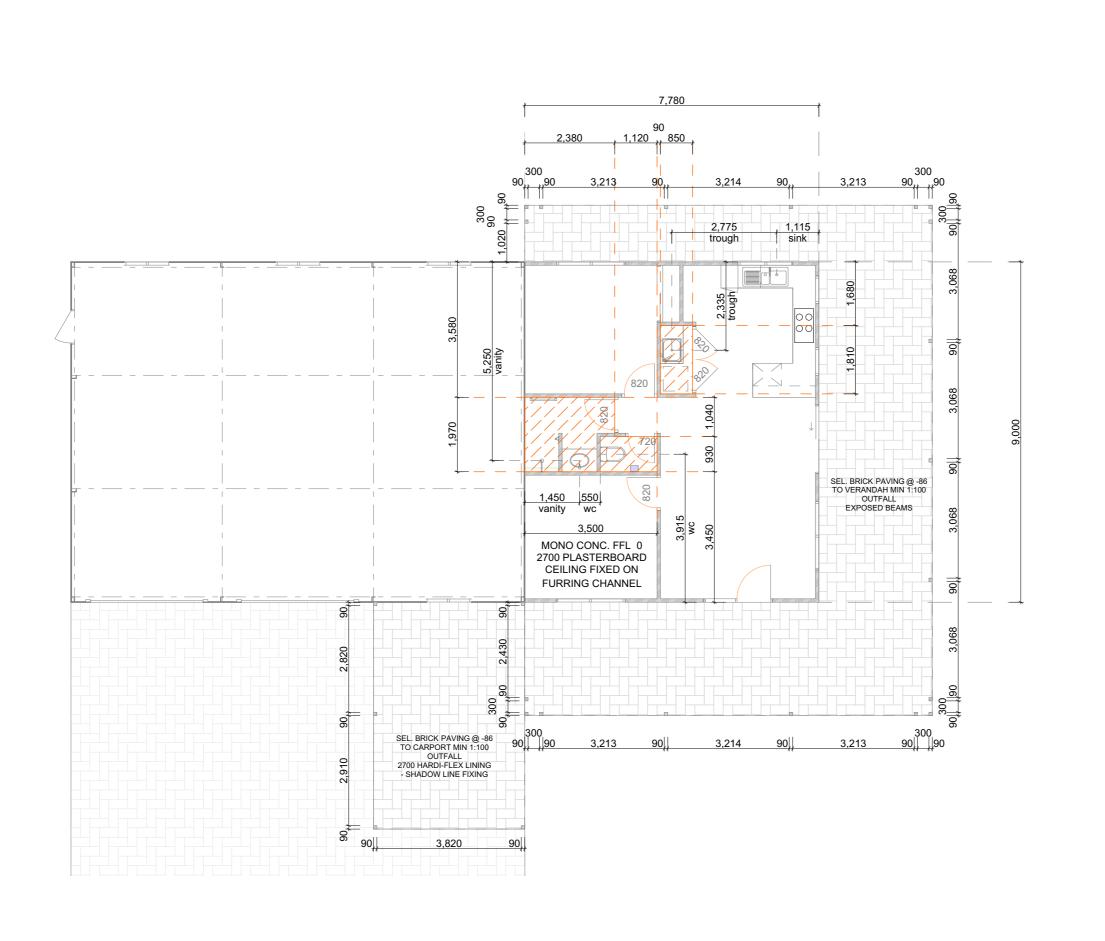


POST FOOTING DETAIL FOOTING DETAIL EAVE DETAIL
1:20 1:20 1:20



S-01 SECTION 1:50





THESE DRAWINGS ARE SUBJECT TO ENERGY RATING ASSESSMENT AND MAY CHANGE AT THE DISCRETION OF THE BUILDER

EARTH WORKER/ GRANO WORKER PRIOR TO COMMENCEMENT OF ANY WORKS, REFER TO ENGINEERS SITE CLASSIFICATION REPORT AND DETAILS

WET AREA SET DOWN: 50mm FOR TILING AND FALLS FOR WC'S, BATHROOM, LAUNDRY AND ENSUITE. MAINTAIN SLAB THICKNESS



DRAWING No. **07** of 8

DATE

Shire Reference: A1887



## DEVELOPMENT APPLICATION SUBMISSION FORM

## Proposed Outbuilding with Habitable Attachment 1 (Lot 122) Dune Vista, Buller

Name:		
Postal Address: _		
Phone Number: _		
SUBMISSION:	☑ Support □ OI	oject □ Indifferent
	omments and any argument ach additional sheets) -	s supporting your comments (if insufficient
A VILL		
THE RESERVE		
Signature:		Date: 2(08/21
Please return to:	Chief Executive Officer Shire of Chapman Valley PO Box 1 NABAWA WA 6532	or <u>cso@chapmanvalley.wa.gov.au</u> or (fax) 9920 5155

NOTE: The local government in determining the application will take into account the submissions received but is not obliged to support those views.

This proposal is available for inspection in order to provide opportunity for public comment and it should not be construed that final approval will be granted.

Submissions Close: 4:00pm Friday 17th September 2021

Shire Reference: A1887




## **DEVELOPMENT APPLICATION SUBMISSION FORM**

# Proposed Outbuilding with Habitable Attachment 1 (Lot 122) Dune Vista, Buller

Name:			
Postal Address: _			
Phone Number: _		1	
SUBMISSION:		□ Object	☐ Indifferent
Give in full your co space, please atta	mments and an	y arguments supp eets) -	orting your comments (if insufficient
- full sup	port in	proposed	application
	irlial Louise	NAME OF THE PARTY OF	
Signature: _		□	Date: 23.8.21
Please return to:	Chief Executive Shire of Chap PO Box 1	man Valley or	cso@chapmanvalley.wa.gov.au (fax) 9920 5155

NOTE: The local government in determining the application will take into account the submissions received but is not obliged to support those views.

This proposal is available for inspection in order to provide opportunity for public comment and it should not be construed that final approval will be granted.



Shire Reference: A1887

## **DEVELOPMENT APPLICATION SUBMISSION FORM**

## Proposed Outbuilding with Habitable Attachment 1 (Lot 122) Dune Vista, Buller Name: Postal Address: Phone Number: ☐ Support SUBMISSION: ☐ Object Indifferent Give in full your comments and any arguments supporting your comments (if insufficient space, please attach additional sheets) -Signature: Please return to: Chief Executive Officer cso@chapmanvalley.wa.gov.au Shire of Chapman Valley PO Box 1 (fax) 9920 5155 or NABAWA WA 6532

NOTE: The local government in determining the application will take into account the submissions received but is not obliged to support those views.

This proposal is available for inspection in order to provide opportunity for public comment and it should not be construed that final approval will be granted.

Submissions Close: 4:00pm Friday 17th September 2021

----Original Message-----

From:

Sent: Wednesday, 1 September 2021 12:36 PM

To: Customer Service < cso@chapmanvalley.wa.gov.au >

Subject: CR2118532 - Proposed outbuilding Lot 122 Dune Vista Buller

Shire of Chapman Valley Chief Executive Officer Simon Lancaster

Proposed outbuilding with Habitable Attachment 1 (Lot 122) Dune Vista, Buller



We Object to Building application Lot 122, 1 Dune Vista Buller.

Annexure A Wokarena Heights states restrictive covenant stating that no direct motor vehicle access is permitted onto Wokarena Road.

We have assessed the entrance at 1 Dune Vista and note the access is adequate and visibility is also adequate. The Culvert (drain) appears also adequate to allow a building project.

Note other properties in the area have not found issues building using the Culvert entrance.

We regard braking the restrictive covenant for the purpose mentioned unnecessary also the need to have two entrances on the property for building purposes also unnecessary.

We also understand building of shed prior to permanent dwelling is also against Shire regulations for this area.

#### Our Concerns:

Position and number of septic drains not on plan or mentioned for two dwellings No existing dwelling to build behind as per Shire regulations - building requirements Adequate access to build from 1 Dune Vista entrance Restrictive covenant No direct motor vehicle access onto Wokarena Road

Kind regards

Philippa Saunders P.O. Box 224 Kalbarri 6536

Shire of Chapman Valley

RE: Building Application Lot 122, 1 Dune Vista Buller

Further to our original submission to Council, and in order to clarify, I advise my request for easement of covenant on Wokarena Rd is required for access only, and request the covenant be lifted for a length of 10 metres from the NW boundary, ie from Point M on deposited plan 77051, where existing covenant commences.

The Proposed access point and driveway is to be installed parallel to adjoining neighbours L112 Richards Rd (cnr Wokarena) driveway on Wokarena Rd, and has no culvert to cross. The culvert in the shared crossover on Dune Vista has already been damaged on the neighbours side.

The boundary on Wokarena Rd is 87.1metres, whilst Dune Vista boundary is 34.57m. Accessing from Wokarena Rd, for my lot, has safer visibility for all road users, and more convenient access to my proposed building.

Dune Vista is the main entry road into the Estate, servicing 21 lots, whilst Wokarena Rd has substantially less traffic flow, providing access to 5 lots, and 4 larger properties on Richards Rd.

I will be engaging a qualified plumbing professional to advise the most suitable location for septic tanks and leach drains to be installed, with consideration given to connection of future main dwelling.

I have acquired Owner Builder approval from the Dept of Mine, Industry Regulation and Safety, Approval number: 1009668

I have attached photos of current and previous homes, to demonstrate the standard we develop our homes and garden to, I hope to be able to begin development at Dune Vista soon.

Requesting your consideration of my proposal to build.

Regards

Philippa Saunders 11<sup>th</sup> October 2021





 $\mathsf{REAR}$ 

Current home in Kalbarri. Built under Owner/Builder licence by Craig Saunders

Majority of construction by Craig Saunders. Landscaping and gardens established by


Craig and Pip Saunders.

Craig has a keen eye for detail, and for creating well constructed, aesthetically attractive Properties. Our proposed Dune Vista project will be developed similarly.



Current property in Drummond Cove
Landscaping, paving and gardens by
Pip and Craig Saunders





100 year old home
Renovated and addition
Of new kitchen, dining room
And bathroom. New shed
And patio. New stables and
Flashest chook shed in
Katanning.
This home and gardens
Lovingly restored by
Craig and Pip Saunders
Under owner/builder

## **SHIRE OF CHAPMAN VALLEY**

## **MONTHLY FINANCIAL REPORT**

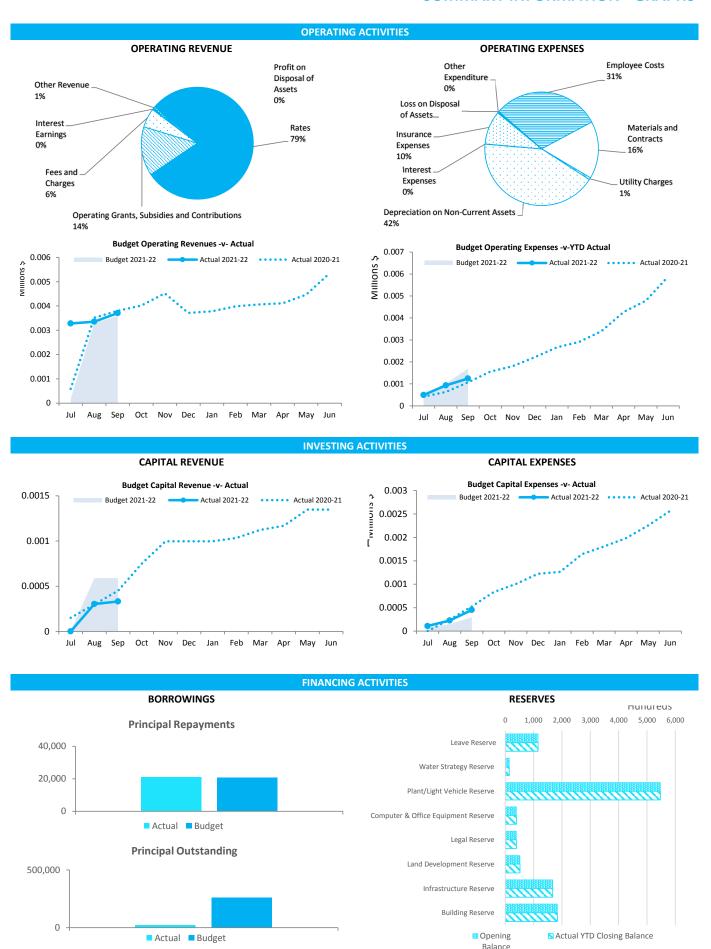
(Containing the Statement of Financial Activity)
For the period ending 30th of September 2021

# LOCAL GOVERNMENT ACT 1995 LOCAL GOVERNMENT (FINANCIAL MANAGEMENT) REGULATIONS 1996

## **TABLE OF CONTENTS**

Statement of Financial Activity by Program					
Statement of	of Financial Activity by Nature or Type	7			
Basis of Pre	paration	8			
Note 1	Statement of Financial Activity Information	9			
Note 2	Capital Acquisitions	10			
Note 3	Explanation of Material Variances	12			

#### **SUMMARY INFORMATION - GRAPHS**



This information is to be read in conjunction with the accompanying Financial Statements and Notes.

### **Funding surplus / (deficit) Components**

Funding surplus / (deficit) **YTD YTD Adopted** Var. S **Budget** Actual **Budget** (b)-(a) (b) (a) \$0.00 M \$1.34 M \$1.34 M \$1.34 M **Opening** \$0.00 M \$4.19 M (\$0.44 M) Closing \$4.63 M Refer to Statement of Financial Activity

Cash and cash equivalents
\$5.74 M % of total
Unrestricted Cash \$4.58 M 79.8%

\$1.16 M

Refer to Note 2 - Cash and Financial Assets

Trade Payables	Payables \$0.39 M \$0.21 M	% Outstanding
0 to 30 Days		22.1%
30 to 90 Days		0.0%
Over 90 Days		78%
Refer to Note 5 - Payables	i	

Receivables
\$0.99 M % Collected

Rates Receivable \$0.80 M 73.6%

Trade Receivable \$0.19 M % Outstanding
30 to 90 Days 0.2%

Over 90 Days 16.4%

Refer to Note 3 - Receivables

#### **Key Operating Activities**

**Restricted Cash** 

Amount attributable to operating activities

YTD YTD YTD

Adopted Budget Budget (a) (b) (b)-(a)

\$0.68 M \$2.38 M \$2.99 M \$0.61 M

Refer to Statement of Financial Activity

20.2%

Rates Revenue

YTD Actual \$2.94 M % Variance
YTD Budget \$2.94 M (0.0%)

Refer to Note 6 - Rate Revenue

# **Operating Grants and Contributions**

 YTD Actual
 \$0.52 M
 % Variance

 YTD Budget
 \$0.44 M
 18.5%

Refer to Note 13 - Operating Grants and Contributions

#### **Fees and Charges**

YTD Actual \$0.21 M % Variance
YTD Budget \$0.20 M 4.9%

Refer to Statement of Financial Activity

#### Key Investing Activ Date prepared: All known transactions up to 31 August 2021

# Amount attributable to investing activities YTD YTD Var. \$

Adopted Budget Budget Actual (b)-(a) (\$2.26 M) \$0.29 M (\$0.12 M) (\$0.41 M)

Refer to Statement of Financial Activity

### Proceeds on sale

 YTD Actual
 \$0.00 M
 %

 Adopted Budget
 \$0.13 M
 (100.0%)

Refer to Note 7 - Disposal of Assets

### **Asset Acquisition**

YTD Actual \$0.45 M % Spent

Adopted Budget \$3.92 M (88.5%)

Refer to Note 8 - Capital Acquisitions

**Capital Grants** 

YTD Actual \$0.33 M % Received
Adopted Budget \$1.53 M (78.3%)

Refer to Note 8 - Capital Acquisitions

#### **Key Financing Activities**

## Amount attributable to financing activities

Adopted Budget Budget Actual (b) (b)-(a)

\$0.25 M \$0.62 M \$(\$0.02 M) \$(\$0.64 M)

Refer to Statement of Financial Activity

### **Borrowings**

Principal repayments \$0.02 M
Interest expense \$0.00 M
Principal due \$0.02 M

Refer to Note 9 - Borrowings

#### Reserves

Reserves balance \$1.16 M Interest earned \$0.00 M

Refer to Note 11 - Cash Reserves

#### **Lease Liability**

Principal repayments \$0.00 M
Interest expense \$0.00 M
Principal due \$0.06 M

Refer to Note 10 - Lease Liabilites

This information is to be read in conjunction with the accompanying Financial Statements and notes.

#### **KEY TERMS AND DESCRIPTIONS**

#### FOR THE PERIOD ENDED 30 SEPTEMBER 2021

#### STATUTORY REPORTING PROGRAMS

Shire operations as disclosed in these financial statements encompass the following service orientated activities/programs.

#### PROGRAM NAME AND OBJECTIVES

#### ACTIVITIES

#### GOVERNANCE

To provide a decision making process for the efficient allocation of scarce resources

Administration and Operation of facilities and services to members of council; Includes fees, expenses and allowances paid to elected and committee members, election costs, insurance, subscription, conference expenses, council chamber expenses and members' entertainment. Also includes the allocation of administration expenses for the CEO and staff in preparation, administration and attendance at meetings and assisting elected members and other committees of Council. Research, development and preparation of policy documents, development of local laws, strategic planning, principal activity plans, annual budgets, annual financial reports.

#### GENERAL PURPOSE FUNDING

To collect revenue to allow for the provision of services.

Revenue from rates levied, interest and fees on instalment arrangements and arrears, government subsidy for entitled pensioners and rates deferred, less discounts and concessions relating to rates levied. Expenditures incurred in administration and maintaining rate records, rating valuations, serving notices, postage, stationery, advertising, debt collection, printing, indirect administration costs etc. Income receivable from the WA Grants Commission and any other Government Grant of a general purpose nature. Interest earnings from deposits and investments, including reserve accounts. General overdraft expenses.

#### LAW, ORDER, PUBLIC SAFETY

To provide services to help ensure a safer and environmentally conscious community.

Administration and operations on fire prevention services, including volunteer fire brigades, outlays on roadside clearing operations and other protective burning. Revenues include fines and penalties imposed under relevant Acts and fines, fees or charges for clearing fire breaks. Administration enforcement and operations relating to the control of animals. Costs of impounding, destroying and disposal of stray animals. Revenues include dog registration fees, fines and penalties relating to straying animals, impounding and destruction fees. Ranger's expenses are collected here and apportioned throughout the various programs to which they relate

#### HEALTH

To provide an operational framework for environmental and community health.

Food quality and pest control, inspections of eating houses, lodging and boarding houses, itinerant food vendors, offensive trade, and any other outlays concerned with general health inspections and administration services provided by the Council.

#### **EDUCATION AND WELFARE**

To provide services to disadvantaged persons, the elderly, children and youth.

Operation, improvements and maintenance of pre-school facilities; assistance to playgroups and other voluntary services. Annual awards and prizes to Nabawa and Yuna Primary Schools.

#### HOUSING

To provide and maintain residential housing for staff, with the surplus available for private rental.

Collection of revenue and expenditure in respect of the administration and operation of residential housing for council staff. The expenditure is reallocated to the relevant programmes using staff duties as a basis.

#### COMMUNITY AMENITIES

To provide services required by the community.

Administration and operation of domestic refuse collection and disposal services, including delivery to a regional disposal site. Provision and maintenance of rubbish disposal sites. Collection and disposal of public litter bins, special rubbish clean ups, special litter enforcement and control. Includes administration and operation of foreshore protection project. Administration and operation of town planning and regional development services. These include planning control, the preparation of town planning development schemes, zoning and rezoning. Costs associated with resumption of land for recreational purposes. Hosting of a Natural Resource Management Officer to assist community groups and landowners.

#### RECREATION AND CULTURE

To establish and effectively manage infrastructure and resources which will help the social well being of the community.

Administration, provision and operation of public halls, community centre, sporting complex, ovals, swimming areas and beaches. Includes contributions towards operations, subsidies and improvements of sporting clubs, sporting facilities and recreational areas. Administration, provision and operation of local libraries and library services. Contributions towards heritage issues such as municipal inventory, local Historical society operations - museum development/improvement etc.

#### TRANSPORT

To provide safe, effective and efficient transport services to the community.

Construction and maintenance of streets, roads, bridges; cleaning and lighting of streets and maintenance of depots. Purchase of plant used predominantly for the construction and maintenance of streets, roads, bridges etc. Operations relating to the licensing or regulating of traffic under the control of the local government; includes vehicle registration and renewals facilities.

#### ECONOMIC SERVICES

To help promote the shire and its economic wellbeing.

Eradication of noxious weeds and control of vermin. The development, promotion, support etc. of tourism and area promotion to attract tourists. Administration, inspection and operations concerned with application of the building standards including examination, processing and inspections services, swimming pool inspections etc. Revenues and outlays associated with water supply - standards.

#### OTHER PROPERTY AND SERVICES

To monitor and control council's overheads operating accounts.

Administration, inspection, and operation of work carried out on property or services not under the care, control and management of the Council. These include road works on private property. Public Works Overheads - Overheads incurred as the result of the use of direct labour, which is subsequently apportioned to the appropriate works and services absorbing the total expenditure. Includes expenditure incurred in the maintenance and operation of plant, Council's hire rate absorbing the total expenditure of plant running costs and usage. The total salaries and wages incurred during the year is recorded here and allocated over the various works and services to which it relates

### **STATUTORY REPORTING PROGRAMS**

	Ref Note	Adopted Budget	YTD Budget (a)	YTD Actual (b)	Var. \$ (b)-(a)	Var. % (b)-(a)/(a)	Var.
		\$	\$	\$	\$	%	
Opening funding surplus / (deficit)	1(c)	1,339,356	1,339,356	1,339,358	2	0.00%	
Revenue from operating activities							
Governance		1,200	300	5	(295)	(98.33%)	
General purpose funding - general rates	6	2,937,703	2,937,703	2,937,002	(701)	(0.02%)	
General purpose funding - other		480,191	133,716	157,716	24,000	17.95%	<b>A</b>
Law, order and public safety		263,460	53,386	67,529	14,143	26.49%	<b>A</b>
Health		5,007	2,883	1,996	(887)	(30.77%)	
Community amenities		184,259	161,197	160,429	(768)	(0.48%)	
Recreation and culture Transport		1,057,644 619,546	20,019 258,416	131,966 237,981	111,947	559.20%	•
Economic services		23,430	8,525	3,719	(20,435) (4,806)	(7.91%) (56.38%)	
Other property and services		81,000	12,713	10,230	(2,483)	(19.53%)	
other property and services	-	5,653,440	3,588,858	3,708,573	119,715	(13.3370)	
Expenditure from operating activities		3,033,440	3,300,030	3,700,373	113,713		
Governance		(435,202)	(124,049)	(85,160)	38,889	31.35%	<b>A</b>
General purpose funding		(125,533)	(28,439)	(27,744)	695	2.44%	
Law, order and public safety		(399,952)	(108,919)	(80,194)	28,725	26.37%	<u> </u>
Health		(31,390)	(8,347)	(3,553)	4,794	57.43%	
Community amenities		(791,886)	(176,896)	(152,370)	24,526	13.86%	•
Recreation and culture		(1,156,790)	(458,963)	(219,943)	239,020	52.08%	_
Transport		(3,495,990)	(675,584)	(631,033)	44,551	6.59%	
Economic services							
		(371,471)	(79,139)	(78,999)	140	0.18%	
Other property and services	-	(59,999) ( <b>6,868,213</b> )	(32,874) (1,693,210)	34,276 (1,244,720)	67,150 448,490	204.26%	
		(1)	( ):::,	( ) , , ,	.,		
Non-cash amounts excluded from operating activities	1(a)	1,893,922	484,722	525,647	40,925	8.44%	
Amount attributable to operating activities		679,149	2,380,370	2,989,500	609,130		
Investing Activities							
Proceeds from non-operating grants, subsidies and contributions	14	1,528,260	589,422	331,197	(258,225)	(43.81%)	•
Proceeds from disposal of assets	7	126,000	0	0	0	0.00%	
Payments for property, plant and equipment and infrastructure	8	(3,917,804)	(296,527)	(450,683)	(154,156)	(51.99%)	•
Amount attributable to investing activities		(2,263,544)	292,895	(119,486)	(412,381)		
Financing Activities							
Proceeds from new debentures	9	240,000	240,000	0	(240,000)	(100.00%)	•
Transfer from reserves	11	378,000	378,000	0	(378,000)	(100.00%)	•
Payments for principal portion of lease liabilities	10	(7,686)	(1,900)	(1,900)	0	0.00%	
Repayment of debentures	9	0	0	(20,925)	(20,925)	0.00%	•
Transfer to reserves	11	(365,275)	(30)	(30)	0	0.00%	
Amount attributable to financing activities		245,039	616,070	(22,855)	(638,925)	5.5570	
Closing funding surplus / (deficit)	1(c)	0	4,628,691	4,186,517			
0	-(0)	•	.,,,	.,_30,0_7			

#### **KEY INFORMATION**

▲▼ Indicates a variance between Year to Date (YTD) Actual and YTD Actual data as per the adopted materiality threshold.

Refer to Note 16 for an explanation of the reasons for the variance.

The material variance adopted by Council for the 2021-22 year is \$10,000 or 10.00% whichever is the greater.

This statement is to be read in conjunction with the accompanying Financial Statements and notes.

# KEY TERMS AND DESCRIPTIONS FOR THE PERIOD ENDED 30 SEPTEMBER 2021

### **NATURE OR TYPE DESCRIPTIONS**

#### **REVENUE**

#### **RATES**

All rates levied under the *Local Government Act 1995*. Includes general, differential, specified area rates, minimum rates, interim rates, back rates, ex-gratia rates, less discounts and concessions offered. Exclude administration fees, interest on instalments, interest on arrears, service charges and sewerage rates.

#### **OPERATING GRANTS, SUBSIDIES AND CONTRIBUTIONS**

Refers to all amounts received as grants, subsidies and contributions that are not non-operating grants.

#### **NON-OPERATING GRANTS, SUBSIDIES AND CONTRIBUTIONS**

Amounts received specifically for the acquisition, construction of new or the upgrading of identifiable non financial assets paid to a local government, irrespective of whether these amounts are received as capital grants, subsidies, contributions or donations.

#### **REVENUE FROM CONTRACTS WITH CUSTOMERS**

Revenue from contracts with customers is recognised when the local government satisfies its performance obligations under the contract.

#### **FEES AND CHARGES**

Revenues (other than service charges) from the use of facilities and charges made for local government services, sewerage rates, rentals, hire charges, fee for service, photocopying charges, licences, sale of goods or information, fines, penalties and administration fees. Local governments may wish to disclose more detail such as rubbish collection fees, rental of property, fines and penalties, other fees and charges.

### SERVICE CHARGES

Service charges imposed under *Division 6 of Part 6 of the Local Government Act 1995*. *Regulation 54 of the Local Government (Financial Management) Regulations 1996* identifies these as television and radio broadcasting, underground electricity and neighbourhood surveillance services. Exclude rubbish removal charges. Interest and other items of a similar nature received from bank and investment accounts, interest on rate instalments, interest on rate arrears and interest on debtors.

#### INTEREST EARNINGS

Interest and other items of a similar nature received from bank and investment accounts, interest on rate instalments, interest on rate arrears and interest on debtors.

#### **OTHER REVENUE / INCOME**

Other revenue, which can not be classified under the above headings, includes dividends, discounts, rebates etc.

#### **PROFIT ON ASSET DISPOSAL**

Excess of assets received over the net book value for assets on their disposal.

#### **EXPENSES**

#### **EMPLOYEE COSTS**

All costs associate with the employment of person such as salaries, wages, allowances, benefits such as vehicle and housing, superannuation, employment expenses, removal expenses, relocation expenses, worker's compensation insurance, training costs, conferences, safety expenses, medical examinations, fringe benefit tax, etc.

#### **MATERIALS AND CONTRACTS**

All expenditures on materials, supplies and contracts not classified under other headings. These include supply of goods and materials, legal expenses, consultancy, maintenance agreements, communication expenses, advertising expenses, membership, periodicals, publications, hire expenses, rental, leases, postage and freight etc. Local governments may wish to disclose more detail such as contract services, consultancy, information technology, rental or lease expenditures.

#### **UTILITIES (GAS, ELECTRICITY, WATER, ETC.)**

Expenditures made to the respective agencies for the provision of power, gas or water. Exclude expenditures incurred for the reinstatement of roadwork on behalf of these agencies.

#### **INSURANCE**

All insurance other than worker's compensation and health benefit insurance included as a cost of employment.

#### LOSS ON ASSET DISPOSAL

Shortfall between the value of assets received over the net book Date prepared: All known transactions up to 31 August 2021

#### **DEPRECIATION ON NON-CURRENT ASSETS**

Depreciation expense raised on all classes of assets.

#### **INTEREST EXPENSES**

Interest and other costs of finance paid, including costs of finance for loan debentures, overdraft accommodation and refinancing expenses.

#### OTHER EXPENDITURE

Statutory fees, taxes, allowance for impairment of assets, member's fees or State taxes. Donations and subsidies made to community groups.

### **BY NATURE OR TYPE**

	Ref Note	Adopted Budget	YTD Budget (a)	YTD Actual (b)	Var. \$ (b)-(a)	Var. % (b)-(a)/(a)	Var.
		\$	\$	\$	\$	%	
Opening funding surplus / (deficit)	1(c)	1,339,356	1,339,356	1,339,358	2	0.00%	
Revenue from operating activities							
Rates	6	2,937,703	2,937,703	2,937,002	(701)	(0.02%)	
Operating grants, subsidies and contributions	13	2,183,640	442,504	524,296	81,792	18.48%	<b>A</b>
Fees and charges		305,236	196,363	205,970	9,607	4.89%	
Interest earnings		13,475	6,687	7,069	382	5.71%	
Other revenue		153,380	5,602	34,236	28,634	511.14%	_
Profit on disposal of assets	7	60,006	0	0	0	0.00%	
		5,653,440	3,588,859	3,708,573	119,714		
Expenditure from operating activities							
Employee costs		(2,246,397)	(474,307)	(383,678)	90,629	19.11%	<b>A</b>
Materials and contracts		(2,306,138)	(591,137)	(203,491)	387,646	65.58%	<b>A</b>
Utility charges		(52,103)	(9,518)	(6,732)	2,786	29.27%	
Depreciation on non-current assets		(1,938,889)	(484,722)	(525,647)	(40,925)	(8.44%)	
Interest expenses		(3,336)	(1,180)	(418)	762	64.58%	
Insurance expenses		(184,419)	(121,949)	(118,951)	2,998	2.46%	
Other expenditure		(136,931)	(10,398)	(5,803)	4,595	44.19%	
Loss on disposal of assets	7	0	0	0	0	0.00%	
		(6,868,213)	(1,693,211)	(1,244,720)	448,491		
Non-cash amounts excluded from operating activities	1(a)	1,893,922	484,722	525,647	40,925	8.44%	
Amount attributable to operating activities		679,149	2,380,370	2,989,500	609,130		
Investing activities							
Proceeds from non-operating grants, subsidies and contributions	14	1,528,260	589,422	331,197	(258,225)	(43.81%)	•
Proceeds from disposal of assets	7	126,000	0	0	0	0.00%	
Payments for property, plant and equipment	8	(3,917,804)	(296,527)	(450,683)	(154,156)	(51.99%)	•
		(2,263,544)	292,895	(119,486)	(412,381)		
Amount attributable to investing activities		(2,263,544)	292,895	(119,486)	(412,381)		
Financing Activities							
Proceeds from new debentures	9	240,000	240,000	0	(240,000)	(100.00%)	•
Transfer from reserves	11	378,000	378,000	0	(378,000)	(100.00%)	•
Payments for principal portion of lease liabilities	10	(7,686)	(1,900)	(1,900)	0	0.00%	
Repayment of debentures	9	0	0	(20,925)	(20,925)	0.00%	•
Transfer to reserves	11	(365,275)	(30)	(30)	0	0.00%	
Amount attributable to financing activities		245,039	616,070	(22,855)	(638,925)		
Closing funding surplus / (deficit)	1(c)	0	4,628,691	4,186,517			

#### KEY INFORMATION

▲▼ Indicates a variance between Year to Date (YTD) Actual and YTD Actual data as per the adopted materiality threshold.

Refer to Note 16 for an explanation of the reasons for the variance.

 $This \ statement \ is \ to \ be \ read \ in \ conjunction \ with \ the \ accompanying \ Financial \ Statements \ and \ Notes.$ 

# MONTHLY FINANCIAL REPORT FOR THE PERIOD ENDED 30 SEPTEMBER 2021

### **BASIS OF PREPARATION**

#### **BASIS OF PREPARATION**

The financial report has been prepared in accordance with Australian Accounting Standards (as they apply to local governments and not-for-profit entities) and interpretations of the Australian Accounting Standards Board, and the *Local Government Act 1995* and accompanying regulations.

The *Local Government Act 1995* and accompanying Regulations take precedence over Australian Accounting Standards where they are inconsistent.

The Local Government (Financial Management) Regulations 1996 specify that vested land is a right-of-use asset to be measured at cost. All right-of-use assets (other than vested improvements) under zero cost concessionary leases are measured at zero cost rather than at fair value. The exception is vested improvements on concessionary land leases such as roads, buildings or other infrastructure which continue to be reported at fair value, as opposed to the vested land which is measured at zero cost. The measurement of vested improvements at fair value is a departure from AASB 16 which would have required the Shire to measure any vested improvements at zero cost.

Accounting policies which have been adopted in the preparation of this financial report have been consistently applied unless stated otherwise. Except for cash flow and rate setting information, the financial report has been prepared on the accrual basis and is based on historical costs, modified, where applicable, by the measurement at fair value of selected non-current assets, financial assets and liabilities.

#### THE LOCAL GOVERNMENT REPORTING ENTITY

All funds through which the Shire controls resources to carry on its functions have been included in the financial statements forming part of this financial report.

In the process of reporting on the local government as a single unit, all transactions and balances between those funds (for example, loans and transfers between funds) have been eliminated.

All monies held in the Trust Fund are excluded from the financial statements. A separate statement of those monies appears at Note 15 to these financial statements.

#### SIGNIFICANT ACCOUNTING POLICES

#### **CRITICAL ACCOUNTING ESTIMATES**

The preparation of a financial report in conformity with Australian Accounting Standards requires management to make judgements, estimates and assumptions that effect the application of policies and reported amounts of assets and liabilities, income and expenses.

The estimates and associated assumptions are based on historical experience and various other factors that are believed to be reasonable under the circumstances; the results of which form the basis of making the judgements about carrying values of assets and liabilities that are not readily apparent from other sources. Actual results may differ from these estimates.

#### **GOODS AND SERVICES TAX**

Revenues, expenses and assets are recognised net of the amount of GST, except where the amount of GST incurred is not recoverable from the Australian Taxation Office (ATO). Receivables and payables are stated inclusive of GST receivable or payable. The net amount of GST recoverable from, or payable to, the ATO is included with receivables or payables in the statement of financial position. Cash flows are presented on a gross basis. The GST components of cash flows arising from investing or financing activities which are recoverable from, or payable to, the ATO are presented as operating cash flows.

#### **ROUNDING OFF FIGURES**

All figures shown in this statement are rounded to the nearest dollar.

#### PREPARATION TIMING AND REVIEW

Date prepared: All known transactions up to 30th of September 2021

**VTD** 

VTD

### (a) Non-cash items excluded from operating activities

The following non-cash revenue and expenditure has been excluded from operating activities within the Statement of Financial Activity in accordance with Financial Management Regulation 32.

Movement in pensioner deferred rates (non-current)		Notes	Adopted Budget	YTD Budget (a)	YTD Actual (b)
Adjustments to operating activities  Less: Profit on asset disposals Movement in inventory (non-current) Movement in inease liabilities (non-current) Movement in interprovisions (non-current) Movement in tonther provisions (non-current) Movement in tonther provisions (non-current) Add: Loss on asset disposals 7 0 0 0 Add: Loss on revaluation of non current assets Add: Cepreciation on assets 1, 1938,889 484,722 525,64 Add: Depreciation on assets 4, 1938,889 484,722 525,64 Add: Depreciation on assets Adjustments to net current assets in the Statement of Financial Activity  The following current assets sued in the Statement of Financial Activity  The following current assets used in the Statement of Financial Activity in accordance with Financial Management Regulation Activity in accordance with Financial Management Regulation  Add: Borrowings  2 to agree to the surplus/(deficit) after imposition of general rates.  Adjustments to net current assets  Less: Reserves - restricted cash  11 (1,160,486) Year  Add: Borrowings  9 42,125 156,747 21,22 Add: Provisions - employee  12 115,715 423,049 48,05 Add: Derovings  9 42,125 156,747 21,22 Add: Provisions - employee  12 115,715 423,049 48,05 Add: Lease liabilities 10 7,686 0 0 5,78 Total adjustments to net current assets  2 3,786,799 3,907,560 5,782,77 Add: Borrowings  1 3,786,799 3,907,560 5,782,77 Add: Borrowings  2 3,786,799 3,907,590 5,782,77 Add: Borrowings  3 8,380 13,500 1355,24  1,085,471  Ess: Current liabilities  10 (7,686) 0 0 65,741  Lease liabilities 11 (1,09,946) (1,09,460) (1,09,494) (1,085,471)  1,085,471  1,085,471  1,085,471  1,085,471  1,085,471  1,085,471  1,085,471  1,085,471  1,085,471  1,085,471  1,085,471  1,085,471  1,085,471  1,085,471  1,085,471  1,085,471  1,085,471  1,085,471  1,085,471  1,085,4	Non-cash items excluded from operating activities				
Cass: Profit on asset disposals			\$	\$	\$
Movement in pensioner deferred rates (non-current)	•			_	
Movement in inventory (non-current)		7	(60,006)	0	(
Movement in employee benefit provisions (non-current)			0	0	(
Movement in contract liabilities (non-current)         0         0           Movement in lease liabilities (non-current)         0         0           Movement in lease liabilities (non-current)         0         0           Movement in lease liabilities (non-current)         0         0           Add: Loss on asset disposals         7         0         0           Add: Description on assets         1,938,889         484,722         525,64           Total non-cash items excluded from operating activities         1,893,922         484,722         525,64           Adjustments to net current assets in the Statement of Financial Activity         Last         This Time         Year           The following current assets used in the Statement of Financial Activity in accordance with Financial Management Regulation         Last         This Time         Year           32 to agree to the surplus/(deficit) after imposition of general rates.         30 June 2021         30 September 2020         30 September 2020           Adjustments to net current assets         11         (1,160,486)         (875,291)         (1,160,514           Add: Borrowings         9         42,125         156,747         21,26           Add: Provisions - employee         12         115,715         423,049         48,05           Add: Lease liabilities <td>, ,</td> <td></td> <td>0</td> <td>0</td> <td>(</td>	, ,		0	0	(
Movement in lease liabilities (non-current)         0         0           Movement in other provisions (non-current)         0         0           Add: Loss on asset disposals         7         0         0           Add: Loss on revaluation of non current assets         1,938,889         484,722         525,64           Total non-cash items excluded from operating activities         1,893,922         484,722         525,64           Adjustments to net current assets in the Statement of Financial Activity         Last         This Time         Year           The following current assets used in the Statement of Financial Activity in accordance with Financial Management Regulation         Closing         Year         Last         to           Activity in accordance with Financial Management Regulation         20 to agree to the surplus/(deficit) after imposition of general rates.         30 June 2021         30 September 2020         30 September 2020           Add: Borrowings         9         42,125         156,747         21,20           Add: Brorisions - employee         12         115,715         423,049         48,05           Add: Provisions - employee         12         115,715         423,049         48,05           Add: case liabilities         10         7,686         0         5,78           Total adjustments to net cur	Movement in employee benefit provisions (non-current)		15,039	0	
Movement in other provisions (non-current)         0         0           Add: Loss on asset disposals         7         0         0           Add: Loss on revaluation of non current assets         0         0         0           Add: Depreciation on assets         1,938,889         484,722         525,64           Total non-cash items excluded from operating activities         1,893,922         484,722         525,64           Adjustments to net current assets in the Statement of Financial Activity         Last         This Time         Year           The following current assets and liabilities have been excluded from the net current assets used in the Statement of Financial         Year         Last         This Time         Year           Activity in accordance with Financial Management Regulation         Closing         Year         Date           32 to agree to the surplus/(deficit) after imposition of general rates.         30 June 2021         30 September 2020         30 September 2020           Add: Esser: Reserves - restricted cash         11         (1,160,486)         (875,291)         (1,160,514           Add: Esser: Reserves - restricted cash         11         (1,160,486)         (875,291)         41,065,141           Add: Lease liabilities         10         7,686         0         5,782           Total adjustments to net	Movement in contract liabilities (non-current)		0	0	
Add: Loss on asset disposals         7         0         0           Add: Loss on revaluation of non current assets         1,938,889         484,722         525,64           Total non-cash items excluded from operating activities         1,893,922         484,722         525,64           Adjustments to net current assets in the Statement of Financial Activity         Last         This Time         Year           The following current assets used in the Statement of Financial Activity in accordance with Financial Management Regulation         Last         This Time         Year           Activity in accordance with Financial Management Regulation         Closing         Year         Date           32 to agree to the surplus/(deficit) after imposition of general rates.         30 June 2021         30 September 2020         30 September 2020           Addis Provisions - employes         11         (1,160,486)         (875,291)         (1,160,514           Add: Provisions - employee         12         115,715         423,049         48,055           Add: Drovisions - employee         12         115,715         423,049         48,055           Total adjustments to net current assets         (994,960)         (295,495)         (1,085,475)           Net current assets used in the Statement of Financial Activity         2         3,786,799         3,907,560	Movement in lease liabilities (non-current)		0	0	
Add: Loss on revaluation of non current assets         0         0         0         Add: Depreciation on assets         1,938,899         484,722         525,64           Total non-cash items excluded from operating activities         1,893,922         484,722         525,64           Adjustments to net current assets in the Statement of Financial Activity         Last This Time Vear This Time Total Activity in accordance with Financial Management Regulation         Last This Time Vear Last to Closing Vear Date           32 to agree to the surplus/(deficit) after imposition of general rates.         30 June 2021         30 September 2020         30 September 2020           Adjustments to net current assets         Less: Reserves - restricted cash         11         (1,160,486)         (875,291)         (1,160,514           Add: Borrowings         9         42,125         156,747         21,20           Add: Borrowings - employee         12         115,715         423,049         48,05           Add: Borrowings - employee         12         115,715         423,049         48,05           Total adjustments to net current assets         (994,960)         (295,495)         (1,085,472)           Total adjustments to net current assets         2         3,786,799         3,907,560         5,742,72           Rates receivable	Movement in other provisions (non-current)		0	0	
Add: Depreciation on assets         1,938,89         484,722         525,64           Total non-cash items excluded from operating activities         1,893,922         484,722         525,64           Adjustments to net current assets in the Statement of Financial Activity         Last         This Time         Year           From the net current assets used in the Statement of Financial Activity in accordance with Financial Management Regulation         20 June 2021         30 September 2020         30 September 2020           32 to agree to the surplus/(deficit) after imposition of general rates.         30 June 2021         30 September 2020         32 September 2020         30 September 2021         3	Add: Loss on asset disposals	7	0	0	
Total non-cash items excluded from operating activities   1,893,922   484,722   525,642	Add: Loss on revaluation of non current assets		0	0	
Adjustments to net current assets in the Statement of Financial Activity  The following current assets and liabilities have been excluded from the net current assets used in the Statement of Financial Activity in accordance with Financial Management Regulation  32 to agree to the surplus/(deficit) after imposition of general rates.  Adjustments to net current assets  Less: Reserves - restricted cash  Add: Borrowings  9 42,125 156,747 21,20  Add: Provisions - employee  12 115,715 423,049 48,05  Add: Lease liabilities  10 7,686 0 5,78  Total adjustments to net current assets  (994,960) (295,495) (1,085,47)  Net current assets used in the Statement of Financial Activity  Current assets  Cash and cash equivalents  2 3,786,799 3,907,560 5,742,72  Rates receivables  3 97,209 707,990 801,55  Receivables  3 97,209 707,990 801,55  Receivables  3 97,209 707,990 801,55  Receivables  3 83,580 13,500 185,24  Cher current assets  Securent liabilities  5 (1,009,026) (86,020) (393,42*  Less: Current liabilities  Payables  5 (1,009,026) (86,020) (393,42*  Borrowings  9 (42,125) (68,626) (21,20)  Contract liabilities  10 (7,686) 0 (55,781  Payables  10 (7,686) 0 (654,411  Less: Current liabilities  12 (394,118) (423,049) (394,114  Less: Total adjustments to net current assets  1(b) (994,960) (295,494) (1,085,472)	Add: Depreciation on assets		1,938,889	484,722	525,64
The following current assets and liabilities have been excluded from the net current assets used in the Statement of Financial Activity in accordance with Financial Management Regulation  32 to agree to the surplus/(deficit) after imposition of general rates.  Adjustments to net current assets  Less: Reserves - restricted cash Add: Borrowings 9 42,125 156,747 21,20 Add: Provisions - employee 12 115,715 423,049 48,05 Add: Lease liabilities 10 7,686 0 0 5,78 Total adjustments to net current assets  Cash and cash equivalents Cash and c	Total non-cash items excluded from operating activities		1,893,922	484,722	525,64
from the net current assets used in the Statement of Financial Activity in accordance with Financial Management Regulation         Year Closing         Last Vear Date           32 to agree to the surplus/(deficit) after imposition of general rates.           Adjustments to net current assets           Less: Reserves - restricted cash         11         (1,160,486)         (875,291)         (1,160,516)           Add: Provisions - employee         12         115,715         423,049         48,05           Add: Lease liabilities         10         7,686         0         5,78           Total adjustments to net current assets         (994,960)         (295,495)         (1,085,47)           Net current assets used in the Statement of Financial Activity           Current assets used in the Statement of Financial Activity           Current assets         2         3,786,799         3,907,560         5,742,72           Rates receivables         3         97,209         707,990         801,55           Receivables         3         83,580         13,500         185,24           Other current assets         4         5,141         4,221         11,42           Less: Current liabilities         5         (1,009,026)         (86,020)	Adjustments to net current assets in the Statement of Financia	al Activity			
Activity in accordance with Financial Management Regulation         Closing         Year         Date           32 to agree to the surplus/(deficit) after imposition of general rates.         30 June 2021         30 September 2020         30 September 2020           Adjustments to net current assets         Less: Reserves - restricted cash         11         (1,160,486)         (875,291)         (1,160,510)           Add: Borrowings         9         42,125         156,747         21,200           Add: Provisions - employee         12         115,715         423,049         48,05           Add: Lease liabilities         10         7,686         0         5,78           Total adjustments to net current assets         (994,960)         (295,495)         (1,085,47)           Net current assets used in the Statement of Financial Activity         Very current assets         2         3,786,799         3,907,560         5,742,72           Rates receivables         3         97,209         707,990         801,55           Receivables         3         83,580         13,500         185,24           Other current assets         4         5,141         4,221         11,42           Less: Current liabilities         5         (1,009,026)         (86,020)         (393,425)	The following current assets and liabilities have been excluded		Last	This Time	Year
30 June 2021   30 September 2020   30 Septem	•		Year	Last	to
Adjustments to net current assets Less: Reserves - restricted cash 11 (1,160,486) (875,291) (1,160,516 Add: Borrowings 9 42,125 156,747 21,20 Add: Provisions - employee 12 115,715 423,049 48,05 Add: Lease liabilities 10 7,686 0 5,78 Total adjustments to net current assets (994,960) (295,495) (1,085,47)  Net current assets used in the Statement of Financial Activity  Current assets used in the Statement of Financial Activity  Current assets 2 3,786,799 3,907,560 5,742,72 Rates receivables 3 97,209 707,990 801,55 Receivables 3 83,580 13,500 185,24 Other current assets 4 5,141 4,221 11,42 Less: Current liabilities  Payables 5 (1,009,026) (86,020) (393,425 12 (185,456) 0 (654,416 Lease liabilities 12 (185,456) 0 (654,416 Lease liabilities 10 (7,686) 0 (5,786 Provisions 12 (394,118) (423,049) (394,118 Less: Total adjustments to net current assets 1(b) (994,960) (295,494) (1,085,477)	Activity in accordance with Financial Management Regulation		Closing	Year	Date
Less: Reserves - restricted cash       11       (1,160,486)       (875,291)       (1,160,514)         Add: Borrowings       9       42,125       156,747       21,20         Add: Provisions - employee       12       115,715       423,049       48,05         Add: Lease liabilities       10       7,686       0       5,78         Total adjustments to net current assets       (994,960)       (295,495)       (1,085,472)         Net current assets used in the Statement of Financial Activity         Current assets         Cash and cash equivalents       2       3,786,799       3,907,560       5,742,72         Rates receivables       3       97,209       707,990       801,55         Receivables       3       83,580       13,500       185,24         Other current assets       4       5,141       4,221       11,42         Less: Current liabilities       5       (1,009,026)       (86,020)       (393,425)         Borrowings       9       (42,125)       (68,626)       (21,20)         Contract liabilities       12       (185,456)       0       (654,416)         Lease liabilities       10       (7,686)       0       (5,786)         Provisio	32 to agree to the surplus/(deficit) after imposition of general rates		30 June 2021	30 September 2020	30 September 2022
Add: Borrowings       9       42,125       156,747       21,20         Add: Provisions - employee       12       115,715       423,049       48,05         Add: Lease liabilities       10       7,686       0       5,78         Total adjustments to net current assets       (994,960)       (295,495)       (1,085,477)         Net current assets used in the Statement of Financial Activity         Current assets used in the Statement of Financial Activity         Current assets         Cash and cash equivalents       2       3,786,799       3,907,560       5,742,72         Rates receivables       3       97,209       707,990       801,55         Receivables       3       83,580       13,500       185,24         Other current assets       4       5,141       4,221       11,42         Less: Current liabilities       5       (1,009,026)       (86,020)       (393,425)         Borrowings       9       (42,125)       (68,626)       (21,205)         Contract liabilities       12       (185,456)       0       (654,410)         Lease liabilities       10       (7,686)       0       (5,780)         Provisions       12       (394,118)       <	Adjustments to net current assets				
Add: Borrowings       9       42,125       156,747       21,20         Add: Provisions - employee       12       115,715       423,049       48,05         Add: Lease liabilities       10       7,686       0       5,78         Total adjustments to net current assets       (994,960)       (295,495)       (1,085,477)         Net current assets used in the Statement of Financial Activity         Current assets used in the Statement of Financial Activity         Current assets         Cash and cash equivalents       2       3,786,799       3,907,560       5,742,72         Rates receivables       3       97,209       707,990       801,55         Receivables       3       83,580       13,500       185,24         Other current assets       4       5,141       4,221       11,42         Less: Current liabilities       5       (1,009,026)       (86,020)       (393,425)         Borrowings       9       (42,125)       (68,626)       (21,205)         Contract liabilities       12       (185,456)       0       (654,410)         Lease liabilities       10       (7,686)       0       (5,780)         Provisions       12       (394,118)       <	Less: Reserves - restricted cash	11	(1,160,486)	(875,291)	(1,160,516
Add: Provisions - employee       12       115,715       423,049       48,05         Add: Lease liabilities       10       7,686       0       5,78         Total adjustments to net current assets       (994,960)       (295,495)       (1,085,477)         Net current assets used in the Statement of Financial Activity         Current assets         Cash and cash equivalents       2       3,786,799       3,907,560       5,742,72         Rates receivables       3       97,209       707,990       801,55         Receivables       3       83,580       13,500       185,24         Other current assets       4       5,141       4,221       11,42         Less: Current liabilities       5       (1,009,026)       (86,020)       (393,425)         Borrowings       9       (42,125)       (68,626)       (21,205)         Contract liabilities       12       (185,456)       0       (654,410)         Lease liabilities       10       (7,686)       0       (5,786)         Provisions       12       (394,118)       (423,049)       (394,118)         Less: Total adjustments to net current assets       1(b)       (994,960)       (295,494)       (1,085,477) <td>Add: Borrowings</td> <td>9</td> <td>42,125</td> <td>156,747</td> <td>21,20</td>	Add: Borrowings	9	42,125	156,747	21,20
Add: Lease liabilities       10       7,686       0       5,78         Total adjustments to net current assets       (994,960)       (295,495)       (1,085,477)         Net current assets used in the Statement of Financial Activity         Current assets       2       3,786,799       3,907,560       5,742,72         Rates receivables       3       97,209       707,990       801,55         Receivables       3       83,580       13,500       185,24         Other current assets       4       5,141       4,221       11,42         Less: Current liabilities       5       (1,009,026)       (86,020)       (393,425)         Borrowings       9       (42,125)       (68,626)       (21,205)         Contract liabilities       12       (185,456)       0       (654,416)         Lease liabilities       10       (7,686)       0       (5,786)         Provisions       12       (394,118)       (423,049)       (394,118)         Less: Total adjustments to net current assets       1(b)       (994,960)       (295,494)       (1,085,477)		12	115,715		
Net current assets used in the Statement of Financial Activity         (994,960)         (295,495)         (1,085,472)           Current assets         Cash and cash equivalents         2         3,786,799         3,907,560         5,742,727           Rates receivables         3         97,209         707,990         801,55           Receivables         3         83,580         13,500         185,24           Other current assets         4         5,141         4,221         11,42           Less: Current liabilities         5         (1,009,026)         (86,020)         (393,425)           Payables         5         (1,009,026)         (86,020)         (393,425)           Contract liabilities         9         (42,125)         (68,626)         (21,205)           Contract liabilities         12         (185,456)         0         (654,410)           Lease liabilities         10         (7,686)         0         (5,780)           Provisions         12         (394,118)         (423,049)         (394,118)           Less: Total adjustments to net current assets         1(b)         (994,960)         (295,494)         (1,085,472)		10	7,686		
Current assets         Cash and cash equivalents       2       3,786,799       3,907,560       5,742,72         Rates receivables       3       97,209       707,990       801,55         Receivables       3       83,580       13,500       185,24         Other current assets       4       5,141       4,221       11,42         Less: Current liabilities       5       (1,009,026)       (86,020)       (393,425)         Borrowings       9       (42,125)       (68,626)       (21,205)         Contract liabilities       12       (185,456)       0       (654,416)         Lease liabilities       10       (7,686)       0       (5,786)         Provisions       12       (394,118)       (423,049)       (394,118)         Less: Total adjustments to net current assets       1(b)       (994,960)       (295,494)       (1,085,477)	Total adjustments to net current assets	•	(994,960)	(295,495)	
Cash and cash equivalents       2       3,786,799       3,907,560       5,742,72         Rates receivables       3       97,209       707,990       801,55         Receivables       3       83,580       13,500       185,24         Other current assets       4       5,141       4,221       11,42         Less: Current liabilities       5       (1,009,026)       (86,020)       (393,425)         Borrowings       9       (42,125)       (68,626)       (21,205)         Contract liabilities       12       (185,456)       0       (654,416)         Lease liabilities       10       (7,686)       0       (5,786)         Provisions       12       (394,118)       (423,049)       (394,118)         Less: Total adjustments to net current assets       1(b)       (994,960)       (295,494)       (1,085,477)	Net current assets used in the Statement of Financial Activity				
Rates receivables       3       97,209       707,990       801,55         Receivables       3       83,580       13,500       185,24         Other current assets       4       5,141       4,221       11,42         Less: Current liabilities       Value         Payables       5       (1,009,026)       (86,020)       (393,425)         Borrowings       9       (42,125)       (68,626)       (21,205)         Contract liabilities       12       (185,456)       0       (654,410)         Lease liabilities       10       (7,686)       0       (5,780)         Provisions       12       (394,118)       (423,049)       (394,118)         Less: Total adjustments to net current assets       1(b)       (994,960)       (295,494)       (1,085,477)	Current assets				
Receivables       3       83,580       13,500       185,24         Other current assets       4       5,141       4,221       11,42         Less: Current liabilities       Use of the current assets         Payables       5       (1,009,026)       (86,020)       (393,429)         Borrowings       9       (42,125)       (68,626)       (21,200)         Contract liabilities       12       (185,456)       0       (654,410)         Lease liabilities       10       (7,686)       0       (5,780)         Provisions       12       (394,118)       (423,049)       (394,118)         Less: Total adjustments to net current assets       1(b)       (994,960)       (295,494)       (1,085,477)	Cash and cash equivalents	2	3,786,799	3,907,560	5,742,72
Other current assets       4       5,141       4,221       11,42         Less: Current liabilities       5       (1,009,026)       (86,020)       (393,429)         Borrowings       9       (42,125)       (68,626)       (21,200)         Contract liabilities       12       (185,456)       0       (654,410)         Lease liabilities       10       (7,686)       0       (5,780)         Provisions       12       (394,118)       (423,049)       (394,118)         Less: Total adjustments to net current assets       1(b)       (994,960)       (295,494)       (1,085,477)	Rates receivables	3	97,209	707,990	801,55
Less: Current liabilities         Payables       5       (1,009,026)       (86,020)       (393,425)         Borrowings       9       (42,125)       (68,626)       (21,205)         Contract liabilities       12       (185,456)       0       (654,410)         Lease liabilities       10       (7,686)       0       (5,780)         Provisions       12       (394,118)       (423,049)       (394,118)         Less: Total adjustments to net current assets       1(b)       (994,960)       (295,494)       (1,085,477)	Receivables	3	83,580	13,500	185,24
Payables       5       (1,009,026)       (86,020)       (393,429)         Borrowings       9       (42,125)       (68,626)       (21,200)         Contract liabilities       12       (185,456)       0       (654,410)         Lease liabilities       10       (7,686)       0       (5,780)         Provisions       12       (394,118)       (423,049)       (394,118)         Less: Total adjustments to net current assets       1(b)       (994,960)       (295,494)       (1,085,477)	Other current assets	4	5,141	4,221	11,42
Borrowings       9       (42,125)       (68,626)       (21,202)         Contract liabilities       12       (185,456)       0       (654,410)         Lease liabilities       10       (7,686)       0       (5,780)         Provisions       12       (394,118)       (423,049)       (394,118)         Less: Total adjustments to net current assets       1(b)       (994,960)       (295,494)       (1,085,477)	Less: Current liabilities				
Borrowings       9       (42,125)       (68,626)       (21,202)         Contract liabilities       12       (185,456)       0       (654,416)         Lease liabilities       10       (7,686)       0       (5,786)         Provisions       12       (394,118)       (423,049)       (394,118)         Less: Total adjustments to net current assets       1(b)       (994,960)       (295,494)       (1,085,477)	Payables	5	(1,009,026)	(86,020)	(393,429
Contract liabilities       12       (185,456)       0       (654,410)         Lease liabilities       10       (7,686)       0       (5,786)         Provisions       12       (394,118)       (423,049)       (394,118)         Less: Total adjustments to net current assets       1(b)       (994,960)       (295,494)       (1,085,477)	Borrowings	9	(42,125)	(68,626)	
Lease liabilities       10       (7,686)       0       (5,786)         Provisions       12       (394,118)       (423,049)       (394,118)         Less: Total adjustments to net current assets       1(b)       (994,960)       (295,494)       (1,085,472)	-		, , ,		(654,410
Provisions       12       (394,118)       (423,049)       (394,118)         Less: Total adjustments to net current assets       1(b)       (994,960)       (295,494)       (1,085,473)				0	(5,786
Less: Total adjustments to net current assets 1(b) (994,960) (295,494) (1,085,473				_	
	Closing funding surplus / (deficit)	-(-/	1,339,358	3,760,082	

### **CURRENT AND NON-CURRENT CLASSIFICATION**

In the determination of whether an asset or liability is current or non-current, consideration is given to the time when each asset or liability is expected to be settled. Unless otherwise stated assets or liabilities are classified as current if expected to be settled within the next 12 months, being the Council's operational cycle.

				Total	
Description	Classification	Unrestricted	Restricted	Cash	Trust Institution
		\$	\$	\$	\$
Cash on hand					
Municipal Account	Cash and cash equivalents	656,043	0	656,043	Westpac Banking Corporation
Petty Cash	Cash and cash equivalents	700	0	700	Westpac Banking Corporation
Municipal Investment Account	Cash and cash equivalents	3,925,463	0	3,925,463	Westpac Banking Corporation
Leave Reserve	Cash and cash equivalents	0	115,718	115,718	Westpac Banking Corporation
Water Strategy Reserve	Cash and cash equivalents	0	14,245	14,245	Westpac Banking Corporation
Plant/Light Vehicle Reserve	Cash and cash equivalents	0	547,225	547,225	Westpac Banking Corporation
Computer & Office Equipment Reserve	Cash and cash equivalents	0	39,765	39,765	Westpac Banking Corporation
Legal Reserve	Cash and cash equivalents	0	40,037	40,037	Westpac Banking Corporation
Land Development Reserve	Cash and cash equivalents	0	52,103	52,103	Westpac Banking Corporation
Infrastructure Reserve	Cash and cash equivalents	0	167,228	167,228	Westpac Banking Corporation
Building Reserve	Cash and cash equivalents	0	184,195	184,195	Westpac Banking Corporation
Trust Account	Cash and cash equivalents	0	0		171,398 Westpac Banking Corporation
Total		4,582,205	1,160,516	5,742,721	171,398
Comprising					
Cash and cash equivalents		4,582,205	1,160,516	5,742,721	171,398
		4,582,205	1,160,516	5,742,721	171,398

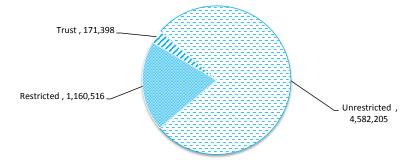
#### KEY INFORMATION

Cash and cash equivalents include cash on hand, cash at bank, deposits available on demand with banks and other short term highly liquid investments with original maturities of three months or less that are readily convertible to known amounts of cash and which are subject to an insignificant risk of changes in value and bank overdrafts. Bank overdrafts are reported as short term borrowings in current liabilities in the statement of net current assets.

The local government classifies financial assets at amortised cost if both of the following criteria are met:

- the asset is held within a business model whose objective is to collect the contractual cashflows, and
- the contractual terms give rise to cash flows that are solely payments of principal and interest.

Financial assets at amortised cost held with registered financial institutions are listed in this note other financial assets at amortised cost are provided in Note 4 - Other assets.

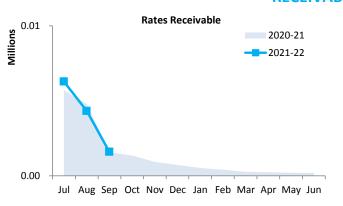


#### NOTES TO THE STATEMENT OF FINANCIAL ACTIVITY

#### FOR THE PERIOD ENDED 30 SEPTEMBER 2021

# OPERATING ACTIVITIES NOTE 3 RECEIVABLES

Rates receivable	30 Jun 2021	30 Sep 2021
	\$	\$
Opening arrears previous years	89,683	97,209
Levied this year	2,854,496	2,937,002
Less - collections to date	(2,846,970)	2,232,661
Equals current outstanding	97,209	801,550
Net rates collectable	97,209	801,550
% Collected	96.7%	73.6%

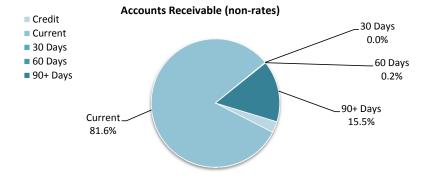


Receivables - general	Credit	Current	30 Days		60 Days	60 Days 90+ Days	
	\$	\$	\$		\$	\$	\$
Receivables - general	(4,117)	119,290		0	232	22,630	138,035
Percentage	(3.0%)	86.4%		0%	0.2%	16.4%	
Balance per trial balance							
Sundry receivable							138,035
GST receivable							20,821
ESL receivable							26,384
Total receivables general outstanding							185,240

Amounts shown above include GST (where applicable)

#### **KEY INFORMATION**

Trade and other receivables include amounts due from ratepayers for unpaid rates and service charges and other amounts due from third parties for goods sold and services performed in the ordinary course of business. Receivables expected to be collected within 12 months of the end of the reporting period are classified as current assets. All other receivables are classified as non-current assets. Collectability of trade and other receivables is reviewed on an ongoing basis. Debts that are known to be uncollectible are written off when identified. An allowance for impairment of receivables is raised when there is objective evidence that they will not be collectible.



# OPERATING ACTIVITIES NOTE 4 OTHER CURRENT ASSETS

Other current assets	Opening Balance 1 July 2021	Asset Increase	Asset Reduction 30	Closing Balance O September 202:	
	\$	\$	\$	\$	
Inventory					
Stock on hand	5,141	83	(2,184)	3,040	
Other current assets					
Prepayments	8,382	0	0	8,382	
Total other current assets	13,523	83	(2,184)	11,422	

Amounts shown above include GST (where applicable)

#### Inventory

Inventories are measured at the lower of cost and net realisable value.

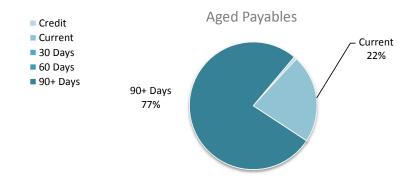
Net realisable value is the estimated selling price in the ordinary course of business less the estimated costs of completion and the estimated costs necessary to make the sale.

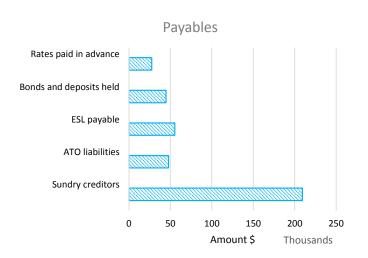
Payables - general	Credit	Current	30 Days	60 Days	90+ Days	Total
	\$	\$	\$	\$	\$	\$
Payables - general	(1,566)	47,616	0	0	163,230	209,281
Percentage	-0.7%	22.8%	0%	0%	78%	
Balance per trial balance						
Sundry creditors						209,281
ATO liabilities						47,829
ESL payable						55,343
Accrued expenditure						8,730
Bonds and deposits held						44,754
Rates paid in advance						27,492
Total payables general outstanding						393,429

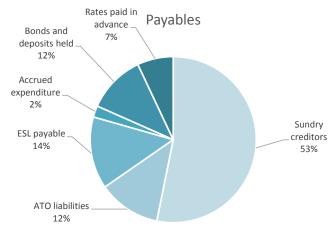
Amounts shown above include GST (where applicable)

#### **KEY INFORMATION**

Trade and other payables represent liabilities for goods and services provided to the Shire that are unpaid and arise when the Shire becomes obliged to make future payments in respect of the purchase of these goods and services. The amounts are unsecured, are recognised as a current liability and are normally paid within 30 days of recognition.







General rate revenue					Bud	get			YT	TD Actual	
	Rate in	Number of	Rateable	Rate	Interim	Back	Total	Rate	Interim	Back	Total
	\$ (cents)	Properties	Value	Revenue	Rate	Rate	Revenue	Revenue	Rates	Rates	Revenue
RATE TYPE				\$	\$	\$	\$	\$	\$	\$	\$
Gross rental value											
General Rate GVR	0.094315	288	4,776,050	450,453	0	0	450,454	450,453	(700)	0	449,753
Unimproved value											
General Rate UV - Rural	0.010900	413	198,688,350	2,165,703	0	0	2,165,703	2,165,703	0	0	2,165,703
UV - Oakagee Industrial Estate	0.021000	2	8,826,000	185,346	0	0	185,346	185,346	0	0	185,346
Sub-Total		703	212,290,400	2,801,502	0	0	2,801,503	2,801,502	(700)	0	2,800,802
Minimum payment	Minimum \$										
Gross rental value	d: All known transaction	s up to 31 Augus	st 2021								
General Rate GVR	700	186		130,200	0	0	130,200	130,200	0	0	130,200
Unimproved value											
General Rate UV - Rural	400	15		6,000	0	0	6,000	6,000	0	0	6,000
Sub-total		201	0	136,200	0	0	136,200	136,200	0	0	136,200
Total general rates							2,937,703				2,937,002

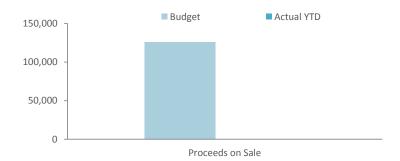
#### KEY INFORMATION

Prepaid rates are, until the taxable event for the rates has occurred, refundable at the request of the ratepayer. Rates received in advance give rise to a financial liability. On 1 July 2020 the prepaid rates were recognised as a financial asset and a related amount was recognised as a financial liability and no income was recognised. When the taxable event occurs the financial liability is extinguished and income recognised for the prepaid rates that have not been refunded.





			Budget				•	YTD Actual	
		Net Book				Net Book			
Asset Ref.	Asset description	Value	Proceeds	Profit	(Loss)	Value	Proceeds	Profit	(Loss)
		\$	\$	\$	\$	\$	\$	\$	\$
	Land - Freehold land								
100	Lot 26 & 27 CV Road	20,000	20,000	0	0	0	0	0	0
	Plant and equipment								
	Transport								
P23	Caterpillar Grader (2007)	43,194	90,000	46,806	0	0	0	0	0
P43	Ford Ranger PX (2013)	1,500	6,000	4,500	0	0	0	0	0
P48	Mazda BT50 (2014)	1,300	10,000	8,700	0	0	0	0	0
		65,994	126,000	60,006	0	0	0	0	0

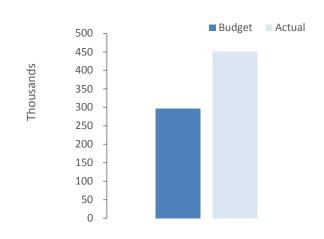


# INVESTING ACTIVITIES NOTE 8 CAPITAL ACQUISITIONS

	Adopt	ted		
Capital acquisitions	Budget	YTD Budget	YTD Actual	YTD Actual Variance
	\$	\$	\$	\$
Land and buildings	827,374	0	0	0
Furniture and equipment	15,000	0	0	0
Plant and equipment	902,600	0	0	0
Tools and equipment	37,000	0	0	0
Infrastructure - roads	2,135,830	296,527	450,683	154,156
Payments for Capital Acquisitions	3,917,804	296,527	450,683	154,156
Capital Acquisitions Funded By:				
	\$	\$	\$	\$
Capital grants and contributions	1,528,260	589,422	331,197	(258,225)
Borrowings	240,000	0	0	0
Lease liabilities	0	0	0	0
Other (disposals & C/Fwd)	126,000	0	0	0
Cash backed reserves				
Leave Reserve	0	0	0	0
Water Strategy Reserve	0	0	0	0
Plant/Light Vehicle Reserve	278,000	0	0	0
Unspent Grant Reserve	0	0	0	0
Computer & Office Equipment Reserve	0	0	0	0
Legal Reserve	0	0	0	0
Land Development Reserve	0	0	0	0
Infrastructure Reserve	0	0	0	0
Building Reserve	100,000	0	0	0
Contribution - operations	1,645,544	(292,895)	119,486	412,381
Capital funding total	3,917,804	296,527	450,683	154,156

### SIGNIFICANT ACCOUNTING POLICIES

All assets are initially recognised at cost. Cost is determined as the fair value of the assets given as consideration plus costs incidental to the acquisition. For assets acquired at no cost or for nominal consideration, cost is determined as fair value at the date of acquisition. The cost of non-current assets constructed by the local government includes the cost of all materials used in the construction, direct labour on the project and an appropriate proportion of variable and fixed overhead. Certain asset classes may be revalued on a regular basis such that the carrying values are not materially different from fair value. Assets carried at fair value are to be revalued with sufficient regularity to ensure the carrying amount does not differ materially from that determined using fair value at reporting date.



FINANCING ACTIVITIES

NOTE 9

BORROWINGS

#### **Repayments - borrowings**

					Prin	cipal	Princ	ipal	Inte	erest
Information on borrowings			New Lo	ans	Repay	ments	Outsta	inding	Repa	yments
Particulars	Loan No.	1 July 2021	Actual	Budget	Actual	Budget	Actual	Budget	Actual	Budget
		\$	\$	\$	\$	\$	\$	\$	\$	\$
Recreation and culture										
Bill Hemsley Park	98	42,125	0	0	20,925	20,925	21,201	21,201	556	556
Transport										
Replacement Grader	99	0	0	240,000	0	0	0	240,000	0	0
Total		42,125	0	240,000	20,925	20,925	21,201	261,201	556	556
Current borrowings		42,125					21,201			
Non-current borrowings		0					0			
		42,125					21,201			

All debenture repayments were financed by general purpose revenue.

#### New borrowings 2021-22

	Amount	Amount				Total				
	Borrowed	Borrowed				Interest	Interest	Amoun	t (Used)	Balance
Particulars	Actual	Budget	Institution	Loan Type	Term Years	& Charges	Rate	Actual	Budget	Unspent
	\$	\$				\$	%	\$	\$	\$
Replacement Grader	0	240,000	WA Treasury	Fixed Rate	5	0	1.2	0	0	0
	0	240,000				0		0	0	0

#### **KEY INFORMATION**

All loans and borrowings are initially recognised at the fair value of the consideration received less directly attributable transaction costs. After initial recognition, interest-bearing loans and borrowings are subsequently measured at amortised cost using the effective interest method. Fees paid on the establishment of loan facilities that are yield related are included as part of the carrying amount of the loans and borrowings.

FINANCING ACTIVITIES

NOTE 10

LEASE LIABILITIES

### **Movement in carrying amounts**

					Prin	cipal	Prin	cipal	Inte	erest
Information on leases			New I	.eases	Repay	ments	Outsta	anding	Repay	ments
Particulars	Lease No.	1 July 2021	Actual	Budget	Actual	Budget	Actual	Budget	Actual	Budget
		\$	\$	\$	\$	\$	\$	\$	\$	\$
Community amenities										
Nabawa Fuel Station	LE01	58,180	0	0	1,900	7,686	56,280	50,494	373	1,476
Total		58,180	0	0	1,900	7,686	56,280	50,494	373	1,476
Current lease liabilities		7,686					5,786			
Non-current lease liabilities		50,494					50,494			
		58,180					56,280			

All lease repayments were financed by general purpose revenue.

#### **KEY INFORMATION**

At inception of a contract, the Shire assesses if the contract contains or is a lease. A contract is, or contains, a lease if the contract conveys the right to control the use of an identified asset for a period of time in exchange for consideration. At the commencement date, a right of use asset is recognised at cost and lease liability at the present value of the lease payments that are not paid at that date. The lease payments are discounted using the interest rate implicit in the lease, if that rate can be readily determined. If that rate cannot be readily determined, the Shire uses its incremental borrowing rate.

All contracts classified as short-term leases (i.e. a lease with a remaining term of 12 months or less) and leases of low value assets are recognised as an operating expense on a straight-line basis over the term of the lease.

OPERATING ACTIVITIES

NOTE 11

CASH RESERVES

#### Cash backed reserve

		Budget	Actual	Budget	Actual	Budget	Actual	Budget	Actual YTD
	Opening	Interest	Interest	Transfers In	Transfers In	Transfers	<b>Transfers Out</b>	Closing	Closing
Reserve name	Balance	Earned	Earned	(+)	(+)	Out (-)	(-)	Balance	Balance
	\$	\$	\$	\$	\$	\$	\$	\$	\$
Leave Reserve	115,715	40	3	15,000	0	0	0	130,755	115,718
Water Strategy Reserve	14,245	5	0	0	0	0	0	14,250	14,245
Plant/Light Vehicle Reserve	547,211	80	14	150,000	0	(278,000)	0	419,291	547,225
Computer & Office Equipment Reserve	39,764	15	1	0	0	0	0	39,779	39,765
Legal Reserve	40,036	15	1	0	0	0	0	40,051	40,037
Land Development Reserve	52,101	20	2	20,000	0	0	0	72,121	52,103
Infrastructure Reserve	167,224	35	4	80,000	0	0	0	247,259	167,228
Building Reserve	184,190	65	5	100,000	0	(100,000)	0	184,255	184,195
	1,160,486	275	30	365,000	0	(378,000)	0	1,147,761	1,160,516

# OPERATING ACTIVITIES NOTE 12 OTHER CURRENT LIABILITIES

		Opening Balance	Liability transferred from/(to) non current	Liability Increase	Liability Reduction	Closing Balance
Other current liabilities	Note	1 July 2021			3	0 September 2021
		\$		\$	\$	\$
Other liabilities						
- Contract liabilities - Grant Funding		185,456	0	1,362,197	(893,243)	654,410
Total other liabilities		185,456	0	1,362,197	(893,243)	654,410
Provisions						
Provision for annual leave		208,511	0	0	0	208,511
Provision for long service leave		185,607	0	0	0	185,607
Total Provisions		394,118	0	0	0	394,118
Total other current liabilities		579,574	0	1,362,197	(893,243)	1,048,528
Amounts shown above include GST (where applicable)						

A breakdown of contract liabilities and associated movements is provided on the following pages at Note 13

#### KEY INFORMATION

#### **Provisions**

Provisions are recognised when the Shire has a present legal or constructive obligation, as a result of past events, for which it is probable that an outflow of economic benefits will result and that outflow can be reliably measured.

Provisions are measured using the best estimate of the amounts required to settle the obligation at the end of the reporting period.

#### **Employee benefits**

Provision is made for the Shire's obligations for short-term employee benefits. Short-term employee benefits are benefits (other than termination benefits) that are expected to be settled wholly before 12 months after the end of the annual reporting period in which the employees render the related service, including wages, salaries and sick leave. Short-term employee benefits are measured at the (undiscounted) amounts expected to be paid when the obligation is settled.

The Shire's obligations for short-term employee benefits such as wages, salaries and sick leave are recognised as a part of current trade and other payables in the calculation of net current assets.

#### Other long-term employee benefits

The Shire's obligations for employees' annual leave and long service leave entitlements are recognised as provisions in the statement of financial position.

Long-term employee benefits are measured at the present value of the expected future payments to be made to employees. Expected future payments incorporate anticipated future wage and salary levels, durations of service and employee departures and are discounted at rates determined by reference to market yields at the end of the reporting period on government bonds that have maturity dates that approximate the terms of the obligations. Any remeasurements for changes in assumptions of obligations for other long-term employee benefits are recognised in profit or loss in the periods in which the changes occur. The Shire's obligations for long-term employee benefits are presented as non-current provisions in its statement of financial position, except where the Shire does not have an unconditional right to defer settlement for at least 12 months after the end of the reporting period, in which case the obligations are presented as current provisions.

#### **Contract liabilities**

An entity's obligation to transfer goods or services to a customer for which the entity has received consideration (or the amount is due) from the customer. Grants to acquire or construct recognisable non-financial assets to identified specifications be constructed to be controlled by the Shire are recognised as a liability until such time as the Shire satisfies its obligations under the agreement.

	Unspent	operating gra	nt, subsidies a	and contribution	ons liability		grants, subsic	
Provider	Liability 1 July 2021	Increase in Liability	Decrease in Liability (As revenue)	Liability	Current Liability 30 Sep 2021	Adopted Budget Revenue	YTD Budget	YTD Revenue Actual
	\$	\$	\$	\$	\$	\$	\$	\$
perating grants and subsidies								
General purpose funding								
WA LG Grants Commission - Road Funding	0	67,933	(67,933)	0	0	241,604	60,401	67,933
WA LG Grants Commission - General Purpose	0	77,103	(77,103)	0	0	202,912	50,728	77,103
Law, order, public safety								
DFES Grant Funding	0	0	0	0	0	19,500	0	0
Various Other	169,855	148,203	(118,865)	199,193	199,193	217,960	49,786	31,256
Recreation and culture								
Various Other	15,602	0	(15,602)	0	0	730,874	0	0
Transport								
Mainroads WA Direct Grant Funding	0	137,540	(137,540)	0	0	137,540	137,540	137,540
Various Other	0	215,970	(98,892)	117,078	117,078	300,000	120,000	98,892
	185,456	646,749	(515,935)	316,271	316,271	1,850,390	418,455	412,724
perating contributions								
General purpose funding								
Ex Gratia Rates	0	0	0	0	0	10,000	10,000	0
Law, order, public safety								
Contributions & Reimbursements	0	0	0	0	0	14,400	3,600	2,400
Community amenities								
Dolby Creek Management Plan Income	0	0	0	0	0	1,000	0	0
Reimbursements & Sundry Income (Environment)	0	0	0	0	0	300	0	0
Cemetery Contributions	0	0	0	0	0	900	450	0
Recreation and culture								
Contributions & Reimbursements	0	0	0	0	0	154,150	0	0
Various Other	0	0	0	0	0	100,000	0	100,000
Transport								
Hudson Resources Contribution	0	0	0	0	0	12,500	0	0
Other property and services								
Diesel Fuel Rebates	0	0	0	0	0	40,000	9,999	9,172
	0	0	0	0	0	333,250	24,049	111,572

185,456

646,749

(515,935)

316,271

316,271

2,183,640

442,504

524,296

**TOTALS** 

	Unspent no	n operating g	rants, subsidie	s and contribu	tions liability	•	ng grants, suk ibutions reve	
Provider	Liability 1 July 2021	Increase in Liability	Decrease in Liability (As revenue)	Liability 30 Sep 2021	Current Liability 30 Sep 2021	Adopted Budget Revenue	YTD Budget	YTD Revenue Actual
	\$	\$	\$	\$	\$	\$	\$	\$
Non-operating grants and subsidies								
Recreation and culture								
Dept of LG - Beach Emergency Signage	0	1,137	(1,137)	0	0	0	0	1,137
Transport								
Mainroads WA Regional Road Funding	0	480,000	(141,860)	338,140	338,140	1,200,000	480,000	121,375
Roads to Recovery Funding	0	234,311	(234,311)	0	0	328,260	109,422	208,685
<b>TOTALS</b>	0	715,448	(377,308)	338,140	338,140	1,528,260	589,422	331,197

Funds held at balance date which are required by legislation to be credited to the trust fund and which are not included in the financial statements are as follows:

	Opening Balance	Amount	Amount	<b>Closing Balance</b>
Description	1 July 2021	Received	Paid	30 Sep 2021
	\$	\$	\$	\$
Bonds - Hall Hire	4,330	3,570	(3,570)	4,330
Nomination Deposits	0	320	0	320
Post Office Deposit	1,581	0	0	1,581
Contributions from Sub Divider	150,357	0	0	150,357
Refundable Deposit	11,580	0	(580)	11,000
CTF Levy	4,349	337	(4,003)	684
Building Commission	3,688	675	(3,091)	1,272
Unclaimed Monies	250	1,754	(250)	1,754
Standpipe Card Bond	100	0	0	100
	176,235	6,657	(11,494)	171,398

The material variance thresholds are adopted annually by Council as an indicator of whether the actual expenditure or revenue varies from the year to date Actual materially.

The material variance adopted by Council for the 2021-22 year is \$10,000 or 10.00% whichever is the greater.

				Explanation of variances
Reporting Program	Var. \$	Var. %	Timing	Permanent
	\$	%		
Revenue from operating activities				
General purpose funding - other	24,000	17.95%	<b>A</b>	Permanent Financial Asssistance Grants
Law, order and public safety	14,143	26.49%	<b>A</b>	Permanent Reimbursement Disaster Recovery TC Cyclone Seroja Shire asset works
Recreation and culture	111,947	559.20%	▲ Timing Variance	
Expenditure from operating activities				
Governance	38,889	31.35%	▲ Timing Variance	
Law, order and public safety	28,725	26.37%	▲ Timing Variance	
Community amenities	24,526	13.86%	▲ Timing Variance	
Recreation and culture	239,020	52.08%	▲ Timing Variance	
Other property and services	67,150	204.26%	▲ Timing Variance	
Investing activities				
Proceeds from non-operating grants, subsidies and contributions	(258,225)	(43.81%)	▼ Timing Variance	
Payments for property, plant and equipment and infrastructure	(154,156)	(51.99%)	▼ Timing Variance	
Financing activities				
Proceeds from new debentures	(240,000)	(100.00%)	▼ Timing Variance	
Transfer from reserves	(378,000)	(100.00%)	▼ Timing Variance	
Repayment of debentures	(20,925)	0.00%	▼ Timing Variance	

	Internal work	king documents Budget by Program		
	2021/2022	2021/2022	2021/2022	Last Years Acutal YTD
	Year to Date Actuals	Year to Date Budget	Full Year Original Budget	For the period ending
	30/09/2021	30/09/2021	30/06/2022	30-June-2021
Operating Expenditure				
Governance	85,160	124,049	435,202	332,084
General Purpose Funding	27,744	28,439	125,533	100,951
Law, Order and Public Safety	80,194	108,919	399,952	326,419
Education	0	0	0	0
Health	3,553	8,347	31,390	24,583
Community Amenities	152,370	176,896	791,886	608,127
Recreation and Culture	219,943	458,963	1,156,790	779,856
Fransport	631,033	675,584	3,495,990	3,479,110
Economic Services	78,999	79,139	371,471	284,980
Other Property and Services	(34,276)	32,874	59,999	76,576
Fotal Expenditure (E)	1,244,720	1,693,211	6,868,213	6,012,685
	2021/2022	2021/2022	2021/2022	Last Years Acutal YTD
	Year to Date Actuals	Full Year Original Budget	Full Year Original Budget	For the period ending
	30/09/2021	30/09/2021	30/06/2022	30-June-2021
Operating Revenue				
Governance	(5)	(300)	(1,200)	(23,307)
General Purpose Funding	(3,094,718)	(3,071,419)	(3,417,894)	(3,856,818)
.aw, Order and Public Safety	(67,529)	(53,386)	(263,460)	(100,430)
Health	(1,996)	(2,883)	(5,007)	(9,808)
Housing	0	Total Operating Revenue	0	0
Community Amenities	(160,429)	(161,197)	(184,259)	(247,839)
Recreation and Culture	(133,103)	(20,019)	(1,057,644)	(331,521)
ransport	(521,929)	(847,838)	(2,147,806)	(1,988,020)
Economic Services	(3,719)	(8,525)	(23,430)	(43,179)
Other Property and Services	(10,230)	(12,713)	(81,000)	(60,530)
Fotal Revenue (R)	(3,993,659)	(4,178,280)	(7,181,700)	(6,661,453)
Operating (Profit)/Loss (R-E)	(2,748,940)	(2,485,070)	(313,486)	(648,768)

#### Working Documents 2021/2022 Budget by Program

Nate Revenue   Vear to Date Actuals   Vear to Date Budget   Full Year Original Budget   VTD Actuals   VTD Actual					2020/2021	2021/2022	2021/2022	2021/2022 Budget by Progr	General Purpose Funding	Drog
DOZ2   Rates Legal Expenses   0	.E Comments	Budget PROFILE Comments	>\$10K	BUDGET	30 June 21	Full Year Original				
Display   Disp									Onerating Expenditure	COA
Display   Disp				0	0	1 200	0	0		
Sundry Expenses   5										_
D822   Rates Other Costs   107   250   500   0   143										
Oliver   Content   Conte				143	0	500	250	107		0082
Total Operating Expenditure   27,738   27,815   123,033   99,349				(453)	10,884	15,000	358	811	Valuation Expenses	0132
Total Operating Expenditure   27,738   27,815   123,033   99,349				(424)	86,867	102,833	25,707	26,131	Admin Allocation (Rates)	0352
COA         Operating Revenue         (2,937,702)         (2,937,703)         (2,937,703)         (2,857,240)         (1)           0010         Rates Written Off         0		-		<u> </u>	· · · · · · · · · · · · · · · · · · ·	,	,	,	, ,	
Common					99,349	123,033	27,815	27,738	Total Operating Expenditure	
Common									, , ,	
0010         Rates Written Off         0									Operating Revenue	COA
0012         Legal Fees         0         0         (1,200)         0         0           0033         Back Rates         0         0         0         3,210         0         0           0061         Ex Gratia Rates         0         (10,000)         (10,000)         (10,023)         (10,000)         * 20 - Ex- Gratia based on tonnage and           0071         Interim Rates Raised         700         0         0         (466)         (700)           0113         Interest (Overdue Rates)         (1,543)         (1,752)         (7,000)         (10,473)         (209)				(1)	(2,857,240)	(2,937,703)	(2,937,703)	(2,937,702)	General Rates Income	0030
0033         Back Rates         0         0         0         3,210         0         0           0061         Ex Gratia Rates         0         (10,000)         (10,000)         (10,023)         (10,000)         * 20 - Ex- Gratia based on tonnage and           0071         Interim Rates Raised         700         0         0         (466)         (700)           0113         Interest (Overdue Rates)         (1,543)         (1,752)         (7,000)         (10,473)         (209)				0	0	0	0	0	Rates Written Off	0010
0061         Ex Gratia Rates         0         (10,000)         (10,000)         (10,000)         * 20 - Ex- Gratia based on tonnage and           0071         Interim Rates Raised         700         0         0         (466)         (700)           0113         Interest (Overdue Rates)         (1,543)         (1,752)         (7,000)         (10,473)         (209)				0	0	(1,200)	0	0	Legal Fees	0012
0071         Interim Rates Raised         700         0         0         (466)         (700)           0113         Interest (Overdue Rates)         (1,543)         (1,752)         (7,000)         (10,473)         (209)				0	3,210	0	0	0	Back Rates	0033
0113 Interest (Overdue Rates) (1,543) (1,752) (7,000) (10,473) (209)	rate in the dollar invoiced October	20 - Ex- Gratia based on tonnage and rate in the dollar	*	(10,000)	(10,023)	(10,000)	(10,000)	0	Ex Gratia Rates	0061
				(700)	(466)	0	0	700	Interim Rates Raised	0071
0123 Interest (Rates Instalments) (5,433) (4,584) (5,000) (4,268) 849				(209)	(10,473)	(7,000)	(1,752)	(1,543)	Interest (Overdue Rates)	0113
				849	(4,268)	(5,000)	(4,584)	(5,433)	Interest (Rates Instalments)	0123
0133 Interest (Deferred Rates) 0 0 0 0 0				0	0		0		Interest (Deferred Rates)	0133
0143 Administration Charges (3,447) (4,400) (5,000) 0 (953)				(953)	0	(5,000)	(4,400)	(3,447)		
0173 Legal Fees (Recovered) 0 0 0 0 0										
0183 Account Enquiry Charges (2,165) (1,500) (6,000) (9,959) 665				665	(9,959)	(6,000)	(1,500)	(2,165)	Account Enquiry Charges	0183
Total Operating Revenue (2,949,590) (2,959,939) (2,971,903) (2,889,219)				-	(2,889,219)	(2,971,903)	(2,959,939)	(2,949,590)	Total Operating Revenue	
Total Rate Revenue (2,921,852) (2,932,124) (2,848,870) (2,789,870)				1	(2,789,870)	(2,848,870)	(2,932,124)	(2,921,852)	Total Rate Revenue	

		2021/2022	2021/2022	2021/2022	2020/2021			
03	General Purpose Funding	Year to Date Actuals	Year to Date Budget	Full Year Original Budget	30 June 21 YTD Actuals	BUDGET VARIATION	>\$10K	Comments
COA	Operating Expenditure							
	Interest & Overdraft Fees	6	624	2,500	1,602	618		
COA	Operating Revenue							
0201	Legal Reserve Income	(1)	(3)	(15)	(13)	(2)		
0203	Leave Reserve Income	(3)	(3)	(40)	(38)	(0)		
0204	Land Development Reserve Income	(1)	(2)	(20)	(17)	(1)		
0205	Building Reserve Income	(5)	(14)	(65)	(64)	(9)		
0206	Roadworks Reserve Income	(4)	(8)	(35)	(33)	(4)		
0215	Unspent Grants Reserve Income	0	0	0	(0)	0		
0223	Water Strategy Reserve Income	(0)	0	(5)	(5)	0		
0233	Grants Commission (Road Funding)	(67,933)	(60,401)	(241,604)	(546,587)	7,532		
0243	Computer and Office Equipment Reserve Income	(1)	(2)	(15)	(13)	(1)		
0253	Grants Commission - (General Purpose)	(77,103)	(50,728)	(202,912)	(419,700)	26,375	*	19 - Financial Assistance Grant based on 20-21
0273	Plant/Light Vehicle Reserve Income	(14)	(20)	(80)	(84)	(6)		
0453	Interest Received (Municipal Account)	(63)	(300)	(1,200)	(1,046)	(237)		
0506	Landcare Reserve Income	0	0	0	0	0		
	Total Operating Revenue	(145,128)	(111,480)	(445,991)	(967,599)			
	Total General Purpose Income	(145,123)	(110,856)	(443,491)	(965,997)			
	_	•	•	•	•			
	Total General Purpose Funding	(3,066,974)	(3,042,980)	(3,292,361)	(3,755,867)			

Prog	Governance	2021/2022	2021/2022	2021/2022	2020/2021			
04	Members of Council	Year to Date Actuals	Year to Date Budget	Full Year Original Budget	30 June 21 YTD Actuals	BUDGET to BUDGET VARIATION	>\$10K	Budget PROFILE Comments
COA	Operating Expenditure	•						
0112	Election & Poll Expenses	0	710	21,710	0	710		
0182	Subscriptions & Memberships Expense	26,099	25,000	29,900	24,524	(1,099)		
0192	Members Conference & Training Expenses	2,706	9,000	20,000	1,536	6,294		
0202	Members Insurance Expense	13,362	14,226	14,226	12,370	864		
0212	Donations & Gifts	5,000	2,000	10,350	230	(3,000)		
0232	Consultancy & Legal Expenses	0	4,167	12,500	1,881	4,167		
0242	Members Sitting Fees	0	0	75,280	67,752	0		
0252	Members Remuneration Expenses	0	0	4,400	3,960	0		
0262	President & Deputy Allowances	0	0	12,500	12,603	0		
0272	Council Chambers Repairs & Maintenance	996	2,250	15,500	332	1,254		
0332	Furniture & Equipment Expense	152	0	5,500	4,329	(152)		
0442	Admin Allocation (Members)	34,841	35,010	140,036	115,823	169		
0462	Meeting & Refreshments Expense	2,003	10,500	30,500	18,660	8,497		
1822	Accounting & Audit Expenses	0	0	42,800	45,800	0		
7202	Depreciation (Members)	0	0	0	0	0		
	Total Operating Expenditure	85,160	102,863	435,202	309,800			
СОА	Operating Revenue							
1213	Governance Income	0	0	0	(2,804)	0		
		· · · · · · · · · · · · · · · · · · ·						
COA	Capital Expenditure / Reserve Transfers							
0454	Council Chamber Improvements (NCA)	0	0	8,000	0	0		
	Total Governance	85,160	102,863	435,202	306,996			

		2021/2022	2021/2022	2021/2022	2020/2021			
				Full Year Original	30 June 21	BUDGET	. 4404	Budget PROFILE Comments
COA	Other Governance Operating Expenditure	Year to Date Actuals	Year to Date Budget	Budget	YTD Actuals	VARIATION	>\$10K	-
0102	Provision for Long Service Leave	0	0	5,000	(15,313)	0		
0222	Fringe Benefits Tax	0	11,250	45,000	36,272	11,250	*	52 - Fringe Benefit Tax \$45k - qtrly PRE- payments on BAS
0282	Superannuation (Admin)	14,421	14,550	58,202	54,280	129		
0292	Salaries Expense (Admin)	148,075	145,317	581,272	551,818	(2,758)		
0294	Staff Housing Allowance (Admin)	3,303	3,360	13,444	13,016	57		
0312	Council Super Contribution 3% (Admin)	3,051	3,654	14,612	11,399	603		
0362	Accrued Annual Leave (Admin)	0	0	0	1,918	0		
0372	Workers Compensation Insurance (Admin)	6,868	7,031	14,062	12,227	162		
0402	Insurance Expense	5,216	3,449	6,897	5,998	(1,767)		
0422	Office Gardens Expenses	4,073	7,298	30,195	25,566	3,225		
0432	Admin Building Operations	2,436	2,618	7,237	6,831	182		
0472	Office Expenses (General)	3,948	3,123	14,000	10,396	(825)		
0473	Admin Building Repairs & Maintenance	5,864	12,100	32,500	2,506	6,236		
0482	Office Telephone & Internet Expenses	1,582	3,072	15,300	16,977	1,490		
0492	Advertising Expenses	905	2,100	8,400	6,102	1,195		
0502	Computer Hardware Service & Repair	13,343	11,124	44,500	43,343	(2,219)		
0512	Furniture & Equipment Expense	430	3,000	10,000	8,009	2,570		
0522	Freight & Postage Expense	199	425	1,550	1,609	226		
0542	Printing & Stationery Expense	3,152	4,200	16,800	16,612	1,048		
0552	Motor Vehicle Expenses	1,151	1,749	7,000	5,956	598		
0562	Long Service Leave Expense (Admin)	724	0	14,646	22,321	(724)		
0592	Admin Allocation (Other Governance)	(290,344)	(291,192)	(1,164,771)	(965,191)	(848)		
0622	Uniform Expense	0	0	1,669	716	0		
0632	Staff Training, Conference and Recruitment	3,600	6,875	27,500	14,763	3,275		
0662	Public Liability Insurance	11,900	12,178	24,357	21,180	278		
0682	Consultancy Fees	5,261	3,750	68,500	27,659	(1,511)		
0702	Bank Fees & Charges	1,744	2,001	8,004	7,400	257		
0712	Occupational Health & Safety	951	1,000	10,500	3,782	49		
0722	Accounting Software Operating Expenditure	39,212	38,500	49,000	37,600	(712)		
7002	Depreciation (Governance)	8,937	8,655	34,624	36,530	(282)		
	Total Operating Expenditure	(0)	21,186	0	22,284	<del>                                     </del>		
COA	Operating Revenue							
0383	Minor Income Received (General)	(5)	(300)	(1,200)	(2,426)	(295)		
1233	Insurance Reimbursement	0	0	0	(6,509)	0		
0573	Reimbursements & Contributions	0	0	0	(11,569)	0		
1243	Long Service Leave Reimbursement	0	0	0	0	0		
	Total Operating Revenue	(5)	(300)	(1,200)	(20,504)			

COA	Capital Expenditure / Reserve Transfers						
0364	Office Furniture & Equipment (NCA)	0	0	15,000	9,252	0	
0351	Transfer from Leave Reserve (Admin) (EQ)	0	0	0	0	0	
0355	Transfer from Building Reserve (EQ)	0	0	0	0	0	
0371	Transfer from Office Equipment Reserve (EQ)	0	0	0	0	0	
0564	Building Improvements (NCA)	0	0	17,500	0	0	
0405	Proceeds from Disposal of Assets	0	0	0	0	0	
4750	Transfer to Leave Reserve (EQ)	3	0	15,000	38	(3)	
4785	Transfer from Unspent Grant Fund	0	0	0	0	0	
4770	Transfer to Office & Equipment Reserve (EQ)	1	0	0	13	(1)	
4780	Transfer to Plant/Light Vehicle Reserve (EQ)	14	0	0	84	(14)	
	Total Capital Expenditure / Reserve Transfers	18	0	47,500	9,386		
	Total Administration	13	20,886	46,300	11,166		
	Total Governance	85,173	123,749	481,502	318,164		

Prog	Law, Order, Public Safety	2021/2022	2021/2022	2021/2022	2020/2021			
				Full Year Original	30 June 21	BUDGET		Budget PROFILE Comments
06	Fire Prevention	Year to Date Actuals	Year to Date Budget	Budget	YTD Actuals	VARIATION	>\$10K	budget PROFILE Confinents
	- u - II							
	Operating Expenditure Admin Allocation (Fire Prevention)	2,903	2,916	11,670	9,652	13		
	Fire Break Inspection Fees	2,903	2,916	2,000	1,305	0		
	Ranger Allocation (Fire Prevention)	6,295	9,057	36,230	24,632	2,762		
	Emergency Services Levy (Shire Properties)	0	0	800	756	0		
	Fire Prevention Enforcement Expenditure	0	0	1,000	0	0		
1023	Motor vehicle Expenses - BRPC Vehicle	849	2,574	10,291	9,636	1,725		
1622	Grant Funded Projects Fire Prevention	15,397	30,877	149,360	54,445	15,480	*	Job: 1058 - Grant funded position balance 2020/2021 agreement and continuation into 2021/2022 for Bushfire Risk Management Plan Project Officer  Pending further outcomes
1722	Brigades Operating Expenses	15,355	9,915	19,309	18,991	(5,439)		
8012	Loss on Sale of Assets	0	0	0	0	0		
7012	Depreciation (Fire Prevention)	15,010	14,073	56,294	59,549	(937)		
	Total Operating Expenditure	55,809	69,412	286,954	178,967			
	Operating Revenue Fines & Penalties Income	0	0	(1,250)	(3,000)	0		
	Emergency Services Levy Administration Fees	0	0	(4,000)	(4,000)	0		
	DFES Grant Income	0	0	(19,500)	(26,947)	0		
	Operating Grants & Contributions	(31,256)	(49,786)	(217,960)	(48,931)	(18,530)	*	19 - DFES Grant Water Tank Howatharra BFB 100% \$68600 DFES Bushfire Risk Management Plan Project Officer S&W revenue recognition less than anticipated
0953	Contributions & Reimbursements	(2,400)	(3,600)	(14,400)	(7,200)	(1,200)		BRMP Project Leased Shire Vehicle allocations pending
0883	Fire Prevention Enforcement Income	0	0	(1,000)	0	0		
	Total Operating Revenue	(33,656)	(53,386)	(258,110)	(90,078)			
COA	Capital Expenditure / Reserve Transfers							
	Transfer from Unspent Grant Reserve (EQ)	0	0	0	0	0		
	Plant & Equipment (NCA)	0	0	68,600	0	0		
	Total Capital Expenditure / Reserve Transfers	0	0	68,600	0			
	Total Fire Prevention	22,153	16,026	97,444	88,889	†		

		2021/2022	2021/2022	2021/2022	2020/2021			
				Full Year Original	30 June 21	BUDGET		Budget PROFILE Comments
07	Animal Control	Year to Date Actuals	Year to Date Budget	Budget	YTD Actuals	VARIATION	>\$10K	Budget FROTILE Comments
	Operating Expenditure							
0792	Admin Allocation (Animal Control)	5,807	5,835	23,339	19,304	28		
0812	Depreciation (Animal Control)	0	0	0	0	0		
0822	Other Minor Expenditure	0	0	0	1,432	0		
0842	Animal Control Expenses	150	320	1,000	384	170		
0852	Ranger Allocation (Animal Control)	5,539	9,057	36,230	21,676	3,518		
	Total Operating Expenditure	11,496	15,212	60,569	42,796			
COA	Operating Revenue							
0843	Impoundment Fees	(215)	0	(250)	(807)	215		
0853	Dog/Cat Registrations Income	(831)	0	(3,500)	(5,246)	831		
0863	Fines & Penalties	(2,230)	0	(400)	(2,000)	2,230		
	Total Operating Revenue	(3,276)	0	(4,150)	(8,053)			
						1		
	Total Animal Control	8,221	15,212	56,419	34,742			

		2021/2022	2021/2022	2021/2022	2020/2021			
08	Other Law, Order and Public Safety	Year to Date Actuals	Year to Date Budget	Full Year Original Budget	30 June 21 YTD Actuals	BUDGET VARIATION	>\$10K	Budget PROFILE Comments
COA	Operating Expenditure							
0802	Fines Enforcement Registry	0	0	1,200	308	0		
0902	Ranger Allocation (Other Law and Order)	5,539	9,057	36,230	21,676	3,518		
0962	Miscellaneous Expenses (Other Law and Order)	7,350	15,000	15,000	84,175	7,650		
	Total Operating Expenditure	12,889	24,057	52,430	106,159			
COA	Operating Revenue							
0823	Fines Enforcement Registry Fees & Charges	0	0	(1,200)	(2,299)	0		
0973	Community Safety & Crime Prevention	(30,597)	0	0	0	30,597	*	Reimbursement Disaster Recovery TC Cyclone Seroja Shire asset works
0983	Fines & Penalties Levied	0	0	0	0	0		
	Total Operating Revenue	(30,597)	0	(1,200)	(2,299)	-		
	Total Other Law, Order and Public Safety	(17,708)	24,057	51,230	103,861	4		

		2020/2019	2020/2020	2020/2021	2019/2020			
40	P	Full Year Original	Full Year Original	Full Year Original	Current YTD Actuals	BUDGET VARIATION	. 64014	Budget PROFILE Comments
18	Rangers Expenses	Budget	Budget	Budget	Current YID Actuals	VARIATION	>\$10K	
COA	Operating Expenditure							
0152	Provision for Long Service Leave	0	0	0	2,085	0		
0772	Trainee Ranger Expense	0	0	0	0	0		
0872	Superannuation Council 3% (Rangers)	0	0	0	0	0		
0892	Salary & Wages (Rangers)	19,224	28,209	112,831	75,027	8,985		
0912	Workers Compensation Insurance (Rangers)	684	825	1,650	1,434	141		
0922	Superannuation (Rangers)	1,892	2,808	11,231	7,000	916		
0932	Conference & Training	0	250	1,000	0	250		
0982	Rangers Expense	3,379	4,128	17,207	16,924	749		
1012	Tools & Equipment (Low Value)	0	249	1,000	0	249		
3872	Accrued Annual Leave (Rangers)	0	0	0	(5,445)	0		
0952	Rangers Expenses Reallocated	(25,179)	(36,231)	(144,919)	(98,529)	(11,052)	*	10 - reallocated across programs
	Total Operating Expenditure	0	238	0	(1,503)	<u> </u>		
COA	Operating Revenue		İ	l .	1			
	Grant Revenue (Rangers)	0	0	0	0	0		
COA	Capital Expenditure / Reserve Transfers			Γ	Γ			
	Plant & Equipment Purchases (Rangers) (NCA)	0	0	0	0	0		
0875	Transfer from Leave Reserve (EQ)	0	0	0	0	0		
	Total Capital Expenditure / Reserve Transfers	0	0	0	0	1		
				1	1	1		
	Total Rangers Expenses	0	238	0	(1,503)	1		
	Total Law, Order and Fire Safety	12.665	55.533	205.092	225.990		<u> </u>	
	Total Early Order Stide in Country	12,000	33,333	200,002	223,550			

Prog	Education & Welfare	2021/2022	2021/2022	2021/2022	2020/2021			
09	Schools/Pre Schools	Year to Date Actuals	Year to Date Budget	Full Year Original Budget	30 June 21 YTD Actuals	YTD BUDGET VARIATION	>\$10K	Budget PROFILE Comments
COA	Operating Expenditure							
0992	Pre-School Repairs & Maintenance	0	0	0	0	0		Retained for prior years reporting as required by AASB
COA	Operating Revenue							
0993	Lease Income (Pre School)	0	0	0	0	0		
	Total Education	0	0	0	0	0		

PROG	Health	2021/2022	2021/2022	2021/2022	2020/2021			
14	Health Inspection and Administration	Year to Date Actuals	Year to Date Budget	Full Year Original Budget	30 June 21 YTD Actuals	BUDGET VARIATION	>\$10K	Budget PROFILE Comments
COA	Operating Expenditure							
1282	Ranger Allocation (Pool Inspections)	3,021	4,347	17,390	11,823	1,326		
1292	Health Expenses (General)	531	4,000	14,000	12,760	3,469		
	Total Operating Expenditure	3,553	8,347	31,390	24,583			
COA	Operating Revenue							
1383	Swimming Pool Inspection Fees	(1,755)	(1,575)	(1,575)	(1,755)	180		
1393	Licences & Fees Income	0	(600)	(600)	(776)	(600)		
1573	Septic Tank Fees (Health)	(118)	(354)	(1,416)	(3,186)	(236)		
1583	Administration Fees (Health)	(123)	(354)	(1,416)	(4,091)	(231)		
	Total Operating Revenue	(1,996)	(2,883)	(5,007)	(9,808)			
	Total Health Inspection and Administration	1,557	5,464	26,383	14,775			

Prog	Community Amenities	2021/2022	2021/2022	2021/2022	2020/2021			
Prog	Community Amenities	2021/2022	2021/2022	Full Year Original	30 June 21	BUDGET		
25	   Sanitation - Household Refuse	Year to Date Actuals	Year to Date Budget	Budget	YTD Actuals	VARIATION	>\$10K	Budget PROFILE Comments
COA	Operating Expenditure	Teal to Date Actuals	Teal to Date Buuget	buuget	TTD Actuals	VARIATION	>310K	
-	Domestic Rubbish Collection Expenses	22,745	36,999	148,000	141,174	14,254	*	Contracted Rubbish Removal timing of invoices
4772	Depreciation (Sanitation)	1,381	1,110	4,439	4,696	(271)		Contracted Rubbish Removal timing of invoices
		· · · · · · · · · · · · · · · · · · ·	· · · · · · · · · · · · · · · · · · ·			· ' '		
	Refuse Site Repairs & Maintenance	3,334	2,913	53,171	39,928	(421)		
2502	Admin Allocation (Domestic Rubbish)	11,614	11,670	46,679	38,608	56		
	Total Operating Expenditure	39,073	52,692	252,289	224,405			
COA	Operating Revenue							
	Domestic Rubbish Collection Fees	(157,076)	(155,241)	(155,975)	(155,030)	1,835		
	Other Rubbish Collection	0	0	0	0	0		
	Total Operating Revenue	(157,076)	(155,241)	(155,975)	(155,030)			
COA	Capital Expenditure / Reserve Transfers							
1764	Land & Building Purchases (NCA)	0	0	0	21,475	0		
	Total Sanitation - Household Refuse	(118,003)	(102,549)	96,314	90,850			
		2021/2022	2021/2022	2021/2022	2020/2021			
		2021/2022	2021/2022	Full Year Original	2020/2021 30 June 21	BUDGET		
26	Sanitation - Other	Year to Date Actuals	Year to Date Budget	Budget	YTD Actuals	VARIATION	>\$10K	Budget PROFILE Comments
COA	Operating Expenditure							
1882	Parks & Gardens Rubbish Collection Expenses	2,283	2,178	8,718	5,912	(105)		
1912	Other Waste Management Expenses	1,127	0	7,000	0	(1,127)		
1922	Depreciation (Other Sanitation)	101	96	379	401	(5)		
	Total Operating Expenditure	3,511	2,274	16,097	6,313			
COA	Operating Revenue							
	Grants, Contributions & Reimbursements (Other Sanitation)	0	0	0	(21,475)	0		
	Sale of Scrap	0	0	(5,000)	(10,249)	0		
.505	Total Operating Revenue	0	0	(5,000)	(31,724)	<b> </b>		
					(22.44)			
	Total Sanitation - Other	3,511	2,274	11,097	(25,411)			

		2021/2022	2021/2022	2021/2022 Full Year Original	2020/2021 30 June 21	BUDGET		
29	Protection of Environment	Year to Date Actuals	Year to Date Budget	Budget	YTD Actuals	VARIATION	>\$10K	Budget PROFILE Comments
COA	Operating Expenditure							
1962	Abandoned Vehicle Expense	0	500	1,500	930	500		
2022	Landcare Expenditure	0	0	0	0	0		
2040	Dolby Creek Expenditure	2,001	1,761	2,698	2,756	(240)		
2942	Prior Period Write Off (Protection of Environment)	0	0	0	0	0		
	Total Operating Expenditure	2,001	2,261	4,198	3,686			
COA	Operating Revenue							
2923	Dolby Creek Management Plan Income	0	0	(1,000)	(2,756)	0		
2933	Reimbursements & Sundry Income (Protection of Environment)	0	0	(300)	(300)	0		
	Total Operating Revenue	0	0	(1,300)	(3,056)			
COA	Capital Expenditure / Reserve Transfers							
2055	Transfer from Landcare Reserve (EQ)	0	0	0	0	0		
2080	Transfer to Landcare Reserve (EQ)	0	0	0	0	0		
	Total Capital Expenditure / Reserve Transfers	0	0	0	0		Î	
							ľ	
	Total Protection of Environment	2,001	2,261	2,898	630			

		2021/2022	2021/2022	2021/2022	2020/2021			
30	Town Planning and Regional Development	Year to Date Actuals	Year to Date Budget	Full Year Original Budget	30 June 21 YTD Actuals	BUDGET VARIATION	>\$10K	Budget PROFILE Comments
COA	Operating Expenditure							
0162	Long Service Leave (Town Planning) Provision	0	0	7,500	(7,848)	0		
0942	Depreciation (Town Planning)	1,171	2,988	11,948	11,982	1,817		
1992	Planning Consultancy Expenses	2,600	6,249	25,000	7,420	3,649		
2102	Workers Compensation Insurance (Town Planning)	1,079	1,300	2,599	2,260	221		
2112	Salaries & Wages (Town Planning)	39,583	35,796	143,178	138,456	(3,787)		Inclusive of DCEO LSLto pay as per LSL Act & Regs 1/2 Time x Double Rate
2122	Superannuation Council 3% (Town Planning)	1,258	1,056	4,219	3,988	(202)		
2132	Superannuation (Town Planning)	3,821	3,516	14,063	12,999	(305)		
2162	Accrued Annual Leave (Town Planning)	0	0	0	(2,118)	0		
2182	Other Employee Expenses (Town Planning)	0	0	4,000	1,493	0		
2202	Town Planners Expenses	624	249	1,000	1,606	(375)		
2222	Motor Vehicle Expenses	661	1,875	7,500	4,423	1,214		
2232	Legal Expenses (Town Planning)	0	0	12,500	3,845	0		
2242	Engineering Expenses	8,250	4,000	12,000	8,495	(4,250)		
2252	Advertising Expenses	0	1,500	5,000	143	1,500		
3012	Admin Allocation (Town Planning)	17,421	17,505	70,018	28,956	84		
3082	Prior Period Write Off (Town Planning)	0	0	0	0	0		
7052	Surveying & Land Expenses	593	4,167	25,000	14,426	3,574		
7072	Project Expenses (Town Planning)	0	0	10,000	74	0		
	Total Operating Expenditure	77,062	80,201	355,525	230,601		•	
COA	Operating Revenue					1		
0163	Town Planning Projects - Income	0	0	0	(4,063)	0		
2233	Town Planning Fee Income	(2,127)	(1,749)	(7,000)	(28,384)	378		
2243	Outsourced Planning Fees - Other LGs	0	(3,000)	(12,000)	(18,640)	(3,000)		
2253	Outsourced Planning Fees - Other LGs	(134)	0	0	0	134		
3603	Outsourced Planning Fees - Other LGs	(25)	0	0	0	25		
	Total Operating Revenue	(2,286)	(4,749)	(19,000)	(51,087)			
	Capital Expenditure / Reserve Transfers							
4820	Transfer to Legal Reserve (EQ)	1	0	0	13	(1)		
	Total Capital Expenditure/Reserve Transfers	1	0	0	13			
	Total Town Planning and Regional Development	74,777	75,452	336,525	179,528	0		

		2021/2022	2021/2022	2021/2022	2020/2021			
31	Other Community Amenities	Year to Date Actuals	Year to Date Budget	Full Year Original Budget	30 June 21 YTD Actuals	BUDGET VARIATION	>\$10K	Budget PROFILE Comments
COA	Operating Expenditure							
3102	Cemetery Expenses	3,990	5,259	20,690	18,120	1,269		
3132	Community Development Expenses	473	0	6,000	2,242	(473)		
3162	Admin Allocation (Other Community Amenities)	14,517	14,586	58,348	48,259	69		
3212	Depreciation (Other Community Amenities)	3,677	3,432	13,730	14,512	(245)		
3222	Community Growth Fund	803	3,000	12,000	26,700	2,197		
3232	Community Development Officer Expenses	7,263	13,191	53,009	33,288	5,928		
	Total Operating Expenditure	30,723	39,468	163,777	143,122			
COA	Operating Revenue							
	Cemetery Income (GST Free)	(1,067)	(757)	(2,084)	(2,811)	310		
3113	Cemetery Income (GST Applicable)	0	(450)	(900)	(3,132)	(450)		
3613	Reimbursements & Contributions	0	0	0	0	0		
3633	Community Development Grants	0	0	0	0	0		
	Total Operating Revenue	(1,067)	(1,207)	(2,984)	(6,943)			
COA	Capital Expenditure / Reserve Transfers							
2415	Nabawa Cemetery Capital Expenses (NCA)	0	0	0	8,449	0		
3085	Transfer from Unspent Community Growth Fund Reserve (EQ)	0	0	0	(9,500)	0		
7155	Transfer from Building Reserve (EQ)	0	0	0	0	0		
	Total Capital Expenditure/Reserve Transfers	0	0	0	(1,051)			
	Total Other Community Amenities	29,656	38,261	160,793	135,128			
	Total Community Amenities	(8,057)	15,699	607,627	380,725			

Prog	Recreation and Culture	2021/2022	2021/2022	2021/2022	2020/2021			
32	Public Halls and Civic Centres	Year to Date Actuals	Year to Date Budget	Full Year Original Budget	30 June 21 YTD Actuals	BUDGET VARIATION	>\$10K	Budget PROFILE Comments
COA	Operating Expenditure							
2602	Depreciation (Public Halls)	24,231	21,978	87,907	92,990	(2,253)		
2722	Public Halls & Showgrounds Expense	36,513	75,989	147,206	81,076	39,476	*	Timing of Cyclone Seroja Shire Asset Damage repairs
2732	Nabawa Community Centre Expenses	15,247	17,115	55,611	41,083	1,869		
2742	Interest (Loan 89 - Nabawa Stadium Upgrade)	0	0	0	151	0		
3202	Admin Allocation (Public Halls)	17,421	17,505	70,018	57,912	84		
	Total Operating Expenditure	93,411	132,587	360,742	273,212			
Prog	Recreation and Culture	2021/2022	2021/2022	2021/2022	2020/2021			
32	Public Halls and Civic Centres Cont.	Year to Date Actuals	Year to Date Budget	Full Year Original Budget	30 June 21 YTD Actuals	BUDGET VARIATION	>\$10K	Budget PROFILE Comments
COA	Operating Revenue							
2443	Yuna Camping & Hall Hire Revenue	(1,124)	(774)	(1,000)	(1,458)	350		
2453	Showground/Halls Income Received	(4,052)	(1,750)	(3,500)	(4,858)	2,302		
2683	Contributions & Reimbursements	0	0	(154,150)	0	0		
3423	Grant Funding Revenue	0	0	(730,874)	(77,500)	0		
	Total Operating Revenue	(5,176)	(2,524)	(889,524)	(83,816)			
COA	Capital Expenditure / Reserve Transfers							
2550	Transfer to Building Reserve (EQ)	5	0	100,000	64	(5)		
2644	Land & Buildings Purchases (Public Halls) (NCA)	1,260	10,000	780,874	138,963	8,740		
4925	Principal Loan Repayment (Loan 89) (CL)	0	0	0	4,961	0		
7385	Transfer from Building Reserve (EQ)	0	0	(100,000)	(25,000)	0		
	Total Capital Expenditure / Reserve Transfers	1,265	10,000	780,874	118,988			
	Total Public Halls and Civic Centres	89,500	140,063	252,092	308,384			
		2024/2022	2024 /2022	2024 /2022	2020/2024			
		2021/2022	2021/2022	2021/2022	2020/2021	BUDGET		
33	Swimming Areas and Beaches	Year to Date Actuals	Year to Date Budget	Full Year Original Budget	30 June 21 YTD Actuals	VARIATION	S\$10K	
COA	Operating Expenditure	Tear to Date Actuals	rear to bate bauget	Dauget	TTD Accuus	VAIGATION	POIC	
3302	Admin Allocation (Swimming Areas & Beaches)	8,710	8,751	35,009	28,956	41		
3412	Coronation Beach Expenses	12,989	15,718	75,443	45,459	2,729		
7082	Depreciation (Swimming Areas & Beaches)	3,085	2,328	9,312	9,850	(757)		
	Total Operating Expenditure	24,784	26,797	119,764	84,265			
COA	Operating Revenue							
3433	Grant Income (Swimming Areas & Beaches)	(1,137)	0	0	0	1,137		BEN Signs
3443	Coronation Beach Camping Fees	(20,959)	(16,251)	(65,000)	(74,078)	4,708		ÿ
3453	Grant and Other Income (Swimming Areas & Beaches)	0	0	0	(76,163)	0		LRCIP Grant Funding
	Total Operating Revenue	(22,096)	(16,251)	(65,000)	(150,241)			
COA	Capital Expenditure / Reserve Transfers							
COA	Capital Experiuture / Reserve Hallsters	+			66 700	+	-	

0

54,764

66,788

812

0

0

2,688

0

10,546

Land and Buildings

**Total Swimming Areas and Beaches** 

		2021/2022	2021/2022	2021/2022	2020/2021			
34	Other Recreation and Sport	Year to Date Actuals	Year to Date Budget	Full Year Original	30 June 21	BUDGET	>\$10K	Budget PROFILE Comments
COA	Operating Expenditure			Budget	YTD Actuals	VARIATION		
1472	Yuna Oval Expenses	2,297	3,500	15,998	16,496	1,203		
1482	Sporting Clubs Expenses	7,800	44,390	106,097	65,615	36,590	*	Timing of Cyclone Seroja Shire Asset Damage repairs
1532	Interest (Loan 98)	412	556	836	1,867	144		
2642	Parks & Gardens Expenses	27,913	100,229	193,855	95,851	72,316	*	Timing of Cyclone Seroja Shire Asset Damage repairs
2702	Sports Pavilion & Basketball Stadium (Nabawa Recreation Centre)	4,938	46,785	58,671	17,084	41,847	*	Timing of Cyclone Seroja Shire Asset Damage repairs
2712	Tennis Clubs Expenses	1,777	24,152	32,679	6,114	22,375	*	Timing of Cyclone Seroja Shire Asset Damage repairs
2772	Minor Gardening Equipment Purchases	0	501	2,000	1,474	501		
2812	Golf Courses	1,072	1,141	2,360	2,053	69		
3442	Admin Allocation (Recreation & Sport)	8,710	8,751	35,009	28,956	41		
7022	Depreciation (Recreation & Sport)	6,804	10,920	43,683	46,372	4,116		
7092	Depreciation (Recreation & Sport)	23,357	21,249	85,000	88,988	(2,108)		
	Total Operating Expenditure	85,080	262,174	576,189	370,871			
COA	Operating Revenue							
2743	Sports Club Hire Income	(4,078)	(620)	(620)	(520)	3,458		
2803	Grants & Other Income Received	(100,000)	0	(100,000)	(69,119)	100,000	*	Timing Dept Water DWER Community Water Supply Grant for Rockwell Bore Project Milestone payment received
3444	Fig Tree Camping Fees	(1,753)	(624)	(2,500)	(5,825)	1,129		
	Total Operating Revenue	(105,831)	(1,244)	(103,120)	(75,464)			
COA	Capital Expenditure / Reserve Transfers							
1304	Plant & Equipment Purchases (NCA)	94,786	0	150,000	2,616	(94,786)	*	Timing of Carry Over project Shire contribution \$50,000 Total Project \$152,616 Rockwell-Yuna Pipeline Rejuvenation Project Funded through DWER
		_	_	_	_			Community Water Supply Program
1314 2834	Transfer to Building Reserve (EQ)  Land & Building Purchases (NCA)	0	0	0	0 113,257	0		
2844	Tools & Equipment Purchases (NCA)	0	0	20,000	0	0		
2864	Transfer to Unspent Grant Reserve (EQ)	0	0	0	0	0		
2824	Principal Loan Repayment (Loan 98) (CL)	20,925	20,925	42,125	41,035	0		
7275	Loan Funds Received (NCL)	0	0	0	0	0		
7471	Transfer from Unspent Grant Reserve (EQ)	0	0	0	0	0		
	Total Capital Expenditure / Reserve Transfers	115,710	20,925	212,125	156,908			
	Total Other Pecception and Sport	94,960	281,855	685,195	452,316			
	Total Other Recreation and Sport	94,960	281,855	685,195	452,316	ı		

		2021/2022	2021/2022	2021/2022	2020/2021			
35	Library	Year to Date Actuals	Year to Date Budget	Full Year Original Budget	30 June 21 YTD Actuals	BUDGET VARIATION	>\$10K	Budget PROFILE Comments
COA	Operating Expenditure							
2902	Library Expenses	1,401	2,860	19,784	3,707	1,459		
2912	Honorarium Librarian Payment	0	600	3,600	1,000	600		
3582	Admin Allocation (Libraries)	8,710	8,751	35,009	28,956	41		
6922	Depreciation (Libraries)	137	0	0	0	(137)		
	Total Operating Expenditure	10,249	12,211	58,393	33,662			
COA	Operating Revenue	1	Ī	Ī	İ	Ī	l	
	Grants, Contributions & Reimbursements	0	0	0	(22,000)	0		
	Total Operating Revenue	0	0	0	(22,000)			
	Capital Expenditure / Reserve Transfers							
3504	Land & Building Purchases (Libraries) (NCA)	0	0	0	27,266	0		
	Total Capital/Reserves	0	0	0	27,266			
	Total Library	10,249	12,211	58,393	38,929			

		2021/2022	2021/2022	2021/2022	2020/2021			
36	Other Culture	Year to Date Actuals	Year to Date Budget	Full Year Original Budget	30 June 21 YTD Actuals	BUDGET VARIATION	>\$10K	Budget PROFILE Comments
COA	Operating Expenditure							
3626	Museum & Road Board Expense	3,710	22,653	31,540	7,098	18,943	*	Timing repairs for Cyclone Seroja Shire Asset Damage - Museum shed at Nanson
3652	Depreciation (Other Culture)	2,709	2,541	10,161	10,748	(168)		
	Total Operating Expenditure	6,419	25,194	41,701	17,846			
	Operating Revenue							
3445	Grant Funding Received	0	0	0	0	0		
	Total Operating Revenue	0	0	0	0			
	Capital Expenditure / Reserve Transfers							
3604	Land & Building Purchases (NCA)	0	0	0	0	0		
3635	Transfer from Building Reserve (EQ)	0	0	0	0	0		
	Total Capital/Reserves	0	0	0	0			
	Total Other Culture	6,419	25,194	41,701	17,846			
	Total Recreation and Culture	203,815	469,869	1,092,145	813,020			

Prog	Transport	2021/2022	2021/2022	2021/2022	2020/2021			
37	Constuction Streets, Roads, Bridges, Depots	Year to Date Actuals	Year to Date Budget	Full Year Original Budget	30 June 21 YTD Actuals	BUDGET VARIATION	>\$10K	Budget PROFILE Comments
COA	Operating Expenditure							
3702	Admin Allocation (Road Construction)	23,227	23,340	93,357	86,867	113		
COA	Operating Revenue							
3173	MW Regional Road Funding	(121,375)	(480,000)	(1,200,000)	(900,000)	(358,625)	*	Timing Revenue recognition for RRG funding for Dartmoor Rd, Valentine Rd, East Nabawa (West) Rd & East Nabawa (East) Rd
3193	R2R (Construction) Income	(182,941)	(109,422)	(328,260)	(328,260)	73,519	*	Timing Revenue recognition for R2R funding for Dartmoor Rd & Valentine Rd
	Total Operating Revenue	(304,316)	(589,422)	(1,528,260)	(1,228,260)			
COA	Capital Expenditure							
3114	Capital Roadworks Program Purchases (Incl Grant Funded Jobs) (NCA)	450,683	296,527	2,135,830	1,674,229	(154,156)	*	Job: CO8 - Dartmoor Raod - Upgrade from gravel to a 7.2m wide seal near completion Job: C16 - East Nabawa (West) - Upgrade from existing unsealed road to 7.2m wide seal Next allocated job in program Jobs yet to commence : Job: 1040 - YMCC Car Park & Road Seal (Bawden Road) Job: C13 - Valentine Road - Upgrade from an existing gravel raod to 7.2m wide seal Job: C16E - East Nabawa Rd (East) - Upgrade from gravel to 7.2 m wide seal Job: C59 - McCagh Rd - Upgrade from an existing gravel road to 6.2m wide seal
4840	Transfer to Infrastructure Reserve (EQ)	4	0	80,000	65,053			
	Total Capital Expenditure / Reserve Transfers	450,687	296,527	2,215,830	1,739,283			
	Total Road Construction	169,599	(269,555)	780,927	597,890		1	

		2021/2022	2021/2022	2021/2022	2020/2021			
38	Maintenance Streets, Roads, Bridges, Depots	Year to Date Actuals	Year to Date Budget	Full Year Original	30 June 21	BUDGET	>\$10K	Budget PROFILE Comments
	Maintenance Streets, Roads, Bridges, Depots	Teal to Date Actuals	real to Date Buuget	Budget	YTD Actuals	VARIATION	>310K	Budget PROFILE Comments
COA	Operating Expenditure							
3182	ROAD RENEWAL GRANT FUNDED	23,749	0	458,317	0	(23,749)	*	Job: RC131 - Northampton Nabawa Rd allocation job 3 in the program
3372	Road Maintenance Expense	189,763	281,015	1,493,133	1,922,560	91,252	*	Timing for Allocations S&W across jobs Job: RCO4 - Wandana Road - Reconstruct and gravel sheet Slk 13.71 - 17.71 \$268k Job: RV01 - Road Maintenance Program Minor & Major Mtce \$897k
3502	Depot Maintenance	7,668	11,623	27,857	22,092	3,955		
3512	Street Lighting Expense	1,609	1,667	10,000	10,441	58		
3522	Depreciation (Road Maintenance)	15,047	16,212	64,853	68,309	1,165		
3532	Street Trees	200	5,000	15,000	0	4,800		
3542	Licences & Subscriptions	10,159	8,983	15,000	8,895	(1,176)		
3562	Road Sign Expense	564	5,000	15,000	7,557	4,436		
3802	Admin Allocation (Road Maintenance)	23,228	23,340	93,357	86,867	112		
3822	Bore Maintenance	5,192	0	10,000	12,422	(5,192)		
3832	Crossover expenses to ratepayers	0	1,000	3,500	800	1,000		
6912	Depreciation (Roads)	319,012	286,734	1,146,937	1,213,692	(32,278)	*	Timing for non cash allocations - depn
	Total Operating Expenditure	596,191	640,574	3,352,954	3,353,635			
COA	Operating Revenue							
	MRWA Direct Grant	(137,540)	(137,540)	(137,540)	(127,990)	0		
3153	Other Grant Income	(78,524)	(120,000)	(300,000)	(516,120)	(41,476)	*	Timing Revenue recognition for RRG Funding Northampton Nabawa Rd
3393	Hudson Resources Contribution (Dartmoor Road)	0	0	(12,500)	(36,483)	0		
	Total Operating Revenue	(216,064)	(257,540)	(450,040)	(680,593)			
COA	Capital Expenditure							
3264	Depot Construction (NCA)	0	0	21,000	0	0		
3205	Transfer from Infrastructure Reserve (EQ)	0	0	0	0	0		
	Total Capital Expenditure / Reserve Transfers	0	0	21,000	0			
	Total Road Maintenance	380,127	383,034	2,923,914	2,673,043	_		

		2021/2022	2021/2022	2021/2022	2020/2021			
39	Road Plant Purchases	Year to Date Actuals	Year to Date Budget	Full Year Original Budget	30 June 21 YTD Actuals	BUDGET VARIATION	>\$10K	Budget PROFILE Comments
COA	Operating Expenditure							
3642	Loss on Sale of Assets	0	0	0	0	0		
3902	Interest Expense - Loan 99	0	0	0	0	0		
	Total Operating Expenditure	0	0	0	0			
COA	Operating Revenue							
3543	Profit on Sale of Assets	0	0	(60,006)	(72,554)	0		
3575	Proceeds from Disposal of Assets	0	0	(106,000)	0	0		
3903	Grants, Contributions & Reimbursement Road Plant	0	0	0	0	0		
	Total Operating Revenue	0	0	(166,006)	(72,554)			
COA	Capital Expenditure / Reserve Transfers							

3554	Plant & Equipment Purchases (NCA)	0	0	684,000	489,116	0	
3584	Tools & Other Equip > \$5000 (Capex)	0	0	7,000	7,786	0	
3587	Principal Loan Repayments (Loan 97)	0	0	0	0	0	
3904	Principal Repayment - Loan 99 (Plant Purchase)	0	0	0	0	0	
4781	Transfer to Plant/Light Vehicle Reserve (EQ)	0	0	150,000	290,250	0	
3561	Transfer from Plant/Light Vehicle Reserve (EQ)	0	0	(278,000)	0	0	
6225	Realisation on Disposal of Assets	0	0	0	0	0	
7135	Loan Funds Rec'd.	0	0	(240,000)	0	0	
	Total Capital Expenditure / Reserve Transfers	0	0	323,000	787,152		
	Total Road Plant Purchases	0	0	156,994	714,598		

		2021/2022	2021/2022	2021/2022	2020/2021			
41	Traffic Control	Year to Date Actuals	Year to Date Budget	Full Year Original Budget	30 June 21 YTD Actuals	BUDGET VARIATION	>\$10K	Budget PROFILE Comments
COA	Operating Expenditure							
4102	Admin Allocation (Traffic Control)	11,614	11,670	46,679	38,608	56		
4572	Traffic Control Expense	0	0	3,000	0	0		
7572	Traffic Counters Expense	0	0	0	0	0		
					•			
	Total Operating Expenditure	11,614	11,670	49,679	38,608			
COA	Operating Revenue							
7513	Licensing Commission Income	(1,549)	(876)	(3,500)	(3,414)	673		
7573	Traffic Counter Income	0	0	0	(3,200)	0		
	Total Operating Revenue	(1,549)	(876)	(3,500)	(6,614)			
	Capital Expenditure / Reserve Transfers							
7574	Tools & Equipment Purchases (NCA)	0	0	10,000	13,243	0		
7685	Proceeds from Disposal of Assets	0	0	0	0	0		
	Total Capital Expenditure / Reserve Transfers	0	0	10,000	13,243			
							1	
	Total Traffic Control	10,065	10,794	56,179	45,237		]	
	Total Transport	559,790	124,273	3,918,014	4,030,767			

Prog	Economic Services	2021/2022	2021/2022	2021/2022	2020/2021			
44	Rural Services	Year to Date Actuals	Year to Date Budget	Full Year Original Budget	30 June 21 YTD Actuals	BUDGET VARIATION	>\$10K	Budget PROFILE Comments
COA	Operating Expenditure							
3362	Ranger Allocation (Roadside Spraying)	2,266	4,710	18,839	8,867	2,444		
3852	Weed & Vermin Control Consultancy	0	0	3,000	0	0		
4462	Admin Allocation (Rural Services)	2,518	2,901	11,602	9,853	383		
6722	Noxious Weeds & Pest Expense	5,864	3,750	11,664	10,043	(2,114)		
	Total Operating Expenditure	10,648	11,361	45,105	28,764			
COA	Capital Expenditure / Reserve Transfers							
4404	Plant & Equipment Purchases (NCA)	0	0	0	0	0		
	Total Rural Services	10,648	11,361	45,105	28,764			

		2021/2022	2021/2022	2021/2022	2020/2021			
45	Tourism and Area Promotion	Year to Date Actuals	Year to Date Budget	Full Year Original Budget	30 June 21 YTD Actuals	BUDGET VARIATION	>\$10K	Budget PROFILE Comments
COA	Operating Expenditure							
3952	Signage Expense (Tourism)	0	0	0	0	0		
3982	Tourism Expense	117	0	0	1,410	(117)		
4282	Promotional Expense (Tourism)	0	0	39,500	550	0		
	Total Operating Expenditure	117	0	39,500	1,960			
3973	Operating Revenue Contr. & Reim. (Tourism). Total Operating Revenue	0 <b>0</b>	0 <b>0</b>	0 <b>0</b>	0 <b>0</b>	0		
	Total Tourism and Area Promotion	117	0	39,500	1,960			

		2021/2022	2021/2022	2021/2022	2020/2021			
46	Building Control	Year to Date Actuals	Year to Date Budget	Full Year Original	30 June 21	BUDGET	>\$10K	Budget PROFILE Comments
40	Building Control	Tear to Date Actuals	rear to Date Budget	Budget	YTD Actuals	VARIATION	>\$10K	Budget PROFILE Comments
604	On a seating Francisch und							
	Operating Expenditure	34,023	22 412	132,050	120 206	(1.610)		
	Building Surveyor Expenses	34,023	32,413 0	10,000	138,386	(1,610)		
	Provision for Leave (Building Control)			· · · · · · · · · · · · · · · · · · ·		0		
	Non Contract Expenses	0	0	1,000	0	0		
4622	Admin Allocation (Building Control)	20,324	20,421	81,687	67,563	97		
	Total Operating Expenditure	54,347	52,834	224,737	205,949		•	
		·	,	,				
	Operating Revenue							
	Building Licenses Income	(1,031)	(3,000)	(12,000)	(29,838)	(1,969)		
	CTF Commissions Received	(83)	(45)	(180)	(225)	38		
	Building Commissions Received	(75)	(114)	(450)	(586)	(39)		
4183	Contributions & Reimbursements (Building Control)	0	0	0	0	0		
	Total Operating Revenue	(1,188)	(3,159)	(12,630)	(30,649)			
COA	Capital Expenditure / Reserve Transfers							
	Transfer from Leave Reserve (EQ)	0	0	0	0	0		
	Total Capital Expenditure/Reserve Transfers	0	0	0	0	1		
	,	-	-	-	<del>-</del>		•	
	Total Building Control	53,159	49,675	212,107	175,300		•	
		2021/2022	2021/2022	2021/2022	2020/2021			
			·	Full Year Original	30 June 21	BUDGET		
49	Other Economic Services	Year to Date Actuals	Year to Date Budget	Budget	YTD Actuals	VARIATION	>\$10K	Budget PROFILE Comments
CO 4	On analysis of Francisco districts							
	Operating Expenditure Water Supply Stand Pipes Expense	0	0	300	0	0		
	Admin Allocation (Other Economic Services)	11,614	11,670	46,679	48,259	56		
4222 4242	Rehabilitation of Gravel Pits Expense	0	0	5,000	46,239	0		
	Purchase of Stamps	0	0	50	20	0		
4232	Furchase of Staffips	U	U	50		U		
4272	Other Expenditure				-			
	•	2,273	3,274	10,100	28	1,001		
					28	1,001		
	Total Operating Expenditure	2,273 13,887	3,274 <b>14,944</b>	10,100 <b>62,129</b>		1,001		
COA	Total Operating Expenditure				28	1,001		
<b>COA</b> 4223					28	1,001		
4223	Total Operating Expenditure Operating Revenue	13,887	14,944	62,129	28 <b>48,307</b>	,		Annual fee for use of box \$64 yet to be invoiced
4223 4243	Total Operating Expenditure  Operating Revenue  Commission Received Australia Post	13,887 (1,926)	<b>14,944</b> (1,749)	<b>62,129</b> (7,000)	28 <b>48,307</b> (8,713)	177		Annual fee for use of box \$64 yet to be invoiced
4223 4243 4253	Total Operating Expenditure  Operating Revenue  Commission Received Australia Post  Annual Post Office Box Fee	13,887 (1,926)	(1,749) (3,300)	(7,000) (3,300)	28 <b>48,307</b> (8,713) (3,300)	177 (3,300)		Annual fee for use of box \$64 yet to be invoiced
4223 4243 4253 4333	Total Operating Expenditure  Operating Revenue  Commission Received Australia Post  Annual Post Office Box Fee  Postage Stamp Income	13,887 (1,926) 0 (3)	(1,749) (3,300) (17)	(7,000) (3,300) (50)	28 48,307 (8,713) (3,300) (25)	177 (3,300) (14)		Annual fee for use of box \$64 yet to be invoiced
4223 4243 4253 4333	Total Operating Expenditure  Operating Revenue  Commission Received Australia Post  Annual Post Office Box Fee Postage Stamp Income Photocopying Income Shire Leased Reserves Income	(1,926) 0 (3) (2) (600)	(1,749) (3,300) (17) 0 (300)	(7,000) (3,300) (50) 0 (450)	28 48,307 (8,713) (3,300) (25) (42) (450)	177 (3,300) (14) 2		Annual fee for use of box \$64 yet to be invoiced
4223 4243 4253 4333	Total Operating Expenditure  Operating Revenue  Commission Received Australia Post  Annual Post Office Box Fee  Postage Stamp Income  Photocopying Income	13,887 (1,926) 0 (3) (2)	(1,749) (3,300) (17) 0	(7,000) (3,300) (50) 0	28 48,307 (8,713) (3,300) (25) (42)	177 (3,300) (14) 2		Annual fee for use of box \$64 yet to be invoiced
4223 4243 4253 4333 4913	Total Operating Expenditure  Operating Revenue Commission Received Australia Post Annual Post Office Box Fee Postage Stamp Income Photocopying Income Shire Leased Reserves Income Total Operating Revenue	(1,926) 0 (3) (2) (600)	(1,749) (3,300) (17) 0 (300)	(7,000) (3,300) (50) 0 (450)	28 48,307 (8,713) (3,300) (25) (42) (450)	177 (3,300) (14) 2		Annual fee for use of box \$64 yet to be invoiced
4223 4243 4253 4333 4913	Total Operating Expenditure  Operating Revenue  Commission Received Australia Post  Annual Post Office Box Fee Postage Stamp Income Photocopying Income Shire Leased Reserves Income	(1,926) 0 (3) (2) (600)	(1,749) (3,300) (17) 0 (300)	(7,000) (3,300) (50) 0 (450)	28 48,307 (8,713) (3,300) (25) (42) (450)	177 (3,300) (14) 2		Annual fee for use of box \$64 yet to be invoiced
4223 4243 4253 4333 4913 COA	Total Operating Expenditure  Operating Revenue  Commission Received Australia Post  Annual Post Office Box Fee  Postage Stamp Income  Photocopying Income  Shire Leased Reserves Income  Total Operating Revenue  Capital Expenditure / Reserve Transfers  Transfer to Water Strategy Reserve (EQ)	(1,926) 0 (3) (2) (600) (2,531)	(1,749) (3,300) (17) 0 (300) (5,366)	(7,000) (3,300) (50) 0 (450) (10,800)	28  48,307  (8,713) (3,300) (25) (42) (450)  (12,531)	177 (3,300) (14) 2 300		Annual fee for use of box \$64 yet to be invoiced
4223 4243 4253 4333 4913 COA	Total Operating Expenditure  Operating Revenue  Commission Received Australia Post Annual Post Office Box Fee Postage Stamp Income Photocopying Income Shire Leased Reserves Income  Total Operating Revenue  Capital Expenditure / Reserve Transfers	(1,926) 0 (3) (2) (600)	(1,749) (3,300) (17) 0 (300) (5,366)	(7,000) (3,300) (50) 0 (450) (10,800)	28 48,307 (8,713) (3,300) (25) (42) (450) (12,531)	177 (3,300) (14) 2 300		Annual fee for use of box \$64 yet to be invoiced
4223 4243 4253 4333 4913 COA	Total Operating Expenditure  Operating Revenue  Commission Received Australia Post  Annual Post Office Box Fee  Postage Stamp Income  Photocopying Income  Shire Leased Reserves Income  Total Operating Revenue  Capital Expenditure / Reserve Transfers  Transfer to Water Strategy Reserve (EQ)	(1,926) 0 (3) (2) (600) (2,531)	(1,749) (3,300) (17) 0 (300) (5,366)	(7,000) (3,300) (50) 0 (450) (10,800)	28  48,307  (8,713) (3,300) (25) (42) (450)  (12,531)	177 (3,300) (14) 2 300		Annual fee for use of box \$64 yet to be invoiced

Prog	Other Property & Services	2021/2022	2021/2022	2021/2022	2020/2021			
				Full Year Original	30 June 21	BUDGET		Product PROFILE Community
47	Plant Depreciation	Year to Date Actuals	Year to Date Budget	Budget	YTD Actuals	VARIATION	>\$10K	Budget PROFILE Comments
COA	Operating Expenditure							
5012	Depreciation (Other Property & Services)	95,571	85,878	343,517	364,676	(9,693)		
7102	Depreciation of Unclassified Assets (Other Property & Services)	0	0	0	0	0		
6890	Depreciation Posted to Jobs (Other Property & Services)	(79,347)	(85,878)	(343,517)	(364,676)	(6,532)		
	Total Plant Depreciation	16,224	0	0	0			
Prog	Other Property & Services	2021/2022	2021/2022	2021/2022	2020/2021			
				Full Year Original	30 June 21	BUDGET		
50	Private Works	Year to Date Actuals	Year to Date Budget	Budget	YTD Actuals	VARIATION	>\$10K	Budget PROFILE Comments
COA	Operating Expenditure							
7302	Private Works Expense	141	0	10,000	5,992	(141)		
COA	Operating Income							
7333	Private Works Income	(1,058)	(214)	(11,000)	(8,825)	844		
	Total Private Works	(918)	(214)	(1,000)	(2,833)			
		2021/2022	2021/2022	2021/2022	2020/2021			
				Full Year Original	30 June 21	BUDGET		
								Budget PROFILE Comments

		2021/2022	2021/2022	2021/2022	2020/2021			
				Full Year Original	30 June 21	BUDGET		D. Josephorne Community
52	Public Works Overheads	Year to Date Actuals	Year to Date Budget	Budget	YTD Actuals	VARIATION	>\$10K	Budget PROFILE Comments
COA	Operating Expenditure							
0342	Provision for Long Service Leave (Public Works Overheads)	0	0	20,000	(9,930)	0		
4312	Superannuation Council 3% (Public Works Overheads)	2,727	4,134	16,540	13,499	1,407		
4322	Superannuation (Manager of Works)	2,850	2,880	11,524	10,641	30		
4332	Superannuation (Public Works Overheads)	18,705	23,805	95,219	74,830	5,100		
4342	Salaries & Wages (Works Manager)	27,880	28,158	112,636	109,943	278		
4352	Superannuation Council 3% (Manager of Works)	851	864	3,457	3,360	13		
4372	Public Works Sundry Expense	2,378	5,342	9,200	10,607	2,964		
4382	Works Manager Expenses	886	1,038	4,150	3,614	152		
4392	External Engineering Services	0	3,250	13,000	9,350	3,250		
4402	Sick Leave (Public Works Overheads)	8,092	4,986	38,239	25,646	(3,106)		S&W Works and Gardeners
4412	Annual Leave (Public Works Overheads)	6,206	21,527	94,625	75,243	15,321	*	Timing
4432	Public Holiday Pay (Public Works Overheads)	3,105	3,379	45,047	39,692	274		
4422	Long Service Leave Expense (Public Works Overheads)	0	0	0	25,305	0		
4442	Occupational Health & Safety Expense	2,067	2,167	15,000	4,160	100		
4452	Protective Uniform/ Minor Workwear	1,081	0	8,293	9,191	(1,081)		
4602	Training Expense	1,730	2,083	15,000	3,259	353		
4652	Works Staff Allowances (Public Works Overheads)	5,538	8,376	33,500	23,288	2,838		
5202	Admin Allocation (Public Works Overheads)	37,745	37,926	151,705	125,474	181		
6782	Workers Compensation Insurance (Public Works Overheads)	9,581	10,173	20,854	18,134	592		
7422	Less Public Works Overheads Allocated to W & S	(184,795)	(176,997)	(707,990)	(561,824)	7,798		
	Total Operating Expenditure	(53,373)	(16,909)	(0)	(0)			
COA	Operating Revenue							
0333	Contrib. & Reimb. (PWO).	0	0	0	0	0		
COA	Capital Expenditure / Reserve Transfers							
7631	Transfer from Leave Reserve (EQ)	0	0	0	0	0		
	Total Public Works Overheads	(53,373)	(16,909)	(0)	(0)			

		•						
		2021/2022	2021/2022	2021/2022	2020/2021			
				Full Year Original	30 June 21	BUDGET		Budget PROFILE Comments
53	Plant Operation Costs	Year to Date Actuals	Year to Date Budget	Budget	YTD Actuals	VARIATION	>\$10K	budget i Northe comments
co.	Outputing Forest diame							
COA	Operating Expenditure					-		
4472	In House Repairs & Maintenance	58,420	52,005	208,030	197,917	(6,415)		
4482	Tyre Purchase Expense	2,849	14,376	57,500	34,260	11,527	*	Timing- Tyre Purchase
4492	Parts & Outside Repairs Expense	26,504	37,500	150,000	147,185	10,996	*	Timing - Parts & Outside Repairs Materials & Services
4502	Plant Licences Expense	31	9,196	19,000	18,711	9,166		
4532	Tools & Consumables	3,520	5,001	20,000	20,612	1,481		
4542	Fuel, Oil & Grease	64,509	78,750	300,000	216,793	14,241	*	Timing purchase of Fuel & Oil Expenses
4552	Cutting Edges & Tips	(739)	3,000	12,000	8,575	3,739		Timing - Refunds in full
5112	Admin Allocation (Plant Operations)	5,807	5,835	23,339	19,304	28		
6772	Insurance Expense (Plant Operations)	41,456	39,989	43,599	37,912	(1,467)		
4512	Less POC Allocated to W & S	(182,221)	(198,366)	(793,468)	(656,863)	(16,145)	*	31 - Program 14 POC allocated across jobs less coa 4513 diesel fuel rebates from plant use
	Total Operating Expenditure	20,136	47,286	40,000	44,407			
COA	Operating Revenue							
4513	Diesel Fuel Rebate	(9,172)	(9,999)	(40,000)	(44,407)	(827)		20 - Diesel Fuel Rebate receied through BAS
	Total Operating Revenue	(9,172)	(9,999)	(40,000)	(44,407)			
	Total Operating Revenue	(5,172)	(3,333)	(40,000)	(107,407)	+		
	Total Plant Operation Costs	10,964	37,287	(0)	0			

		2021/2022	2021/2022	2021/2022	2020/2021			
		, ,		Full Year Original	30 June 21	BUDGET		
55	Salaries and Wages	Year to Date Actuals	Year to Date Budget	Budget	YTD Actuals	VARIATION	>\$10K	Budget PROFILE Comments
			, and the second	J				
COA	Operating Expenditure							
4362	Unallocated Wages	0	0	0	0	0		
4570	S&W Gov, Corporate & Development Services	273,327	276,216	1,104,869	963,443	2,889		
	S&W Works & Services	252,478	297,225	1,188,901	1,063,206	44,747	*	Timing Sal & Wages ordinary hours, overtime & casual pool
4600	Less Salary & Wages Allocated	(543,209)	(573,444)	(2,293,770)	(2,009,244)	(30,235)	*	Timing Sal & Wages ordinary hours, overtime & casual pool
4592	Workers Compensation Paid	0	0	0	0	0		
	Total Operating Expenditure	(17,404)	(3)	0	17,404			
COA	Operating Revenue							
4613	Salaries & Wages Reimbursement Received	0	0	0	0	0		
4623	Paid Parental Leave Scheme Income	0	0	0	0	0		
	Total Operating Revenue	0	0	0	0			
	Total Salaries and Wages	(17,404)	(3)	0	17,404			

		2021/2022	2021/2022	2021/2022	2020/2021			
56	Unclassified	Year to Date Actuals	Year to Date Budget	Full Year Original Budget	30 June 21 YTD Actuals	BUDGET VARIATION	>\$10K	Budget PROFILE Comments
	Operating Expenditure							
5022	Overpayments/Recoverables - Expenditure	0	2,500	10,000	8,774	2,500		
	Total Operating Expenditure	0	2,500	10,000	8,774			
COA	Operating Revenue							
2385	Proceeds from Disposal of Assets	0	0	(20,000)	0	0		
5023	Overpayments/Recoverables - Income	0	(2,500)	(10,000)	(7,298)	(2,500)		
3813	Profit on Revaluation	0	0	0	0	0	0	
	Total Operating Revenue	0	(2,500)	(30,000)	(7,298)			
	Capital Expnediture							
4801	Transfer to Land Development Reserve (EQ)	1	0	20,000	17	(1)		
	Total Unclassified	1	0	0	1,492			
					•			
	Total Other Property and Services	(44,505)	20,161	(1,001)	16,062			

Chq/EFT         Date         Name         Amount           MUNICIPAL ACCOUNT         EFT25653         03/09/2021         Building and Construction Industry Training Fund         −237.16           EFT25655         03/09/2021         Rod O'Bree         −700.00           EFT25656         03/09/2021         Shire of Chapman Valley         −26.50           EFT25657         03/09/2021         Telstra Corporation Limited         −155.58           EFT25658         03/09/2021         Geraldton Trophy Centre         −22.00           EFT25659         03/09/2021         Geraldton Trophy Centre         −22.00           EFT25661         03/09/2021         Geraldton Trophy Centre         −22.00           EFT25662         03/09/2021         Geraldan Print & Graphics         −495.00           EFT25661         03/09/2021         Landgate         −41.30           EFT25662         03/09/2021         Limitless Promotions         −165.00           EFT25663         03/09/2021         Mildes Glass & Fly Screens Pty Ltd         −630.00           EFT25665         03/09/2021         Mildes Glass & Fly Screens Pty Ltd         −165.00           EFT25666         03/09/2021         Mest Kill WA         −1760.00           EFT25667         03/09/2021         Pest A
EFT25653         03/09/2021         Building and Construction Industry Training Fund         -237.16           EFT25654         03/09/2021         Department of Mines, Industry Regulation & Safety         -188.03           EFT25655         03/09/2021         Shire of Chapman Valley         -26.50           EFT25656         03/09/2021         Shire of Chapman Valley         -26.50           EFT25657         03/09/2021         Telstra Corporation Limited         -155.58           EFT25658         03/09/2021         Geraldton Trophy Centre         -22.00           EFT25659         03/09/2021         Geraldton Trophy Centre         -22.00           EFT25661         03/09/2021         Geraldton Trophy Centre         -22.00           EFT25662         03/09/2021         Geraldton Trophy Centre         -22.00           EFT25661         03/09/2021         Geraldton Trophy Centre         -202.00           EFT25662         03/09/2021         Geraldton Trophy Centre         -202.00           EFT25663         03/09/2021         Geraldton Trophy Centre         -202.00           EFT25664         03/09/2021         Limitless Promotions         -165.00           EFT25665         03/09/2021         Miles Glass & Fly Screens Pty Ltd         -227.06           EFT25666
EFT25654         03/09/2021 Department of Mines, Industry Regulation & Safety         -188.03           EFT25655         03/09/2021 Shire of Chapman Valley         -26.50           EFT25656         03/09/2021 Telstra Corporation Limited         -15.55.8           EFT25657         03/09/2021 Complete Office Supplies         -389.45           EFT25658         03/09/2021 Geraldton Trophy Centre         -22.00           EFT25660         03/09/2021 Greenfield Technical Service         -3025.00           EFT25661         03/09/2021 Guardian Print & Graphics         -41.30           EFT25663         03/09/2021 Landgate         -41.30           EFT25664         03/09/2021 Mildeest Chemical & Paper         -227.06           EFT25665         03/09/2021 Mildeest Chemical & Paper         -227.06           EFT25666         03/09/2021 Mildeest Chemical & Paper         -227.06           EFT25667         03/09/2021 Mildeest Chemical & Paper         -227.06           EFT25668         03/09/2021 Mildeest Chemical & Paper         -227.06           EFT25669         03/09/2021 Mildeest Chemical & Paper         -227.06           EFT25667         03/09/2021 Safetycare Australia Pty Ltd         -103.00           EFT25668         03/09/2021 May Patralian Safetycare Australia Pty Ltd         -20.00           EFT25679
EFT25655         03/09/2021         Rod O'Bree         -700.00           EFT25656         03/09/2021         Telstra Corporation Limited         -155.58           EFT25657         03/09/2021         Cerptation Limited         -155.58           EFT25658         03/09/2021         Geraldton Trophy Centre         -22.00           EFT25660         03/09/2021         Geraldton Trophy Centre         -22.00           EFT25661         03/09/2021         Guardian Print & Graphics         -495.00           EFT25662         03/09/2021         Landgate         -41.30           EFT25663         03/09/2021         Limitless Promotions         -165.00           EFT25664         03/09/2021         Miles Glass & Fly Screens Pty Ltd         -630.00           EFT25665         03/09/2021         Miles Glass & Fly Screens Pty Ltd         -630.00           EFT25666         03/09/2021         Queens Supa IGA Supermarket         -115.24           EFT25667         03/09/2021         Queens Supa IGA Supermarket         -115.24           EFT25668         03/09/2021         Queens Supa IGA Supermarket         -103.40           EFT25669         03/09/2021         All Palming & Logistics Pty Ltd         -2860.00           EFT25679         03/09/2021         Walland Flass A
EFT25656         03/09/2021 Shire of Chapman Valley         -26.50           EFT25657         03/09/2021 Telstra Corporation Limited         -155.58           EFT25658         03/09/2021 Complete Office Supplies         -389.45           EFT25659         03/09/2021 Geraldton Trophy Centre         -22.00           EFT25661         03/09/2021 Guardian Print & Graphics         -495.00           EFT25662         03/09/2021 Landgate         -41.30           EFT25663         03/09/2021 Limitless Promotions         -165.00           EFT25664         03/09/2021 Midwest Chemical & Paper         -227.06           EFT25665         03/09/2021 Midwest Chemical & Paper         -227.06           EFT25666         03/09/2021 Midwest Chemical & Paper         -227.06           EFT25667         03/09/2021 Midwest Chemical & Paper         -227.06           EFT25666         03/09/2021 Midwest Chemical & Paper         -227.06           EFT25667         03/09/2021 Midwest Chemical & Paper         -227.06           EFT25668         03/09/2021 Midwest Chemical & Paper         -227.06           EFT25667         03/09/2021 Midwest Chemical & Paper         -106.00           EFT25668         03/09/2021 Midwest Chemical & Paper         -227.00           EFT25679         03/09/2021 Wa Planting & Logistics Pty Ltd
EFT25657         03/09/2021 Telstra Corporation Limited         -155.58           EFT25658         03/09/2021 Complete Office Supplies         -389.45           EFT25659         03/09/2021 Grealdton Trophy Centre         -22.00           EFT25660         03/09/2021 Greenfield Technical Service         -3025.00           EFT25661         03/09/2021 Guardian Print & Graphics         -495.00           EFT25662         03/09/2021 Limitless Promotions         -165.00           EFT25663         03/09/2021 Midwest Chemical & Paper         -227.06           EFT25666         03/09/2021 Miles Glass & Fly Screens Pty Ltd         -630.00           EFT25666         03/09/2021 Queens Supa IGA Supermarket         -115.24           EFT25667         03/09/2021 Safetycare Australia Pty Ltd         -1045.00           EFT25669         03/09/2021 We Planning & Logistics Pty Ltd         -2860.00           EFT25670         03/09/2021 We Planning & Logistics Pty Ltd         -2860.00           EFT25671         03/09/2021 We Planning & Logistics Pty Ltd         -2860.00           EFT25672         08/09/2021 We Planning & Logistics Pty Ltd         -2860.00           EFT25673         08/09/2021 We Planning & Logistics Pty Ltd         -2860.00           EFT25674         06/09/2021 We Stpac Geraldton         -21480.55 <td< td=""></td<>
EFT25658         03/09/2021         Complete Office Supplies         -389.45           EFT25659         03/09/2021         Geraldton Trophy Centre         -22.00           EFT25660         03/09/2021         Greenfield Technical Service         -3025.00           EFT25661         03/09/2021         Guardian Print & Graphics         -495.00           EFT25662         03/09/2021         Landgate         -41.30           EFT25663         03/09/2021         Limitless Promotions         -165.00           EFT25664         03/09/2021         Midwest Chemical & Paper         -227.06           EFT25665         03/09/2021         Miles Glass & Fly Screens Pty Ltd         -630.00           EFT25666         03/09/2021         Pest A Kill WA         -1760.00           EFT25667         03/09/2021         Pest A Kill WA         -1762.00           EFT25668         03/09/2021         Safetycare Australia Pty Ltd         -1045.00           EFT25669         03/09/2021         Safetycare Australia Pty Ltd         -2860.00           EFT25671         03/09/2021         Westline Contracting         -165.00           EFT25672         08/09/2021         Westline Contracting         -21480.55           EFT25673         08/09/2021         Westline Australia Treasury Cor
EFT25659         03/09/2021 Geraldton Trophy Centre         -22.00           EFT25660         03/09/2021 Greenfield Technical Service         -3025.00           EFT25661         03/09/2021 Guardian Print & Graphics         -495.00           EFT25662         03/09/2021 Limdgate         -41.30           EFT25663         03/09/2021 Limitless Promotions         -165.00           EFT25664         03/09/2021 Midwest Chemical & Paper         -227.06           EFT25665         03/09/2021 Miles Glass & Fly Screens Pty Ltd         -630.00           EFT25666         03/09/2021 Pest A Kill WA         -1760.00           EFT25667         03/09/2021 Safetycare Australia Pty Ltd         -1045.00           EFT25668         03/09/2021 Safetycare Australia Pty Ltd         -1045.00           EFT25669         03/09/2021 Think Water Geraldton         -103.40           EFT25670         03/09/2021 Westline Contracting         -165.00           EFT25671         03/09/2021 Westline Contracting         -3265.00           EFT25672         08/09/2021 Westline Contracting         -3225.20           EFT25673         08/09/2021 Westpac Geraldton         -224.80           EFT25674         06/09/2021 Westpac Geraldton         -22.60           EFT25675         10/09/2021 Editactions         -10.00
EFT25660         03/09/2021         Greenfield Technical Service         -3025.00           EFT25661         03/09/2021         Guardian Print & Graphics         -495.00           EFT25662         03/09/2021         Landgate         -41.30           EFT25663         03/09/2021         Limitless Promotions         -165.00           EFT25664         03/09/2021         Midwest Chemical & Paper         -227.06           EFT25665         03/09/2021         Midwest Chemical & Paper         -630.00           EFT25666         03/09/2021         Miles Glass & Fly Screens Pty Ltd         -630.00           EFT25667         03/09/2021         Queens Supa IGA Supermarket         -115.24           EFT25668         03/09/2021         Seftycare Australia Pty Ltd         -1045.00           EFT25669         03/09/2021         Think Water Geraldton         -1045.00           EFT25670         03/09/2021         WaP Inning & Logistics Pty Ltd         -2860.00           EFT25671         03/09/2021         Westline Contracting         -1650.00           EFT25672         08/09/2021         Westline Contracting         -21480.55           EFT25673         08/09/2021         Westline Contracting         -21480.55           EFT25674         06/09/2021         Westline C
EFT25661       03/09/2021 Guardian Print & Graphics       -495.00         EFT25662       03/09/2021 Landgate       -41.30         EFT25663       03/09/2021 Limitless Promotions       -165.00         EFT25664       03/09/2021 Milwest Chemical & Paper       -227.06         EFT25665       03/09/2021 Miles Glass & Fly Screens Pty Ltd       -630.00         EFT25666       03/09/2021 Pest A Kill WA       -1760.00         EFT25667       03/09/2021 Safetycare Australia Pty Ltd       -1045.00         EFT25668       03/09/2021 Safetycare Australia Pty Ltd       -1045.00         EFT25670       03/09/2021 Wa Planning & Logistics Pty Ltd       -2860.00         EFT25671       03/09/2021 Westline Contracting       -165.00         EFT25672       08/09/2021 Ugle Fabrications       -3225.20         EFT25673       08/09/2021 Westpac Geraldton       -21480.55         EFT25674       06/09/2021 Westpac Geraldton       -92.60         EFT25675       10/09/2021 Edwest       -1474.00         EFT25676       10/09/2021 Five Star Business Solutions & Innovation       -1721.02         EFT25677       10/09/2021 Glenfield Fresh IGA       -34.75         EFT25678       10/09/2021 Refuel Australia       -5582.18         EFT25680       10/09/2021 Sun City Plumbing
EFT25662       03/09/2021 Landgate       -41.30         EFT25663       03/09/2021 Limitless Promotions       -165.00         EFT25664       03/09/2021 Midwest Chemical & Paper       -227.06         EFT25665       03/09/2021 Miles Glass & Fly Screens Pty Ltd       -630.00         EFT25666       03/09/2021 Pest A Kill WA       -1760.00         EFT25667       03/09/2021 Queens Supa IGA Supermarket       -115.24         EFT25668       03/09/2021 Safetycare Australia Pty Ltd       -1045.00         EFT25679       03/09/2021 Think Water Geraldton       -103.40         EFT25670       03/09/2021 Wet Planning & Logistics Pty Ltd       -2860.00         EFT25671       03/09/2021 Westline Contracting       -165.00         EFT25672       08/09/2021 Westlene Contracting       -165.00         EFT25673       08/09/2021 Western Australian Treasury Corporation       -21480.55         EFT25674       06/09/2021 Westpac Geraldton       -92.60         EFT25675       10/09/2021 Catwest       -1474.00         EFT25676       10/09/2021 Five Star Business Solutions & Innovation       -1721.02         EFT25677       10/09/2021 Refuel Australia       -3548.91         EFT25678       10/09/2021 Refuel Australia       -5582.18         EFT25680       10/09/2021 TeletracN
EFT25663       03/09/2021 Limitless Promotions       -165.00         EFT25664       03/09/2021 Midwest Chemical & Paper       -227.06         EFT25665       03/09/2021 Miles Glass & Fly Screens Pty Ltd       -630.00         EFT25666       03/09/2021 Pest A Kill WA       -1760.00         EFT25667       03/09/2021 Queens Supa IGA Supermarket       -115.24         EFT25668       03/09/2021 Safetycare Australia Pty Ltd       -1045.00         EFT25679       03/09/2021 Think Water Geraldton       -103.40         EFT25670       03/09/2021 WA Planning & Logistics Pty Ltd       -2860.00         EFT25671       03/09/2021 Westline Contracting       -165.00         EFT25672       08/09/2021 Ugle Fabrications       -3225.20         EFT25673       08/09/2021 Westpac Geraldton       -21480.55         EFT25674       06/09/2021 Westpac Geraldton       -92.60         EFT25675       10/09/2021 Catwest       -1474.00         EFT25676       10/09/2021 Five Star Business Solutions & Innovation       -1721.02         EFT25677       10/09/2021 Glenfield Fresh IGA       -34.75         EFT25678       10/09/2021 Regular Australia       -3548.91         EFT25680       10/09/2021 Regular Australia       -552.10         EFT25681       10/09/2021 TeletracNavman Austral
EFT25664       03/09/2021 Midwest Chemical & Paper       -227.06         EFT25665       03/09/2021 Miles Glass & Fly Screens Pty Ltd       -630.00         EFT25666       03/09/2021 Pest A Kill WA       -1760.00         EFT25667       03/09/2021 Queens Supa IGA Supermarket       -115.24         EFT25668       03/09/2021 Safetycare Australia Pty Ltd       -1045.00         EFT25679       03/09/2021 Think Water Geraldton       -103.40         EFT25670       03/09/2021 We Planning & Logistics Pty Ltd       -2860.00         EFT25671       03/09/2021 Westline Contracting       -165.00         EFT25672       08/09/2021 Ugle Fabrications       -3225.20         EFT25673       08/09/2021 Western Australian Treasury Corporation       -21480.55         EFT25674       06/09/2021 Westpac Geraldton       -92.60         EFT25675       10/09/2021 Catwest       -1474.00         EFT25676       10/09/2021 Five Star Business Solutions & Innovation       -1721.02         EFT25677       10/09/2021 Glenfield Fresh IGA       -34.75         EFT25678       10/09/2021 Refuel Australia       -5582.18         EFT25689       10/09/2021 Sun City Plumbing       -5582.18         EFT25681       10/09/2021 TeletracNavman Australia       -769.45         EFT25682       10/09/2
EFT25665       03/09/2021       Milles Glass & Fly Screens Pty Ltd       -630.00         EFT25666       03/09/2021       Pest A Kill WA       -1760.00         EFT25667       03/09/2021       Queens Supa IGA Supermarket       -115.24         EFT25668       03/09/2021       Safetycare Australia Pty Ltd       -1045.00         EFT25669       03/09/2021       Think Water Geraldton       -103.40         EFT25670       03/09/2021       Wa Planning & Logistics Pty Ltd       -2860.00         EFT25671       03/09/2021       Westline Contracting       -165.00         EFT25672       08/09/2021       Ugle Fabrications       -3225.20         EFT25673       08/09/2021       Westpac Geraldton       -92.60         EFT25674       06/09/2021       Westpac Geraldton       -92.60         EFT25675       10/09/2021       Five Star Business Solutions & Innovation       -1721.02         EFT25676       10/09/2021       Five Star Business Solutions & Innovation       -1721.02         EFT25677       10/09/2021       Hersey's Safety Pty Ltd       -354.75         EFT25678       10/09/2021       Refuel Australia       -558.218         EFT25680       10/09/2021       Sun City Plumbing       -70.00         EFT25681       10/
EFT25666       03/09/2021 Pest A Kill WA       -1760.00         EFT25667       03/09/2021 Queens Supa IGA Supermarket       -115.24         EFT25668       03/09/2021 Safetycare Australia Pty Ltd       -1045.00         EFT25669       03/09/2021 Think Water Geraldton       -103.40         EFT25670       03/09/2021 WA Planning & Logistics Pty Ltd       -2860.00         EFT25671       03/09/2021 Westline Contracting       -165.00         EFT25672       08/09/2021 Ugle Fabrications       -3225.20         EFT25673       08/09/2021 Western Australian Treasury Corporation       -21480.55         EFT25674       06/09/2021 Westpac Geraldton       -92.60         EFT25675       10/09/2021 Catwest       -1474.00         EFT25676       10/09/2021 Five Star Business Solutions & Innovation       -1721.02         EFT25677       10/09/2021 Glenfield Fresh IGA       -34.75         EFT25678       10/09/2021 Hersey's Safety Pty Ltd       -3548.91         EFT25679       10/09/2021 Refuel Australia       -5582.18         EFT25680       10/09/2021 Sun City Plumbing       -270.00         EFT25681       10/09/2021 Toll Transport Pty Ltd       -24.93         EFT25682       10/09/2021 Australia Post       -910.46         EFT25684       15/09/2021 JA Diesel Pty Ltd </td
EFT25667       03/09/2021 Queens Supa IGA Supermarket       -115.24         EFT25668       03/09/2021 Safetycare Australia Pty Ltd       -1045.00         EFT25669       03/09/2021 Think Water Geraldton       -103.40         EFT25670       03/09/2021 WA Planning & Logistics Pty Ltd       -2860.00         EFT25671       03/09/2021 Westline Contracting       -165.00         EFT25672       08/09/2021 Ugle Fabrications       -3225.20         EFT25673       08/09/2021 Western Australian Treasury Corporation       -21480.55         EFT25674       06/09/2021 Westpac Geraldton       -92.60         EFT25675       10/09/2021 Catwest       -1474.00         EFT25676       10/09/2021 Five Star Business Solutions & Innovation       -1721.02         EFT25677       10/09/2021 Glenfield Fresh IGA       -34.75         EFT25678       10/09/2021 Hersey's Safety Pty Ltd       -3548.91         EFT25679       10/09/2021 Refuel Australia       -5582.18         EFT25680       10/09/2021 Sun City Plumbing       -270.00         EFT25681       10/09/2021 TeletracNavman Australia       -769.45         EFT25682       10/09/2021 Australia Post       -910.46         EFT25684       15/09/2021 Australia Post       -550.00         EFT25685       15/09/2021 JA Diesel Pty Ltd
EFT25668       03/09/2021 Safetycare Australia Pty Ltd       -1045.00         EFT25669       03/09/2021 Think Water Geraldton       -103.40         EFT25670       03/09/2021 WA Planning & Logistics Pty Ltd       -2860.00         EFT25671       03/09/2021 Westline Contracting       -165.00         EFT25672       08/09/2021 Ugle Fabrications       -3225.20         EFT25673       08/09/2021 Westpac Geraldton       -21480.55         EFT25674       06/09/2021 Westpac Geraldton       -92.60         EFT25675       10/09/2021 Catwest       -1474.00         EFT25676       10/09/2021 Five Star Business Solutions & Innovation       -1721.02         EFT25677       10/09/2021 Glenfield Fresh IGA       -34.75         EFT25678       10/09/2021 Hersey's Safety Pty Ltd       -3548.91         EFT25679       10/09/2021 Refuel Australia       -5582.18         EFT25680       10/09/2021 Sun City Plumbing       -270.00         EFT25681       10/09/2021 TeletracNavman Australia       -769.45         EFT25682       10/09/2021 Australia Post       -910.46         EFT25684       15/09/2021 Geraldton Bobcat       -550.00         EFT25685       15/09/2021 JA Diesel Pty Ltd       -682.00
EFT25669       03/09/2021 Think Water Geraldton       -103.40         EFT25670       03/09/2021 WA Planning & Logistics Pty Ltd       -2860.00         EFT25671       03/09/2021 Westline Contracting       -165.00         EFT25672       08/09/2021 Ugle Fabrications       -3225.20         EFT25673       08/09/2021 Western Australian Treasury Corporation       -21480.55         EFT25674       06/09/2021 Westpac Geraldton       -92.60         EFT25675       10/09/2021 Catwest       -1474.00         EFT25676       10/09/2021 Five Star Business Solutions & Innovation       -1721.02         EFT25677       10/09/2021 Glenfield Fresh IGA       -34.75         EFT25678       10/09/2021 Hersey's Safety Pty Ltd       -3548.91         EFT25679       10/09/2021 Refuel Australia       -5582.18         EFT25680       10/09/2021 Sun City Plumbing       -270.00         EFT25681       10/09/2021 TeletracNavman Australia       -769.45         EFT25682       10/09/2021 Toll Transport Pty Ltd       -24.93         EFT25683       15/09/2021 Australia Post       -910.46         EFT25684       15/09/2021 JA Diesel Pty Ltd       -682.00
EFT25670       03/09/2021 WA Planning & Logistics Pty Ltd       -2860.00         EFT25671       03/09/2021 Westline Contracting       -165.00         EFT25672       08/09/2021 Ugle Fabrications       -3225.20         EFT25673       08/09/2021 Western Australian Treasury Corporation       -21480.55         EFT25674       06/09/2021 Westpac Geraldton       -92.60         EFT25675       10/09/2021 Catwest       -1474.00         EFT25676       10/09/2021 Five Star Business Solutions & Innovation       -1721.02         EFT25677       10/09/2021 Glenfield Fresh IGA       -34.75         EFT25678       10/09/2021 Hersey's Safety Pty Ltd       -3548.91         EFT25679       10/09/2021 Refuel Australia       -5582.18         EFT25680       10/09/2021 Sun City Plumbing       -270.00         EFT25681       10/09/2021 TeletracNavman Australia       -769.45         EFT25682       10/09/2021 Toll Transport Pty Ltd       -24.93         EFT25683       15/09/2021 Australia Post       -910.46         EFT25684       15/09/2021 Geraldton Bobcat       -550.00         EFT25685       15/09/2021 JA Diesel Pty Ltd       -682.00
EFT25671       03/09/2021 Westline Contracting       -165.00         EFT25672       08/09/2021 Ugle Fabrications       -3225.20         EFT25673       08/09/2021 Western Australian Treasury Corporation       -21480.55         EFT25674       06/09/2021 Westpac Geraldton       -92.60         EFT25675       10/09/2021 Catwest       -1474.00         EFT25676       10/09/2021 Five Star Business Solutions & Innovation       -1721.02         EFT25677       10/09/2021 Glenfield Fresh IGA       -34.75         EFT25678       10/09/2021 Hersey's Safety Pty Ltd       -3548.91         EFT25679       10/09/2021 Refuel Australia       -5582.18         EFT25680       10/09/2021 Sun City Plumbing       -270.00         EFT25681       10/09/2021 TeletracNavman Australia       -769.45         EFT25682       10/09/2021 Toll Transport Pty Ltd       -24.93         EFT25683       15/09/2021 Australia Post       -910.46         EFT25684       15/09/2021 Geraldton Bobcat       -550.00         EFT25685       15/09/2021 JA Diesel Pty Ltd       -682.00
EFT25672       08/09/2021 Ugle Fabrications       -3225.20         EFT25673       08/09/2021 Western Australian Treasury Corporation       -21480.55         EFT25674       06/09/2021 Westpac Geraldton       -92.60         EFT25675       10/09/2021 Catwest       -1474.00         EFT25676       10/09/2021 Five Star Business Solutions & Innovation       -1721.02         EFT25677       10/09/2021 Glenfield Fresh IGA       -34.75         EFT25678       10/09/2021 Hersey's Safety Pty Ltd       -3548.91         EFT25679       10/09/2021 Refuel Australia       -5582.18         EFT25680       10/09/2021 Sun City Plumbing       -270.00         EFT25681       10/09/2021 TeletracNavman Australia       -769.45         EFT25682       10/09/2021 Toll Transport Pty Ltd       -24.93         EFT25683       15/09/2021 Australia Post       -910.46         EFT25684       15/09/2021 Geraldton Bobcat       -550.00         EFT25685       15/09/2021 JA Diesel Pty Ltd       -682.00
EFT2567308/09/2021 Western Australian Treasury Corporation-21480.55EFT2567406/09/2021 Westpac Geraldton-92.60EFT2567510/09/2021 Catwest-1474.00EFT2567610/09/2021 Five Star Business Solutions & Innovation-1721.02EFT2567710/09/2021 Glenfield Fresh IGA-34.75EFT2567810/09/2021 Hersey's Safety Pty Ltd-3548.91EFT2567910/09/2021 Refuel Australia-5582.18EFT2568010/09/2021 Sun City Plumbing-270.00EFT2568110/09/2021 TeletracNavman Australia-769.45EFT2568210/09/2021 Toll Transport Pty Ltd-24.93EFT2568315/09/2021 Australia Post-910.46EFT2568415/09/2021 Geraldton Bobcat-550.00EFT2568515/09/2021 JA Diesel Pty Ltd-682.00
EFT2567406/09/2021Westpac Geraldton-92.60EFT2567510/09/2021Catwest-1474.00EFT2567610/09/2021Five Star Business Solutions & Innovation-1721.02EFT2567710/09/2021Glenfield Fresh IGA-34.75EFT2567810/09/2021Hersey's Safety Pty Ltd-3548.91EFT2567910/09/2021Refuel Australia-5582.18EFT2568010/09/2021Sun City Plumbing-270.00EFT2568110/09/2021TeletracNavman Australia-769.45EFT2568210/09/2021Toll Transport Pty Ltd-24.93EFT2568315/09/2021Australia Post-910.46EFT2568415/09/2021Geraldton Bobcat-550.00EFT2568515/09/2021JA Diesel Pty Ltd-682.00
EFT2567510/09/2021 Catwest-1474.00EFT2567610/09/2021 Five Star Business Solutions & Innovation-1721.02EFT2567710/09/2021 Glenfield Fresh IGA-34.75EFT2567810/09/2021 Hersey's Safety Pty Ltd-3548.91EFT2567910/09/2021 Refuel Australia-5582.18EFT2568010/09/2021 Sun City Plumbing-270.00EFT2568110/09/2021 TeletracNavman Australia-769.45EFT2568210/09/2021 Toll Transport Pty Ltd-24.93EFT2568315/09/2021 Australia Post-910.46EFT2568415/09/2021 Geraldton Bobcat-550.00EFT2568515/09/2021 JA Diesel Pty Ltd-682.00
EFT2567610/09/2021 Five Star Business Solutions & Innovation-1721.02EFT2567710/09/2021 Glenfield Fresh IGA-34.75EFT2567810/09/2021 Hersey's Safety Pty Ltd-3548.91EFT2567910/09/2021 Refuel Australia-5582.18EFT2568010/09/2021 Sun City Plumbing-270.00EFT2568110/09/2021 TeletracNavman Australia-769.45EFT2568210/09/2021 Toll Transport Pty Ltd-24.93EFT2568315/09/2021 Australia Post-910.46EFT2568415/09/2021 Geraldton Bobcat-550.00EFT2568515/09/2021 JA Diesel Pty Ltd-682.00
EFT2567710/09/2021 Glenfield Fresh IGA-34.75EFT2567810/09/2021 Hersey's Safety Pty Ltd-3548.91EFT2567910/09/2021 Refuel Australia-5582.18EFT2568010/09/2021 Sun City Plumbing-270.00EFT2568110/09/2021 TeletracNavman Australia-769.45EFT2568210/09/2021 Toll Transport Pty Ltd-24.93EFT2568315/09/2021 Australia Post-910.46EFT2568415/09/2021 Geraldton Bobcat-550.00EFT2568515/09/2021 JA Diesel Pty Ltd-682.00
EFT2567810/09/2021 Hersey's Safety Pty Ltd-3548.91EFT2567910/09/2021 Refuel Australia-5582.18EFT2568010/09/2021 Sun City Plumbing-270.00EFT2568110/09/2021 TeletracNavman Australia-769.45EFT2568210/09/2021 Toll Transport Pty Ltd-24.93EFT2568315/09/2021 Australia Post-910.46EFT2568415/09/2021 Geraldton Bobcat-550.00EFT2568515/09/2021 JA Diesel Pty Ltd-682.00
EFT25679       10/09/2021 Refuel Australia       -5582.18         EFT25680       10/09/2021 Sun City Plumbing       -270.00         EFT25681       10/09/2021 TeletracNavman Australia       -769.45         EFT25682       10/09/2021 Toll Transport Pty Ltd       -24.93         EFT25683       15/09/2021 Australia Post       -910.46         EFT25684       15/09/2021 Geraldton Bobcat       -550.00         EFT25685       15/09/2021 JA Diesel Pty Ltd       -682.00
EFT25680       10/09/2021 Sun City Plumbing       -270.00         EFT25681       10/09/2021 TeletracNavman Australia       -769.45         EFT25682       10/09/2021 Toll Transport Pty Ltd       -24.93         EFT25683       15/09/2021 Australia Post       -910.46         EFT25684       15/09/2021 Geraldton Bobcat       -550.00         EFT25685       15/09/2021 JA Diesel Pty Ltd       -682.00
EFT25681       10/09/2021 TeletracNavman Australia       -769.45         EFT25682       10/09/2021 Toll Transport Pty Ltd       -24.93         EFT25683       15/09/2021 Australia Post       -910.46         EFT25684       15/09/2021 Geraldton Bobcat       -550.00         EFT25685       15/09/2021 JA Diesel Pty Ltd       -682.00
EFT25682       10/09/2021 Toll Transport Pty Ltd       -24.93         EFT25683       15/09/2021 Australia Post       -910.46         EFT25684       15/09/2021 Geraldton Bobcat       -550.00         EFT25685       15/09/2021 JA Diesel Pty Ltd       -682.00
EFT25683       15/09/2021 Australia Post       -910.46         EFT25684       15/09/2021 Geraldton Bobcat       -550.00         EFT25685       15/09/2021 JA Diesel Pty Ltd       -682.00
EFT25684       15/09/2021 Geraldton Bobcat       -550.00         EFT25685       15/09/2021 JA Diesel Pty Ltd       -682.00
EFT25685 15/09/2021 JA Diesel Pty Ltd -682.00
•
EFT25686 15/09/2021 MOD Designs -1150.00
EFT25687 15/09/2021 Midwest Mowers and Can-Am -309.00
EFT25688 15/09/2021 Refuel Australia -30925.59
EFT25689 15/09/2021 Total Toilets -129.86
EFT25690 17/09/2021 Charlie Llama Music School -580.00
EFT25691 17/09/2021 Crop Circle Consulting Pty Ltd -530.00
EFT25692 17/09/2021 Australian Taxation Office -89839.00
EFT25693 17/09/2021 Synergy -999.08
EFT25694 17/09/2021 Anthony Steven Farrell -95.28
EFT25695 17/09/2021 Goodyear & Dunlop Tyres (Aust) Pty Ltd -87.50
EFT25696 17/09/2021 Bitutek Pty Ltd -4416.50
EFT25697 17/09/2021 Complete Office Supplies -472.62
EFT25698 17/09/2021 Dulux Australia -150.28
EFT25699 17/09/2021 Geraldton Brick -203.06
EFT25700 17/09/2021 Geraldton Sign Makers -620.79
EFT25701 17/09/2021 Glenfield Fresh IGA -9.60
EFT25702 17/09/2021 HL Geospatial -6024.33
EFT25703 17/09/2021 Hille Thompson and Delfos Surveyors and Planners -770.00

List of Accounts Paid - September 2021					
Chq/EFT	Date	Name	Amount		
	AL ACCOUNT				
EFT25704		Kicksolutions	-116.00		
EFT25705		Local Government Insurance Services WA	-2117.47		
EFT25706		McDonalds Wholesalers	-63.66		
EFT25707		Mel Forrester Nominees Pty Ltd	-16500.00		
EFT25708	17/09/2021		-1040.90		
EFT25709		Moore Australia (WA) Pty Ltd	-2310.00		
EFT25710		Norfolk Cleaning Service	-5383.13		
EFT25711		Option Refrigeration & Air Conditioning	-599.50		
EFT25712		Woolworths Group	-139.29		
EFT25713		MM Electrical Merchandising	-234.07		
EFT25714		Telstra Corporation Limited	-31.12		
EFT25715		Abrolhos Steel	-709.50		
EFT25716		Atom Supply	-572.92		
EFT25717		BOC Limited	-1224.72		
EFT25718		Batavia Metal Roofing	-3333.00		
EFT25719		Battery Mart	-1108.80		
EFT25720		Bridgestone Tyre Centre	-36.00		
EFT25721		Bruce Rock Engineering	-254.68		
EFT25722		Bunnings Group Limited	-2218.62		
EFT25723	24/09/2021		-385.00		
EFT25724		Cleanaway Co Pty Ltd (Commercial)	-7425.11		
EFT25725		Cleanaway Co Pty Ltd (Domestic)	-5246.98		
EFT25726		Corsign WA Pty Ltd	-902.00		
EFT25727		Design Catering	-228.80		
EFT25728	24/09/2021		-83460.64		
EFT25729		Geraldton Ag Services	-404.19		
EFT25730		Geraldton Lock And Key	-26.40		
EFT25731		Geraldton Mower & Repair Specialists	-163.80		
EFT25732		Glenfield Fresh IGA	-31.44		
EFT25733		Greenfield Technical Service	-9075.00		
EFT25734		Integrated ICT	-7996.82		
EFT25735		Joseph Radiators & Air Conditioning	-1672.00		
EFT25736		Kruize Asphalt & Contracting	-6138.00		
EFT25737	24/09/2021	_	-244.80		
EFT25738		Lenane Holdings Pty Ltd	-3179.00		
EFT25739		M & B Quality Building Products	-458.90		
EFT25740		Midwest Chemical & Paper	-926.37		
EFT25741	24/09/2021		-990.00 150.40		
EFT25742		Mitchell & Brown	-150.40		
EFT25743		NAPA - Covs Parts Pty Ltd	-712.80		
EFT25744		Nabawa Valley Tavern	-833.35		
EFT25745		Node1Internet	-387.95		
EFT25746		Nutrien Ag Solutions Ltd	-3979.47		
EFT25747		Our Community Pty Ltd	-350.00		
EFT25748		Paper Plus Office National	-29.95		
EFT25749		Pirtek Geraldton	-413.15		
EFT25750		Purcher International	-6962.12		
EFT25751		Reece Pty Ltd	-247.89		
EFT25752		Rip-it Security Shredding And Paper Recyclers	-73.00		
EFT25753		Sun City Plumbing	-352.00		
EFT25754	24/09/2021	The West Australian	-174.24		

List of Accounts Paid - September 2021					
Chq/EFT	Date	Name	Amount		
MUNICIPAL	L ACCOUNT				
EFT25755	24/09/2021	Thurkle's Earthmoving & Maintenance Pty Ltd	-7480.00		
EFT25756	24/09/2021	Toll Transport Pty Ltd	-116.40		
EFT25757	24/09/2021	Truckline	-64.11		
EFT25758	24/09/2021	Western Australian Local Government Association (WALGA)	-125.00		
EFT25759	24/09/2021	Westrac Pty Ltd	-902.88		
EFT25760	28/09/2021	Department Of Fire And Emergency Services	-23812.80		
EFT25761	30/09/2021	Synergy	-3937.97		
EFT25762	30/09/2021	Telstra Corporation Limited	-1901.57		
EFT25763	30/09/2021	Water Corporation	-10.92		
EFT25764	30/09/2021	Batavia Metal Roofing	-1089.00		
EFT25765	30/09/2021	Cadgroup Australia Pty Ltd	-1925.00		
EFT25766	30/09/2021	Complete Office Supplies	-275.86		
EFT25767	30/09/2021	Glenfield Fresh IGA	-132.03		
EFT25768	30/09/2021	Kruize Asphalt & Contracting	-10224.50		
EFT25769	30/09/2021	Landgate	-2405.00		
EFT25770	30/09/2021	Midwest Mowers and Can-Am	-309.00		
EFT25771	30/09/2021	Norfolk Cleaning Service	-1225.13		
EFT25772	30/09/2021	RGI Signworks	-308.00		
EFT25773	30/09/2021	Toll Transport Pty Ltd	-41.93		
EFT25774	30/09/2021	Total Toilets	-129.86		
EFT25775	30/09/2021	Western Resource Recovery Pty Ltd	-3417.00		
DD17314.1	15/09/2021	Hostplus Superannuation	-102.74		
DD17332.1	14/09/2021	Aware Super Pty Ltd	-7759.82		
DD17332.2	14/09/2021	MLC Masterkey	-324.18		
DD17332.3	14/09/2021	Australian Super	-417.49		
DD17332.4	14/09/2021	Wealth Personal Superannuation and Pension Fund	-633.39		
DD17332.5	14/09/2021	Cameron Fishing Superannuation Fund	-96.86		
DD17332.6	14/09/2021	Rest Superannuation	-257.00		
DD17332.7	14/09/2021	Prime Super	-241.49		
DD17332.8	14/09/2021	ANZ Smart Choice Super	-259.90		
DD17345.1	28/09/2021	Aware Super Pty Ltd	-7869.18		
DD17345.2	28/09/2021	MLC Masterkey	-280.34		
DD17345.3	28/09/2021	Australian Super	-438.46		
DD17345.4	28/09/2021	Wealth Personal Superannuation and Pension Fund	-641.39		
DD17345.5	28/09/2021	Cameron Fishing Superannuation Fund	-103.32		
DD17345.6	28/09/2021	Rest Superannuation	-257.00		
DD17345.7		Prime Super	-241.49		
DD17345.8	28/09/2021	ANZ Smart Choice Super	-259.90		

# S000725 / M000249 / 264 / CN1 VP4P1

# **Corporate Card Statement**

053

SHIRE OF CHAPMAN VALLEY THE SHIRE CLERK **ADMINISTRATION** C/- POST OFFICE NABAWA W A WA 6532

**Facility Number** 00018023 20000001

Payment Due Date

30 September 2021

Closing Balance

\$0.00

This amount will be swept from a nominated account.

For enquiries please call 1300 650 107 (8am - 8pm, Monday to Friday). Lost or stolen cards service available 24 hours a day, 7 days a week.

Any statement entries for purchases or cash advances made in a foreign currency include the following: (1) the foreign currency transaction amount converted into Australian dollars by the applicable credit card scheme and (2) the Westpac Foreign Transaction Fee (FX Fee), being the applicable Westpac Processing Fee and the applicable Westpac On-Charged Scheme Fee.

**Number of Cards** Cash Advance Annual % Rate **Company Name** Shire Of Chapman Valley 2 15.65% **Facility Number Facility Credit Limit Contact Name** 00018023 20000001 The Shire Clerk 10,000 **Closing Balance** Available Credit Statement From Statement To Payment Due Date **Opening Balance** 0.00 10,000.00 23 Aug 2021 20 Sep 2021 30 Sep 2021 92.60

Payment will be automatically debited on the agreed payment date as recorded in your facility application.

### **Summary of Changes in Your Account Since Last Statement**

From Your Opening Balance of	We Deducted Payments and		And \	We Added		To Arrive at Your Closing Balance of	Total Past Due / Overlimit balances
	Other Credits	New purchases	Cash advances	Fees, interest & Government Charges	Miscellaneous Transactions	Grand Grand	
92.60	92.60 -	0.00	0.00	0.00	0.00	0.00	0.00

Remember, if you have a card, always keep your passcode (PIN) secret - don't tell anyone or let them see it. Never write your passcode on your card or on anything that could be lost or stolen. If you do need to record a reminder, you must make every effort to disguise it. You may be liable for losses if you don't protect your passcode. To learn more about how you can protect your card against unauthorised transactions, or for information about disputed transactions, call us at 1300 650 107 during business hours.

### Complaints

If you have a complaint, contact our dedicated Customer Solutions team on 132 032 or write to us at Westpac Customer Solutions, Reply Paid 5265, Sydney NSW 2001. If an issue has not been resolved to your satisfaction, you can lodge a complaint with the Australian Financial Complaints Authority (AFCA). AFCA provides fair and independent financial services complaint resolution that is free to consumers.

Online: www.afca.org.au Email: info@afca.org.au Phone 1800 931 678

Mail: Australian Financial Complaints Authority GPO Box 3 Melbourne VIC 3001

Page 1 of 1

# **Corporate Card Statement**



SHIRE OF CHAPMAN VALLEY THE SHIRE CLERK ADMINISTRATION C/- POST OFFICE NABAWA W A WA 6532

# **CARDHOLDER TRANSACTION DETAILS**

Cardholder Name	Card Number	Credit Limit	Available Credit
Maurice Battilana	5163 2531 0083 1327	6,000	6,000.00

For enquiries please call 1300 650 107 (8am - 8pm, Monday to Friday). Lost or stolen cards service available 24 hours a day, 7 days a week.

Corporate Card Transactions					
Date of Transaction	Description	Debits/Credits	Cardholder Comments		
03 SEP	Payments AUTOMATIC PAYMENT	74.35-			
	Sub Total:	74.35-			

# **Summary of Changes in Your Account Since Last Statement**

© Westpac Banking Corporation ABN 33 007 457 141 AFSL and Australian credit licence 233714.

From Your Opening Balance of	We Deducted Payments and		And We Added			To Arrive at Your Closing Balance of	Total Past Due / Overlimit balances
	Other Credits	New purchases	Cash advances	Fees, Interest & Government Charges	Miscellaneous Transactions	Octomy Balance of	
74.35	74.35 -	0.00	0.00	0.00	0.00	0.00	0.00

I have checked the above details and verify that they are correct.							
Cardholder Signature	Date 30/9 21						
Transactions examined and approved.	2 10/2-2.						
Manager/Supervisor Signature	Date 30 9 2021						

Remember, if you have a card, always keep your passcode (PIN) secret - don't tell anyone or let them see it. Never write your passcode on your card or on anything that could be lost or stolen. If you do need to record a reminder, you must make every effort to disguise it. You may be liable for losses if you don't protect your passcode. To learn more about how you can protect your card against unauthorised transactions, or for information about disputed transactions, call us at 1300 650 107 during business hours.

3000726 / M000249 / 264

September 2021

# **Corporate Card Statement**



SHIRE OF CHAPMAN VALLEY THE SHIRE CLERK ADMINISTRATION C/- POST OFFICE NABAWA W A WA 6532

# **CARDHOLDER TRANSACTION DETAILS**

Cardholder Name	Card Number	Credit Limit	Available Credit
Simon Lancaster	5163 2531 0083 4453	4,000	4,000.00

For enquiries please call 1300 650 107 (8am - 8pm, Monday to Friday). Lost or stolen cards service available 24 hours a day, 7 days a week.

Corporate Card Transactions					
Date of Transaction	Description	Debits/Credits	Cardholder Comments		
03 SEP	Payments AUTOMATIC PAYMENT	18.25-			
	Sub Total:	18.25-			

# **Summary of Changes in Your Account Since Last Statement**

From Your Opening Balance of	ing We Deducted And We Added Payments and			To Arrive at Your Closing Balance of	Total Past Due / Overlimit balances		
	Other Credits	New purchases	Cash advances	Fees, Interest & Government Charges	Miscellaneous Transactions	,	
18.25	18.25 -	0.00	0.00	0.00	0.00	0.00	0.00

I have checked the above details and verify that they are correct.	
Cardholder Signature	Date 3 9 2
Transactions examined and approved.	
Manager/Supervisor Signature	Date 30/9/2021
Wallagel/Oupervisor orginature	Date Soffice

Remember, if you have a card, always keep your passcode (PIN) secret - don't tell anyone or let them see it. Never write your passcode on your card or on anything that could be lost or stolen. If you do need to record a reminder, you must make every effort to disguise it. You may be liable for losses if you don't protect your passcode. To learn more about how you can protect your card against unauthorised transactions, or for information about disputed transactions, call us at 1300 650 107 during business hours.

000727 / M000249 / 264 / CN

CSF VF

September 2021

# BANK RECONCILIATION - Muni Accounts As at 30th of September 2021

### SYNERGY

Balance as per Cash at Bank Account GL 160000	656,042.71
Balance as per Cash at Bank Account GL 170000	3,925,462.66
Balance as per Interfund Transfer A/c GL 161100	-
Plus Income on Bank Stmt not in ledgers	-
Less Expenditure on Bank Stmt not in ledgers	-

\$4,581,505.37

**BANK** 

Muni Bank Account (Account No 000040) 655,537.71

Investment Account (Account No 305784) 3,925,462.66
4,581,000.37

Less Outstanding Payments Plus Outstanding Deposits 505.00
Plus Tfer from Trust to Muni or [Tfer to Trust from Muni] -

\$4,581,505.37

Difference Check

0.00

Completed by:

Beau Raymond - Senior Finance Officer

5/10/21

Reviewed by:

Dianne Raymond - Mgr Finance & Corporate Services

Date 5 10 224



# Superannuation for Elected Members

**Draft Policy Proposal** 

September 2021



# **About WALGA**

The WA Local Government Association (WALGA) is working for Local Government in Western Australia. As the peak industry body, WALGA advocates on behalf of 139 Western Australian Local Governments. As the united voice of Local Government in Western Australia, WALGA is an independent, membership-based organization representing and supporting the work and interests of Local Governments in Western Australia. WALGA provides an essential voice for 1,222 Elected Members, approximately 22,000 Local Government employees (16,500 Full Time Equivalent's) as well as over 2.67 million constituents of Local Governments in Western Australia.

# **Contacts**

Tim Lane
Manager Strategy and Association
Governance
tlane@walga.asn.au

Tony Brown
Executive Manager Governance and
Organisational Services
tbrown@walga.asn.au



# **Contents**

About WALGA	
Contacts	
Entitlement to Superannuation	4
Current Arrangements	4
Other Jurisdictions	5
Proposed Approach	5
Costs	6
Recommendation	7
Process for Consultation	7



# **Entitlement to Superannuation**

Elected Members, like all workers, should be entitled to payment of superannuation. Payment of superannuation to Elected Members would address a historical anomaly that has seen Elected Members denied a benefit enjoyed by the broader workforce.

Given community expectations and the time commitment of serving on or leading a Council, many Elected Members are sacrificing opportunities for paid work to serve their community on Council.

As has been well documented through recent Inquiries into Local Government, "the role of a Councillor is challenging. Councillors are responsible for overseeing a complex business – that provides a broad range of functions, manages significant public assets, and employs in some cases hundreds of staff – all in a political and publicly accountable environment."

It is crucial to the functioning of Local Government that Elected Members are appropriately remunerated for their time and contribution.

Payment of superannuation to Elected Members aligns with the objective of the superannuation system, which is "to provide income in retirement to substitute or supplement the Age Pension."<sup>2</sup>

In addition, it is hoped that payment of superannuation would lead to greater interest and more nominations to serve on Council from women and younger people, leading to greater representation on Councils by people from traditionally underrepresented demographics.

# **Current Arrangements**

Under current arrangements, Elected Members can voluntarily decide to have all or a portion of their allowances paid into a superannuation fund.

In addition, under the *Superannuation Guarantee (Administration) Act 1992* (Cth), Local Governments can unanimously resolve to be considered an 'eligible local governing body' through the *Taxation Administration Act 1953* (Cth).

As a consequence of such a resolution, Elected Members would then be treated similarly to employees and the Local Government would be required to make superannuation

www.walga.asn.au 4

\_

<sup>&</sup>lt;sup>1</sup> WALGA (2019) *Final Submission: Select Committee into Local Government.* Page 35. <a href="https://www.parliament.wa.gov.au/Parliament/commit.nsf/lulnquiryPublicSubmissions/DCCAD309ECAE29E04825848100171E77/\$file/lo.lgi.150.190910.sub.walga.pdf">https://www.parliament.wa.gov.au/Parliament/commit.nsf/lulnquiryPublicSubmissions/DCCAD309ECAE29E04825848100171E77/\$file/lo.lgi.150.190910.sub.walga.pdf</a>

<sup>&</sup>lt;sup>2</sup> Australian Government: The Treasury (2021) *Superannuation Reforms*. https://treasury.gov.au/superannuation-reforms



contributions in addition to payment of allowances. However, a resolution of this nature also has significant implications: pay as you go (PAYG) tax would be required to be withheld for remission to the Australian Taxation Office (ATO), and Fringe Benefit Tax (FBT) would be applicable to all benefits provided to Elected Members. For these reasons, Local Governments in Australia typically do not pursue this course of action.

# **Other Jurisdictions**

Approaches in other jurisdictions are mixed, however the issue of superannuation entitlements for Elected Members has increasingly been the subject to public debate in other states of Australia.

In New South Wales, following a state-led discussion paper and consultation process, amendments to the Local Government Act have been put forward that would enable Councils to resolve to pay superannuation contributions from July 2022.

This mirrors the approach in Queensland where, under the state's Local Government Act, Councils may resolve to pay superannuation contributions to Elected Members.

Elected Members in Victoria are paid a cash loading equivalent to the superannuation guarantee, but this is not required to be paid into a superannuation fund.

No superannuation is paid in Tasmania, South Australia or the Northern Territory.

# **Proposed Approach**

The recommended advocacy approach is to propose that the *Local Government Act 1995* be amended to facilitate the payment of superannuation to Elected Members in addition to fees and allowances.

This approach avoids the problems associated with the current arrangements around the need to withhold income tax and pay fringe benefits tax.

A fundamental question relates to whether the proposed amendment to the Local Government Act should *require* Local Governments to pay superannuation, or whether the decision to pay superannuation should be a decision of Council.

Under the principle of general competence, Local Governments should be empowered to manage their own affairs and the case could be made that this ought to extend to the payment of superannuation to Elected Members. However, as the superannuation system is underpinned by its universality, and there is potential for payment of superannuation to



become a political debate around the Council table, a strong case can be made for the payment of superannuation to Elected Members to be a legislative requirement.

On balance, it is posited that, to achieve the objectives of the superannuation system and to avoid politicisation of the decision at a local level, payment of superannuation should be a universal entitlement for Elected Members and therefore a requirement of Local Governments contained in the Local Government Act.

Feedback is sought from Members on this specific issue:

Should Local Governments be <u>enabled</u> or <u>required</u> to pay superannuation to Elected Members?

Why is that approach preferred?

As is the case in other jurisdictions, the Salaries and Allowances Tribunal should not consider the payment of superannuation as part of their deliberative process. Specifically, payment of superannuation, equivalent to the superannuation guarantee, should be over and above the fees and allowances determined by the Salaries and Allowances Tribunal.

# Costs

There will be a cost associated with the payment of superannuation to Elected Members. These costs will be particularly noticeable in the first year when superannuation becomes payable.

The table below identifies the maximum possible cost of paying superannuation based on the current Salaries and Allowances Tribunal (SAT) determination<sup>3</sup>, and the current superannuation guarantee of ten percent.

The second column in the table identifies the maximum number of Elected Members currently elected to at least one Local Government in each SAT band in Western Australia. The third column then assumes that the maximum allowances are paid to all Councillors, the Mayor or President and the Deputy Mayor or Deputy President. From this, the maximum superannuation liability, based on the current SAT determination and the current superannuation guarantee of ten percent, per SAT band is calculated.

<sup>&</sup>lt;sup>3</sup> Salaries and Allowances Tribunal (2021) *Determination of the Salaries and Allowances Tribunal on Local Government Chief Executive Officers and Elected Members, 8 April 2021*. https://www.wa.gov.au/sites/default/files/2021-

 $<sup>\</sup>underline{04/Local\%20Government\%20Chief\%20Executive\%20Officers\%20and\%20Elected\%20Members\%20Determina}\\ \underline{tion\%20No\%201\%20of\%202021.pdf}$ 



It is acknowledged that the actual liability for each Local Government is likely to be less than the maximum due to fewer Elected Members than the maximum listed in the second column, and / or paying less than the maximum allowances to Elected Members. In this way, the table below represents the **maximum** potential cost to Local Governments in each band.

Band	Maximum number of Elected Members (currently)	Maximum fees and allowances	Maximum Superannuation liability
1	15	\$603,199	\$60,320
2	13	\$389,101	\$38,910
3	11	\$235,208	\$23,521
4	11	\$139,653	\$13,965

While the costs are acknowledged, it is argued that on balance the benefits of paying superannuation to Elected Members as outlined in this paper outweigh the costs.

# Recommendation

### **WALGA** recommends to the Minister for Local Government:

That the *Local Government Act 1995* be amended to require Local Governments to pay Elected Members, into a nominated superannuation account, an amount equivalent to the superannuation guarantee determined with reference to fees and allowances paid to each Elected Member.

# **Process for Consultation**

This paper has been prepared as a *Draft Policy Position Paper*. Feedback is sought from members in regards to the recommendation put forward by this paper.

Comments or submissions should be made to Tim Lane, Manager Strategy and Association Governance, at tlane@walga.asn.au by Friday, 22 October.

State Council's Governance Policy Team will meet in late October to consider member comments and submissions and provide guidance to inform a State Council agenda item, which will be considered at November Zone meetings and the 1 December meeting of State Council.

Following a State Council decision, advocacy will be undertaken with the Minister for Local Government.



# MEETING OF THE CHAPMAN VALLEY BUSHFIRE BRIGADES GROUP MANAGEMENT ADVISORY COMMITTEE TO BE HELD IN THE COUNCIL CHAMBERS, NABAWA 29 SEPTEMBER 2021 COMMENCING AT 4:06PM

# **UNCONFIRMED MINUTES**

# 1.0 ATTENDANCE & APOLOGIES

# **ATTENDANCE**

, <del>_</del>	
Andrew Vlahov	President/Presiding Member
Darryl Burton	FCO Durawah/Valentine Brigade
Shaun Earl	FCO Yuna Brigade
Craig Mincherton	FCO Naraling Brigade
Cr Darrel Forth	Council Representative
Cr Trevor Royce	Council Representative
Cr Bev Davidson	Council Representative
Ben Clune	DFES
Maurice Battilana	Chief Executive Officer
Earl O'Donnell	Ranger/Fire Prevention Officer

# **OBSERVERS**

_	~ - · · · · · · · ·		
	Nil		

# **APOLOGIES**

Cr Anthony Farrell	President/Presiding Member
Cr Kirra Warr	Deputy President
Calvin Royce	FCO Howatharra Brigade
Jason Stokes	FCO Yetna Brigade

# 2.0 OPENING ADDRESS

A Vlahov (CBFCO) presided over the meeting and welcomed Members and Observers and declared the meeting open at 4:06pm.

# 3.0 DECLARATION OF INTEREST

Nil

### 4.0 GENERAL BUSINESS

# 4.1 New Work Health & Safety legislation & Industrial Manslaughter Issue

The meeting discussed the possible ramifications of the new WHS legislation on Volunteer Bushfire Brigade Members with the following issues raised:

- Training is it "Once Trained Always Trained" or is there a need for refresher training courses to be conducted periodically.
- ~ Are FCOs, Volunteers & Elected Members captured as liable entities as an "Other" under Section 29 of the WHS Act.
- What is considered a critical number of Brigade Members for a Brigade to be viable (e.g. some Brigades in the Shire have only 3 or 8 members actually registered).
- Is it possible to merge Brigades in the Shire to minimise the expected administrative red tape expected to be imposed on the Brigades & LGA (e.g. could there simply be one Brigade across the whole Shire).
- Will the State provide resources to LGAs to put CESMs in place to those LGAs who currently do not have these positions to assist the LGAs & Brigades to comply?
- How is an LGA expected to monitor the standard of private landowner vehicles attending a fire? If an accident happens and the FCO and/or LGA is not aware of an untrained person or substandard vehicle being involved in the incident, is the FCO or LGA still responsible under the legislation.
- Can the legislation be amended to include the ability for the LGA to insure the PCBU, Officer, Elected Members, Volunteers if they are achieving a minimum operational standard for volunteers, staff, contractors. It is our understanding the current legislation does not permit insurance to be taken out for this purpose.
- Will the State Government consider additional resources to be paid to LGAs via the ESL to assist with bringing volunteer training, PPE, operational standards, etc. up to a satisfactory level or is this simply another example of legislation being imposed upon LGAs without any consideration of ramifications and additional resource & cost requirements placed on the Ratepayer?
- Has the State Government considered legislating the head of power for Bushfire Control from the LGA to DFES if an LGA cannot meet a minimum standard or the LGA requests this transfer? This will remove the current patchwork situation across the State of LGAs being poor, average, or compliant?
- ~ The chain of responsibility & liability when a fire moves from landowner to LGA Brigades to DFES remains ambiguous and needs clarity asap.
- The Yuna Brigade has worked with the Shire and DFES to undertake a basic firefighting training course. The training will commence at 8:00am Wednesday 6<sup>th</sup> October 2021 at the Yuna Community Centre with approximately 100 Brigade Members confirming their attendance. It is expected this number will only increase. The Brigades felt this would be an excellent opportunity for members of parliament to attend the training day and possibly answer some of the questions volunteers have and/or take away the concerns of these volunteers.

### 14.0 CLOSURE

The CBFCO thanked everyone for their attendance and declared the meeting closed at 5:20pm

# ATTACHMENT 10.3.2(b) - DRAFT BUSHIRE BRIGADE MEMBERSHIP PROCEDURES

# EMP-001 Bushire Brigade Membership

MANAGEMENT PROCEDURE No.	EMP-001
MANAGEMENT PROCEDURE	BUSHIRE BRIGADE MEMBERSHIP
RESPONSIBLE OFFICER	CHIEF EXECUTIVE OFFICER
PREVIOUS POLICY/PROCEDURE No.	NA
RELEVANT DELEGATIONS	WORK HEALTH SAFETY ACT 2020

# **OBJECTIVES:**

To stipulate the procedure to be followed for the recruitment and appointment of Bushfire Brigade Members in the Shire.

# MANAGEMENT PROCEDURE STATEMENT/S:

# 1. Types of membership of bush fire brigade

The membership of a bush fire brigade consists of the following:

- a) firefighting members;
- b) auxiliary/support members;

# 2. Firefighting Members

Firefighting members are those persons being at least 18 years of age who undertake all normal brigade activities.

# 3. Auxiliary/Support Members

Auxiliary/Support members are those persons who are willing to supply free vehicular transport for firefighting members or firefighting equipment, or who are prepared to render other assistance required by the bush fire brigade, yet will not able to participate in firefighting activities.

# 4. New Membership Application & Decision Process

- a) A new member is to complete the volunteer nomination form and accept the conditions for membership.
- b) The Brigade Fire Control Officer (FCO) should decide whether to recommend the application to the Chief Bush Fire Control Officer (CBFCO).
- c) The CBFCO must consider the application and make a recommendation to the Shire Chief Executive Officer (CEO) to accept or reject the application.
- d) The Shire CEO will make a determination on the acceptance or rejection of an application.
- e) The Shire CEO then must advise the applicant in writing of a final decision.
- f) The applicant has the right to appeal the decision of the Shire CEO. The appeal should be in writing addressed to the Shire CEO.
- g) The Shire CEO is to make a determination on the applicant appeal in consultation with the Brigade FCO and CBFCO.

# 5. Induction

All new members shall be—

- a) introduced to brigade members and shown all brigade facilities during induction by the Brigade FCO;
- b) instructed about any safety requirements by the Brigade FCO;
- c) made aware of brigade duties and responsibilities by the Brigade FCO;

- d) provided with a mentor/s until such time as they are familiar with Normal Brigade Activities by the Brigade FCO;
- e) made fully aware of the required initial and refresher training requirement of a Brigade Member or Shire Training Officer;
- f) made aware of local government guidelines, arrangements, policies and procedures by the Shire CEO.

(Note: The brigade member is to formally endorse they have completed all the above requirements in writing and provided this to the Shire CEO)

# 6. <u>Dual Membership</u>

A member may be a member of another local government brigade.

# 7. Conditions of Membership

- a) The conditions of membership shall refer to
  - i. Firefighters; and
  - ii. Auxiliary/Support Members.
- b) A new firefighting member is required to complete the necessary Fire Fighter Training Courses as required by the local government prior to commencing active firefighter duties.
- c) Competency in these Training Courses shall be the minimum acceptable standard required for a firefighting member to perform active supervised and unsupervised firefighting duties. Currently this includes Induction and training Courses as determined by the Shire CEO
  - All members must comply with the legislative requirements of the—
    - Bush Fires Act 1954 (WA);
    - FES Act 1998 (WA); and
    - Equal Opportunity Act 1984 (WA).
  - ii. All members must act within the-
    - Local Government guidelines, arrangements, policies and procedures;
    - Brigade's local policies (if applicable) yet the Local Government guidelines and policies will always take precedence over Brigade local policies;
    - Competency and commitment requirements for an active volunteer firefighter brigade member or ancillary/support member roles as required by the Shire CEO; and
    - State Hazard Plan Relevant to Bushfires control, prevention and management
  - iii. Firefighting members must maintain currency of the appropriate licences to be able to operate brigade vehicles. Any traffic offence resulting in a suspension or loss of licence relevant to all members must be reported to the Brigade FCO, CBFCO and Shire CEO and the member must comply with the terms of their suspension.

# 8. Review of Membership Register Status

No later than 31 May in each year the Shire appointed Training Officer is to obtain from DFES the name, contact details and type of membership of each brigade member. This list is to be provided to the Shire CEO along with a matrix of all members training status (initial completion dates and refresher due dates).

# 9. Membership Requirements/Commitments

- a) Members are required to maintain currency in brigade activities and training to be deemed as an Active Firefighting Member and or be granted special considerations due to extenuating circumstances as determined by the Shire.
- b) If extenuating circumstances apply where a member is unable to meet brigade requirements /commitments, it shall be the responsibility of the member to notify the Brigade FCO of the circumstance, and the Brigade FCO will give considerations to the member and make a recommendation to the Shire CEO on the continuation of the membership (or not). The Shire CEO is then to determine the membership status of the member concerned.
- c) The Shire appointed Training Officer should endeavour to establish flexible arrangements for the member to meet training the requirements wherever possible, yet it remains the responsibility of the brigade member to ensure they comply with the training requirement as set by the Shire.

#### 10. Failure to Comply with Requirements/Commitments

- a) Should a member of a brigade fail to comply with these Procedures, correspondence will be forwarded to the member requesting contact be made with the Shire CEO to indicate the intentions of the member's status.
- b) The Brigade Member may
  - i. respond to the correspondence providing a reasonable explanation and request for alternative arrangements to be made for training or meeting obligations;
  - ii. request in writing for Leave of Absence from these Procedures due to personal circumstances; or
  - iii. terminate their membership.
- a) If a member fails to respond to the correspondence within fourteen (14) days a subsequent letter will be forwarded putting the member on final notice. Should a member fail to acknowledge the final notice within fourteen (14) days, the membership shall be terminated, to take effect from the date of the final notice.

#### 11. Change of Members Details

The local government and DFES are to be notified of any change of personal details of a member. The Brigade FCO will advise the Shire CEO within fourteen (14) days of all membership detail change(s).

#### 12. Leave of Absence

- a) A member may at any time request a Leave of Absence from all Procedural requirements/commitments for a period not to exceed twelve (12) consecutive months.
- b) The application should be made in writing and addressed to the Shire CEO.
- c) On completion of the Leave of Absence period the member must undertake any refresher training required before resuming active firefighting duties. If the request for Leave of Absence is for a medical condition the member must provide confirmation of fitness to the satisfaction of the CBFCO & Shire CEO to be able to resume active firefighting duties.

#### 13. Grievance Process/Disciplinary Action

- a) The Shire is committed to providing an environment in which all persons can expect to be treated equally and with respect.
- b) All members are to have an understanding of the Shire's Grievance Policy and any other applicable Shire policies, procedures, arrangements, guidelines, etc.
- A grievance is any serious allegation, dispute or claim, arising during any training or activity in relation to an act committed by a member. Examples which may be considered a grievance include, yet not necessarily limited to—

- i. constitute a breach of these Procedures:
- ii. bring the brigade and/or the Shire into disrepute:
- iii. contravene any reasonable direction given by the Shire CEO, Brigade FCO, CBFCO or their delegate;
- iv. disregard Shire regulations, policies, procedures, arrangements, guidelines, etc. as applicable;
- v. jeopardise the safety of the member or others; or
- vi. result in the member being convicted of, an offence for which an offender may be imprisoned.
- d) Where a grievance arises, an investigation must be conducted by the Shire CEO (in conjunction with the CBFCO if considered necessary by the Shire CEO) in accordance with the Shire's Grievance Policy & Procedures.
- e) During the investigation it may be determined the member should be suspended from all or part of brigade activities, subject to the Shire CEO's approval. If a member is to be suspended during the investigation the Shire CEO should notify the member in writing of the terms of the suspension, including the reason for the suspension and the time period. The time period for suspension during an investigation, should not exceed three (3) consecutive months. When an investigation is complete a report will be provided by the investigating officer to the CBFCO outlining the process of the investigation, the conclusions drawn and any recommended action.
- f) Disciplinary action in relation to the member may include
  - i. suspension of membership;
  - ii. termination of membership; or
  - iii. any other reasonable disciplinary action as determined by the Shire CEO in consultation with the CBFCO.
- g) If a disciplinary suspension is imposed, the Shire CEO must notify the member in writing of the suspension, including the suspension period and reason for suspension. Suspension may be from complete or specific brigade duties and activities.
- h) The period of disciplinary suspension shall be determined by the Shire CEO in consultation with the CBFCO.
- i) On completion of the suspension period the member may be required to undertake refresher training before resuming active firefighting duties which will be supervised and or acknowledged by the Shire CEO and/or Training Officer.
- j) If a membership is to be terminated, the Shire CEO will notify the member in writing, and provide a reason for termination. The Shire CEO is also advise the CBFCO, relevant Brigade FCO and Shire of the decision to terminate a membership
- k) Where a membership is terminated, all property owned by the local government should be returned to the local government within fourteen (14) days of giving notice. Failure to meet these conditions may require the local government to seek reimbursement of costs against the member.

#### 15) Rights of a Volunteer Member

- a) A member shall not be suspended or dismissed from any brigade duty without an opportunity to defend the allegation.
- b) Any member may lodge a written objection to the Shire CEO should they consider they have been unfairly dealt with by the Committee.
- c) The Shire CEO & CBFCO shall consider the objection. This may include either
  - i. dismissing the objection;
  - ii. variation to the decision; or
  - iii. revoking the original decision; and
    - ~ imposing an independent decision; or
    - ~ referring the matter back to the Shire Council to reconsider the decision.

#### 16) Member Resignation

- a) A member can decide to resign from brigade activities and terminate their membership by notification to the Shire CEO.
- b) Where a member resigns, all property owned by the local government should be returned to the local government within fourteen (14) days of giving notice. Failure to meet these conditions may require the local government to seek reimbursement of costs against the member.

#### ADDITIONAL EXPLANATORY NOTES:

Adopted - Council Resolution:	
Reviewed/Amended – Council	



# KEEPING BUSHFIRE VOLUNTEERS SAFE AND WELL

17 FEBRUARY 2021





#### A local government's safety obligations

Local government organisations must, as far as 'reasonably practicable' ensure volunteers are not harmed as a result of work carried on their behalf. Most would agree that the role bushfire volunteers carry out on behalf of local government, is valuable and high risk.

Whilst legislation does not specify the steps local government must take to prevent harm to volunteers - it's important to consider the severity of any potential injury and harm to health, the likelihood of this harm occurring, and the availability of both financial and physical control measures. The legislation is broad and states that hazards and risks must be identified, assessed, and controlled in a 'reasonably practical' manner.

The level of risk associated with the volunteer activity will influence the actions required by a local government. For those local governments that have a team of bushfire volunteers there will need to be extensive action to ensure bushfire volunteers are not harmed, and return home safe and well to their families.

Doing what is 'reasonable and practical' will depend on the circumstances of each case. It is expected that local governments undertake the following activities, to demonstrate their commitment to ensuring the safety of bushfire volunteers.

Local government responsibility	Practical steps to achieve
<ul> <li>Ensure all potential hazards have been identified and controls in place.</li> <li>Communicate this to volunteers.</li> </ul>	<ul> <li>Identify hazards associated with the environment, work tasks, and activities. Assess the risk and controls in accordance with hazard management processes and procedures. Actively communicate to all volunteers.</li> </ul>
<ul> <li>Dual control of a workplace. e.g.:         Bushfire event, work in collaboration         with other parties (BFB, DFES) to         ensure the safety of volunteers.     </li> </ul>	<ul> <li>Maintain regular consultation, agreed handover procedures, and clear roles and responsibilities, between all parties.</li> </ul>
<ul> <li>Take action to ensure that volunteers         understand their duties and         responsibilities.</li> <li>Ensure policies and procedures are in</li> </ul>	<ul> <li>Provide volunteers with training on their roles and responsibilities, as well task specific training.</li> <li>Manage your volunteer recruitment process,</li> </ul>
place for the clear governance of recruitment, screening and supervision of volunteers.  • Allocate sufficient resources (physical	<ul> <li>with clear framework, including supervision of volunteers.</li> <li>Make sure responsibilities form part of</li> </ul>
and financial) to effectively manage and develop the volunteer program.	individual roles and financial resources are in place (sufficient budget for adequate training, supply of PPE etc.)
<ul> <li>Provide volunteers with personal protective clothing and equipment (PPC &amp; PPE) and safety equipment, where required.</li> </ul>	<ul> <li>Ensure PPC &amp; PPE is budgeted for and available to volunteers. Make sure volunteers know when and how to use PPE and equipment.</li> </ul>
<ul> <li>Communicate and consult with volunteers on occupational safety and health issues. Induct, train, and instruct volunteers in their tasks.</li> </ul>	<ul> <li>Provide volunteers with an induction, safety information, safety manuals, and appropriate training.</li> </ul>

For more information or assistance, contact LGIS Safety Program Manager Emma Horsefield at <a href="mailto:emma.horsefield@lgiswa.com.au">emma.horsefield@lgiswa.com.au</a> or contact your regional risk coordinator.

#### EMP-002 Bushfire Brigade Member Training

MANAGEMENT PROCEDURE No.	EMP-002
MANAGEMENT PROCEDURE	VOLUNTEER BUSHFIRE BRIGADE MEMBER
	TRAINING
RESPONSIBLE OFFICER	CHIEF EXECUTIVE OFFICER
PREVIOUS POLICY/PROCEDURE No.	NA
RELEVANT DELEGATIONS	

#### **OBJECTIVES:**

This Management Procedure provides the training and eligibility criteria for a person to be appointed and continue as a Volunteer Bushfire Brigade Member within the Shire of Chapman Valley with the following objectives:

- 1 To ensure a person has the relevant training and qualifications necessary to hold the position of a Volunteer Bushfire Brigade Member; and
- 2. To ensure these skills qualifications are maintained by the appointed Volunteer Bushfire Brigade Member.

#### **MANAGEMENT PROCEDURE STATEMENT/S:**

- 1. To be eligible for appointment as a Volunteer Bushfire Brigade Member, a person must have successfully completed the Bushfire Brigade Membership process as detailed in EMP-001.
- 2. A person will only be eligible to maintain their appointment as a Volunteer Bushfire Brigade Member if they complete the initial training required of the position within six (6) months of appointment.
- 3. For a person to continue as a Volunteer Bushfire Brigade Member, they must complete the required training course and refresher courses at intervals determined by the Shire Chief Executive Officer.
- 4. A person is not able to attend a firefighting ground under the control/management of a Shire of Chapman Valley Brigade or Department of Fire & Emergency Service (DFES) until the required training and refresher courses, as determined by the Shire Chief Executive Officer, have been successfully completed.
- 5. The Shire Chief Executive Officer will be guided by the Department of Fire & Emergency Service's best-practice training requirements for a Volunteer Bushfire Brigade Member relevant to local governments of the size and nature of the Shire of Chaman Valley.
- 6. Volunteer Bushfire Brigade Member prior learning and qualifications will to be taken into consideration for recognition by the Chief Executive Officer, in consultation with DFES and the Shire Chief Bush Fire Control Officer (CBFCO).
- 7. Volunteer Bushfire Brigade Member may to be assessed as 'competent' by an appropriately qualified assessor, in consultation with CEO, DFES and the Shire CBFCO, rather than needing to undertake initial training, yet this will not remove the need for periodical refresher training to be undertake by the Member.
- 8. All Volunteer Bushfire Brigade Member drivers must hold a valid and current class of driving license for the Vehicle Type being driven.

All Volunteer Bushfire Brigade Member drivers must have the approval of the Brigade FCO CBFCO, Deputy CBFCO to drive the vehicle and where possible complete the DFES approved course for the appropriate class of vehicle.

Volunteer Bushfire Brigade Member driver holding "P" Plates may drive appliances as part of driver training; however are not to drive to or at emergency/incidents.

- 9. All Volunteer Bushfire Brigade Member are to be encouraged to complete & maintain the St Johns Senior First Aid Course.
- 10. Auxiliary Bushfire Brigade Members may attend training courses on an as-needs/non-compulsory basis.

#### ADDITIONAL EXPLANATORY NOTES:

#### ADOPTED/REVIEWED/AMENDED (OTHER THAN ANNUAL REVIEW OF ALL PROCEDURES:

Adopted - Council Resolution:	10/01-10	
Reviewed/Amended – Council Resolution:	05/15-23; 06/15-18;	03/17-32; 09/16-5







# **Course Catalogue**

Bushfire Centre of Excellence Training Products

Version V.1.0



## **Document Control**

## **Document History**

Content Manager No.:		
Version Number	Amendments	Date Published
V.1.0	Initial development	Sept 2021

© Bushfire Centre of Excellence, Department of Fire and Emergency Services 2021

#### Enquiries should be addressed to:

Bushfire Centre of Excellence Department of Fire and Emergency Services PO Box P1174 Perth WA 6844

**Web:** dfes.wa.gov.au/BushfireCoE **Email:** BushfireCoE@dfes.wa.gov.au

## **Acknowledgement**

Department of Fire and Emergency Services (DFES) acknowledges the Traditional Owners of Country throughout Australia, and their connections to land, sea and community. We pay our respects to Elders past and present.



# **Contents**

Document Control	3
Introduction	5
DFES0420 Advanced bush firefighting	6
DFES1011 Assist with planned burning	8
DFES1055 Bushfire fundamentals	9
DFES0995 Bushfire safety awareness	10
DFES0406 Crew leader	12
DFES0408 Fire control officer	13
DFES1052 Fire weather 1	15
DFES1023 Firefighting skills	17
DFES0004 Machine supervision for bushfire	20
DFES0009 Plantation firefighting	22
DFES1056 Rural fire awareness	23



## Introduction

The Bushfire Centre of Excellence (BCoE) training team is focused on the development and delivery of bushfire and planned burning training within the bushfire sector. Training is developed and delivered collaboratively with a range of relevant stakeholders.

Courses are delivered from the BCoE facility and in the regions where support is provided by the BCoE team. Unless specifically stated, courses are open to DFES volunteers and staff, local government volunteers and staff, staff from Department of Biodiversity, Conservation and Attractions (DBCA) and other stakeholders in the sector.

This document has been developed to provide an overview of all published BCoE training products.



# **DFES0420 Advanced bush firefighting**

#### **Description**

This course provides volunteer firefighters with advanced knowledge of the effect of fuel types, topography and weather on fire behaviour, and the considerations when using appropriate strategies to combat bushfires

#### **Target Audience**

Experienced firefighters with an interest in enhancing their bush firefighting skills and knowledge and potentially taking on more responsibility on the fireground.

It is recommended that personnel have a minimum of **3 years** of active operational experience.

Participants must also be on one of the following Training Programs:

- BFS Advanced Firefighter Role Based
- VFRS Active Firefighter Role Based
- VFES Active Firefighter Role Based

#### **Entry Requirements**

To access this course, personnel must hold:

- DFES0995 Bushfire safety awareness
- DFES1023 Firefighting skills

## **Key Subject Area**

- Reporting procedures and resource preparation when responding to bushfire
- Impact of different fuel types on fire behaviour
- Major weather conditions and the effect on fire behaviour



## **Key Subject Area (continued)**

- Different suppression techniques for different fuel types
- General principles of backburning for different fuel types
- Mop-up techniques and patrols
- Precautions to be taken when fighting bushfires

#### **Duration**





# **DFES1011 Assist with planned burning**

#### **Description**

This course covers the skills and knowledge required for volunteers to assist in planned burning activities in a safe manner.

Participation at a planned burn offers newer firefighters the opportunity to gain valuable knowledge and experience on fire characteristics and behaviour in an environment with greater controls in place.

## **Target Audience**

Relevant personnel from the Bush Fire Service, Volunteer Fire and Rescue Service and Volunteer Fire and Emergency Service who are involved in planned burning.

It is recommended that personnel have a minimum of **1 year** of active operational experience.

## **Entry Requirements**

To access this course, personnel must hold:

- DFES0995 Bushfire Safety Awareness and;
- DFES1023 Bush Firefighting Skills OR
- PUAFIR204 Respond to Wildfire or equivalent

## **Key Subject Area**

- Introduction to planned burning
- Preparation for planned burning
- Conducting the planned burn

#### **Duration**



## **DFES1055 Bushfire fundamentals**

#### **Description**

This course covers the knowledge required for personnel to provide incident support at bushfires.

It is not intended to replace DFES0995 Bushfire safety awareness that volunteer firefighters and SES members complete as a part of their training program.

#### **Target Audience**

- DFES corporate personnel
- Non-operational personnel on a DFES Pre-formed Team (PFT) roster and other rosters
- Utilities such as Western Power, Telstra, Synergy
- Lifelines such as Department of Families, St John
- Other agencies such as Department of Defence, WA Police Force, Indigenous Rangers, contractors

#### **Entry Requirements**

There are no prerequisites for this course.

## **Key Subject Area**

- Describe Australasian Inter-Service Incident Management System (AIIMS) and the role of WA fire agencies in bushfire response
- · Bushfire characteristics and behaviour
- Bushfire safety and survival procedures

#### **Duration**



## **DFES0995** Bushfire safety awareness

#### **Description**

This course covers the skills and knowledge required for volunteers to identify characteristics and behaviour of fire, methods/strategies to operate safely (and survive) on the fire ground and considerations when selecting fire suppression strategies.

Bushfire safety awareness is made up of three modules and has been designed to be completed in the following order:

- DFES1020 Bushfire characteristics and behaviour
- DFES1019 Bushfire safety and survival
- DFES1021 Suppress bushfire\* (including RUI)

## **Target Audience**

Relevant personnel who are involved in bushfire operations, either as a firefighter or support capacity from the Bush Fire Service, Volunteer Fire and Rescue Service, Volunteer Fire and Emergency Service and State Emergency Service.

Participants must be on one of the following Training Programs:

- BFS Bush Firefighter
- VFRS Probationary Firefighter
- VFES Foundation Firefighter
- SES Role Based Training

## **Entry Requirements**

There are no prerequisites for this course.

<sup>\*</sup>SES do not need to complete DFES1021 Suppress bushfire.



## **Key Subject Area**

- Safety and survival procedures for self and others
- Factors that influence bushfire behaviour
- Fire characteristics
- Strategies to suppress bushfire
- Relevant documentation

#### **Duration**

2 days (face-to-face)\*

\*For SES members, the training can be completed in 1 day.





## **DFES0406 Crew leader**

#### **Description**

The purpose of this course is to provide volunteer firefighters with the knowledge and skills to work autonomously in leading their crew and/or controlling an emergency incident (safely, effectively and efficiently) using the principles of the Australasian Inter-Service Incident Management System (AIIMS).

#### **Target Audience**

It is recommended that personnel have a minimum of **3 years** of active operational experience.

Participants must also be on one of the following Training Programs:

- BFS Advanced Firefighter Role Based
- VFRS Active Firefighter Role Based
- VFES Active Firefighter Role Based

#### **Entry Requirements**

To access this course, personnel must hold:

- DFES0995 Bushfire safety awareness
- DFES1023 Firefighting skills
- DFES0420 Advanced bush firefighting

## **Key Subject Area**

- Procedures to prepare for crew tasks
- Techniques to lead a crew to perform tasks
- Duties to conclude tasks

#### **Duration**



## **DFES0408 Fire control officer**

#### **Description**

This course provides knowledge and understanding of Local Government legislative authority and powers pursuant to the *Bush Fires Act 1954* and associated *Bush Fires Regulations 1954*.

## **Target Audience**

Personnel appointed or likely to be appointed to the role of FCO. It is optional for personnel including Bushfire Risk Management Officers, Bushfire Risk Planning Coordinators and Community Emergency Services Managers.

It is recommended that personnel have a minimum of **5 years** of active operational experience.

Volunteers may access this course as part of one of the following Training Programs:

- BFS Leadership
- VFES Training Program Specialist Courses
- VFRS Training Program Specialist Courses

#### **Entry Requirements**

Volunteers must hold AIIMS0012 Incident Controller Level 1.

There are no course pre-requisites for local government staff.

## **Key Subject Area**

- WA Fire Services
- Legislation, powers and authority
- The role of the Fire Control Officer (FCO)
- Permits



## **Key Subject Area (continued)**

- Principles of AIIMS
- Bushfire incident arrangements
- Occupational Health and Safety
- Local issues

#### **Duration**





## DFES1052 Fire weather 1

## **Description**

This course covers knowledge and skills required to assess and interpret weather information in relation to its impact on fire behaviour. It includes collecting, interpreting, analysing and recording weather information.

#### **Target Audience**

It is recommended that personnel have a minimum of **5 years** of active operational experience and undertake one of the following roles:

- Sector and Divisional Commander, Operations Officer, Incident Controller, Planning Officer or Intelligence Officer or those preparing to undertake these roles.
- Duty Officer, Regional Duty Coordinator, Fire Control Officer or Fire Weather Officer.
- Fire behaviour analysts/modelling and prediction officers.

It is also optional for Crew Leaders, Lieutenants and Senior Firefighters.

#### **Entry Requirements**

To access this course, personnel must hold one of the following:

- DFES0420 Advanced bush firefighting OR
- DBCA Firefighting crew leader OR
- PUAFIR303 Suppress wildfire or equivalent



## **Key Subject Area**

- Describe methods to collect weather information
- Interpret weather information
- Interpret weather information for fire context
- Record and report weather information and potential fire impacts

#### **Duration**





## **DFES1023 Firefighting skills**

#### **Description**

This course covers the skills and knowledge required for volunteers to use equipment safely on the fire ground.

The recommended minimum standard for all personnel undertaking bushfire suppression or planned burning activities is the completion of both DFES0995 Bushfire safety awareness and DFES1023 Firefighting skills.

This course is made up of five different modules:

- DFES1022 Introduction to map reading
- DFES1026 Introduction to communications
- DFES0996 Tools and equipment
- DFES1010 Ropes and ladders (optional\*)
- DFES0999 Crew protection

**Introduction to map reading** provides the skills to interpret and use maps.

**Introduction to communications** covers the skills and knowledge for volunteers to use basic communication systems, equipment and techniques used by fire agencies in Western Australia.

**Tools and equipment** covers the skills and knowledge for volunteers to use tools and equipment required to fight fires.

**Ropes and ladders** covers the skills and knowledge for volunteers to use ropes and ladders when required.

\*Ropes and ladders is optional and may not be delivered as part of this course.

**Crew protection** covers the skills and knowledge required to apply safety procedures and be responsible for personal safety and the safety of others at an incident.



## **Target Audience**

Relevant personnel who are involved in bushfire operations from the Bush Fire Service, Volunteer Fire and Rescue Service and Volunteer Fire and Emergency Service.

Participants must be on one of the following training programs:

- BFS Bush Firefighter
- VFRS Probationary Firefighter
- VFES Foundation Firefighter

## **Entry Requirements**

There are no prerequisites for this course.

## **Key Subject Area**

#### **Introduction to Map Reading:**

- Describe the use and features of a map
- Explain a range of maps
- Determine current location on a map
- Plan a route to the incident location

#### **Introduction to Communications:**

- · Communication systems
- Communication equipment
- · Operating procedures
- Call signs and pro words
- Radio voice procedures

#### **Tools and Equipment:**

- Hydrants, hoses, extinguishers
- · Use hand tools and equipment
- Range of firefighting tools and equipment
- Purpose and use of firefighting tools and equipment
- · Hand signals used by firefighters



## **Key Subject Area (continued)**

#### Ropes and Ladders (optional):

- Knots
- Extension ladders

#### **Crew Protection:**

- Wear or operate the relevant safety equipment to ensure crew protection
- Identify safety issues when wearing or operating the relevant safety equipment

#### **Duration**





# **DFES0004 Machine supervision for bushfire**

#### **Description**

This course provides the knowledge required to supervise the use of machines used in bush fire suppression, employing them to best advantage whilst also maintaining safety.

#### **Target Audience**

Personnel such as Crew Leaders, Task Force Leaders and Sector Commanders

It is recommended that personnel have a minimum of **3 years** of active operational experience.

Participants must be on one of the following Training Programs:

- VFRS Active Firefighter Role Based or Specialist Course
- VFES Active Firefighter Role Based or Specialist Course
- BFS Specialist Course

## **Entry Requirements**

To access this course, personnel must hold one of the following:

- DFES1000 Crew Leader OR
- DBCA Crew Leader OR
- PUAFIR303 Suppress wildfire or equivalent

## **Key Subject Area**

- Machines in fire control operations
- Role of machine supervisors
- Machines used in fireline construction



## **Key Subject Area (continued)**

- Techniques for bushfire attack
- Location and construction of fire control lines
- Mop-up and rehabilitation
- Pre-planning and use of machines
- Briefings and monitoring performance

#### **Duration**





# **DFES0009 Plantation firefighting**

#### **Description**

This course is designed to enhance the knowledge and skills related to operating in plantation fuel types. It will provide an understanding of how fire behaviour varies with plantation age and which firefighting techniques are appropriate at each age of the plantation life cycle.

#### **Target Audience**

It is recommended that personnel have a minimum of **3 years** of active operational experience.

Participants may access this course as part of the:

- BFS Training Program Specialist/Optional Courses
- VFES Training Program Specialist Courses
- VFRS Training Program Specialist Courses

#### **Entry Requirements**

To access this course, personnel must hold:

- · DFES0995 Bushfire safety awareness, and
- DFES1023 Firefighting skills

## **Key Subject Area**

- Plantation fuel characteristics and life cycles
- Weather factors in plantations of different ages
- Plantation management practices
- Methods of fire suppression in plantation fires
- Hose lay and relay pumping in plantations
- Hand tools in plantations

#### **Duration**



## **DFES1056 Rural fire awareness**

## **Description**

This course covers the knowledge required for personnel to provide incident support at bushfires including bushfire response strategies.

It is not intended to replace DFES0995 Bushfire safety awareness that volunteer firefighters and SES members complete as a part of their training program.

## **Target Audience**

- Farmers/Pastoralists
- Rural Landowners/Managers

#### **Entry Requirements**

There are no prerequisites for this course.

## **Key Subject Area**

- Describe AIIMS and the role of WA fire agencies in bushfire response
- Bushfire characteristics and behaviour
- Bushfire safety and survival procedures
- Strategies to support bushfire response

#### **Duration**